

BUDGET PROPOSALS 2024/27

CONTENTS

- 1 Section 151 Officer's Section 25 Report (Pages 3 10)
- 2 Medium Term Financial Strategy (*Pages 11 26*)
- 2a Council Tax Options 2024/25 (*Pages 27 34*)
- 2b Reserves Strategy 2024-2027 (Pages 35 42)
- 2c 2024/25 Treasury Management Strategy (Pages 43 72)
- 2d 2024/25 Fees and Charges (Pages 73 120)
- 3 Budget Recommendations (Pages 121 124)
- 4 Efficiency Proposals 2024 2025 and Service Reviews 2025 2027 (*Pages 125 - 126*)
- 4a Children's Services (Pages 127 128)
- 4b Growth and Sustainability (*Pages 129 132*)
- 4c Place Health and Adult Social Care (*Pages 133 134*)
- 4d Public Health and Communities (*Pages 135 136*)
- 4e Core (Pages 137 138)
- 5 Directorate Spending Plans 2024 2025
- 5a 2024-25 Spending Plans (Pages 139 140)
- 5b 2025-26 Spending Plans (*Pages 141 142*)
- 5c 2026-27 Spending Plans (*Pages 143 144*)
- 5d 2024-25 Schools Settlement and Delegated Budgets (*Pages 145 148*)
- 6 2024 2028 Capital Programme (*Pages 149 164*)
- 7 Redundancy Compensation and Procedures (Pages 165 168)
- 8 Communications (*Pages 169 170*)

This page is intentionally left blank

BARNSLEY METROPOLITAN BOROUGH COUNCIL

LOCAL GOVERNMENT ACT 2003 - THE S151 OFFICER'S SECTION 25 REPORT ON THE 24/25 BUDGET PROPOSALS

1. <u>Purpose of the Report</u>

1.1 To provide, in accordance with the requirements of Section 25 of the Local Government Act 2003, advice from the Authority's Chief Finance Officer (CFO) on aspects of the 24/25 budget proposals.

2. Background

- 2.1 Part 2 of the Local Government Act 2003 contains a series of duties and powers that give statutory support to aspects of good fiscal management within local government.
- 2.2 Section 25 requires the CFO to report to an Authority, when it is making its decision on determining the council tax, advice on the following issues:
 - The robustness of the estimates included in the budget; and
 - The adequacy of the reserves the budget will provide.
- 2.3 The CIPFA Prudential Code also requires consideration to be given to the affordability and prudence of future capital investment given its impact on the revenue budget.
- 2.4 CIPFA's Financial Management Code also highlights the importance of the budget setting framework which operates within local authorities and the legal requirements under which this sits.

3. Advice of the Chief Finance Officer

3.1 This report is based on the Budget Recommendations at **Section 3** and the financial strategy and suite of financial information set out in **Sections 2 – 6**.

Robustness of the Estimates

- 3.2 As Members are aware, the setting of the 24/25 revenue and capital budgets are part of the Council's Medium-Term Financial Strategy that forms the framework for the budget for the period 24-27.
- 3.3 The Council's financial strategy has sought to clearly identify the risks associated with the budget so that properly informed and prioritised decisions are made.
- 3.4 Whilst in general terms I feel that this has been achieved in relation to the 24/25 budget, it should be noted that several of the key risks and challenges faced by

the Council are fluid and although not quantifiable at this stage are likely to have a material impact on the budget, particularly in the latter part of the MTFS planning period.

3.5 These include but are not limited to:

[a] The demand and cost of Looked After Children / Children's Services has increased exponentially in the past two fiscal years.

Given the significance to the Council's overall financial sustainability, I advise the Cabinet & SMT to ensure sufficient oversight of the children's placement and sufficiency plans.

[b] The plans for creating a sustainable Children's Social Care workforce.

Given the significant level of investment made to date and continuing pressures linked to national issues in Children's Social Care, I advise that Cabinet & SMT ensure sufficient oversight of the Children's Services workforce plan.

[c] **Demand and cost for Adult Social Care**.

The impact of the National Living Wage for 24/25 together with continuing inflationary & energy pressures on Adult Social Care provider costs will place significant upward pressure on fee levels for next year and beyond. It is currently assumed that these will be funded from a combination of a 2% increase in the Adult Social Care council tax precept, together with the adult social care grants confirmed as part of the settlement. That assumption will be revisited as part of the ongoing dialogue with care providers around fee levels for 24/25.

Given its material nature, Cabinet and SMT should ensure sufficient oversight of the Adult Social Care budget and in particular its linkages / interdependencies with the South Yorkshire Integrated Care Board (Health and Care Plan).

[d] **Delivering transformation / savings plans.**

Considerable progress has been made in relation to the Phase 1 Service Reviews, MICROSOFT Digitisation and Asset Management transformation workstreams. However, in my view the planned Phase 2 Service Reviews are in areas where efficiencies are more difficult to realise [statutory and demand led services].

Cabinet & SMT should therefore ensure that those reviews are appropriately resourced, and that sufficient oversight & challenge is given to ensure timely delivery in line with the brief.

[e] Inflation, Supply Chain Issues.

Although slowly abating the well-publicised inflation and supply chain issues relating to energy, fuel, food, and construction costs will continue to put pressure on the cost of Council services during 24/25. Moreover, the impact of rising prices

on household disposable incomes and on business cashflow / profitability will increase the volatility, unpredictability, and uncertainty on the levels of both council tax and business rate collection.

[f] Future funding uncertainty.

For the sixth year running DLUHC disappointingly announced a one year only funding settlement for 24/25, making longer term strategic planning challenging indeed.

The settlement did provide the promised increase in core spending power [although as usual that assumed councils would increase council tax by the maximum 5%] but that was in line with the previously announced policy intent [December 2022] and not reflective of the aforementioned cost pressures which have significantly exacerbated since that announcement was made.

In addition, the longer-term outlook for Local Government funding is clearly challenging, and if the implied real term funding cuts to non-protected Departmental Expenditure Limits [DEL] for the period 2025-29 are realised, that will result in serious challenges for the sector, the Council included.

Robustness of specific assumptions underpinning the 24/25 budget

3.6 In terms of the specific estimates and assumptions which are included in the proposed 24/25 budget, I would also offer the following comments:

(i) **Council Tax Income Assumptions**

The estimates for Council Tax Income are based on a collection rate of 95%, the same level as in previous years. In addition, I have made assumptions around growth in the tax base to be achieved through a combination of new properties coming into rating and a reduction in the number of households claiming local council tax support which has increased significantly since the COVID pandemic.

At this stage I have no reason to believe that these are not robust assumptions, although given the fluidity of the current macro- economic / cost of living situation, the position will need to be closely monitored during the year.

(ii) **Business Rates Income Assumptions**

Under the current Business Rate Retention scheme, Barnsley retains 49% of the total income collected. Government have confirmed that there will be no major changes to the Business Rate System next year and that the

planned move to reset the business rate baseline will not take place until further notice.

The settlement confirmed a 6.7% increase in bills for larger businesses [those with RV's > ± 51 K]. This applies to a small number of businesses in Barnsley [around 539 / or 6% of all businesses].

For small businesses [those with $RV < \pm 51K$] the multiplier was frozen, which means there will be no change to the bills for the vast majority of businesses in the Borough [8,490 / 94%].

In addition, the Chancellor extended the 75% business rate discount for retail, leisure & hospitality businesses [up to a maximum discount of £110k per business].

These changes impact the amount of business rate income available to fund council services; and those adjustments have been factored into the budget forecast, including the assumption that equivalent compensation will be received where any reductions in income are as a consequence of Government policy.

Finally, business rate collection may also be adversely impacted by the ongoing macro-economic / cost of living situation. Again, this position will need to be closely monitored.

(iii) **Pay and other Inflation Assumptions**

The pay award for the current fiscal year [23/24] was resolved in November 2023 and equated to an average 7% uplift in the Council's pay bill, considerably in excess of the provision made in the 23/24 budget [3%], resulting in additional unbudgeted costs of £5m in this and future years.

Pay is forecast to increase by 5% in 24/25 and then at 3% per annum for the remainder of the planning period to 26/27; this will be kept under review in view of the balancing required to reflect the ongoing 'cost of living crisis' set against the anticipated real term reduction in local government funding over the medium term.

As set out above a provision has also been made in relation to the impact of the increase in the National Living Wage on the Council's external contracts, this having a particularly significant budgetary impact in adult social care.

Finally, provision has also been made where contractual payments are linked to the Consumer Price Index or other inflationary measures; the full impact of which will be monitored during the next fiscal year.

(iv) Interest Rate Assumptions

Our treasury advisors and other commentators are predicting interest rates to stabilise before falling in the latter part of 2024 and over the remainder of the planning period, though the timing and pace remains subject to debate.

In view of this, my advice is to carefully time the additional borrowing that will be required over the period to meet the identified Capital Financing Requirement and additionally limit the Council's exposure to interest rate risk by restricting the amount of the debt portfolio that may be subject to variable interest rates at any one time. This is reflected in the proposed Treasury Management Strategy which is set out in detail at **Paper 2c**. The position will continue to be closely monitored by the Treasury Management Panel with regular updates provided to Cabinet as part of the quarterly performance monitoring cycle.

(v) Service/ Demand Pressures

There have been significant increases in the demand for all council services during 23/24, those been particularly acute in children's social care. These pressures are expected to continue into 24/25 and beyond and provision for this has been made within the budget and MTFS [including the full baselining of all social care grants to meet such costs on a recurrent basis].

However, given the inherent risks with these assumptions and the continued systemic failure in the social care market at a national level, it remains unclear whether this provision will be adequate to cover these demographic and other associated cost pressures.

Therefore, as set out above my advice is that the Cabinet & SMT should enhance oversight of all material demand led services [social care, home to school transport et al] and be assured that relevant risks are being managed appropriately.

Adequacy of Reserves

- 3.7 **Section 2b** of the 24/25 budget proposals sets out the Council's proposed reserves strategy.
- 3.8 The Council has used £34M of its own reserves to prop up the budget in the past two fiscal years [22/23 & 23/24]. This is unprecedented, and in my view, also unsustainable.
- 3.9 Therefore, the revised strategy seeks to re-emphasise that reserves shouldn't be used to balance the budget, unless in exceptional circumstances and only ever as

a temporary bridging strategy pending the realignment of recurrent income and expenditure.

- 3.10 Secondly, given the uncertain financial outlook I have proposed a re-prioritisation of £23M of existing reserves to provide additional resilience to the MTFS over the planning period.
- 3.11 I consider this, together with the £20M Minimum Working Balance (MWB) held as a contingency for unforeseen events, appropriate to the current risk environment faced by the Council.
- 3.12 I have also undertaken an assessment of all earmarked reserves & provisions to ensure their continued validity and to make additional provision to cover known commitments where that has been necessary. I consider the current levels to be adequate subject to my comments at paragraphs 3.23 & 3.24.
- 3.13 It should also be noted that not all resources have yet been received and need to be 'banked' before being committed to future investments. I will ensure that this position is reviewed and reported through future monitoring reports. In addition, I also consider it appropriate and necessary to continually monitor reserve levels in the light of the changing circumstances facing the Council and as such, a further detailed review will be conducted as an integral part of the 23/24 accounts closure process and throughout 24/25.
- 3.14 Separately, the Council continues to progress significant external funding opportunities, working particularly closely with the South Yorkshire Mayoral Combined Authority. Specifically, officers are working with SYMCA colleagues to explore the possibility of bringing forward the Council's share of Renewal Fund income streams expected to be received over the next 26 years into a single upfront investment pot capable of delivering major capital investment at scale over the next 3 to 5 years. The Capital Investment Strategy and Capital Investment Programme (**Section 6**) provide further details on this.

Prudence and Affordability

- 3.15 The current Prudential Borrowing regime places a duty on the CFO to ensure that the budgetary impact of decisions to incur additional borrowing are affordable both in the immediate future and over the longer term.
- 3.16 Consideration of the revenue impact of all new capital schemes is therefore undertaken alongside other operational service issues to ensure that resources are allocated in accordance with the Council's priorities and within the overall resources available.
- 3.17 As Members will be aware the Council holds relatively elevated levels of debt as compared to its statistical neighbours. This is a result of previous policy decisions, including the building of a new secondary school estate and more recently the Glassworks town centre development.

- 3.18 Given this and the challenging financial environment, my advice to the Council is to focus on progressing its capital investment priorities via available external grant funding opportunities, and only revert to additional borrowing by exception.
- 3.19 In addition, given the increased focus on local authority borrowing levels, any future borrowing should also be considered carefully in line with the Codes principles of prudence, affordability, and sustainability, all relevant statutory indicators and a thorough risk assessment of all financial and non-financial factors to ensure that there are no broader unintended consequences for the Council's ongoing financial sustainability.

Value for Money

- 3.20 In June 2021 the National Audit Office launched a new Code of Audit Practice, part of which required the External Auditor to undertake a significantly more in-depth review of the Council's arrangements for securing Value for Money [VFM].
- 3.21 In January 2024 the External Auditor's Annual Report did not identify any significant issues in relation to the Council's arrangements for securing value for money during the 22/23 fiscal year. The External Auditor's assessment and final report in relation to the Council's 23/24 arrangements will be undertaken during 2024/25, and although I do not anticipate any major concerns to be raised, I will ensure that any issues or areas for improvement are addressed appropriately.
- 3.22 In addition, given the financial context a new VFM strategy will be launched in 2024 to help manage costs better, deliver improved VFM and maximise the commercial value from the Council's services & assets.

Conclusion: Budget & Medium-Term Financial Strategy (MTFS)

- 3.23 In my view, contingent upon the additional matters outlined at paragraphs 3.5 / 3.6, a balanced budget for 24/25 can be delivered through the agreement of the proposals contained at **Section 4** within these budget papers.
- 3.24 However, as a consequence of the significant risks set out at paragraph 3.5, I expect the future financial landscape to get significantly more challenging and hence my advice to Cabinet / Members is to exercise financial prudence, vigilance, and diligence over the planning period and specifically:
 - Ensure that the CX & Executive Directors deliver, in full, the efficiency savings contained within the budget recommendations set out at **Section 4**.
 - Ensure that Executive Directors contain all expenditure within the resource envelopes recommended in this budget [unless otherwise agreed by Cabinet].

- Agree the principle that no new additional investment will be approved unless otherwise funded from external sources or simultaneously paid for by deprioritising spending plans elsewhere.
- 3.25 Moreover, although I consider the suggested planning framework to be sensible and sound, given the nature and fluidity of the risks identified across the MTFS planning period, I further advise that Cabinet / Members:
 - Request that the CX & the SMT produce an alternate savings plan under various scenarios for Cabinet consideration later 2024.
- 3.26 In summarising my advice, I would stress that the robustness of the estimates and adequacy of the reserves which the budget will provide are satisfactory. However, this is contingent upon the requirements outlined at paragraphs 3.5 3.6 and reiterated at paragraph 3.23 3.25 above being delivered.

N Copley BA (HONS), CPFA

Director Finance and S151 Officer

January 2024

SECTION 2

UPDATED MTFS 2024/25 - 2026/27

1. <u>PURPOSE</u>

- 1.1 This paper provides a summary update to the current Medium-Term Financial Strategy (MTFS) agreed at Full Council on 23rd February 2023 and extends it for a further year to 26/27 to maintain the Council's rolling 3-year planning framework.
- 1.2 The paper highlights the pressures currently being experienced by the Council and the ongoing impact of this on future years, together with highlighting other assumptions relevant to those years. An update is also provided on the Council's reserves position.
- 1.3 Finally, an update is provided of the progress made on the Phase 1 Transformational Service Reviews, MICROSOFT program and Asset Management Strategy.

2. EXECUTIVE SUMMARY

- 2.1 Despite the challenging financial situation the Council finds itself in, the proposals contained within this updated strategy provides for a balanced budget to be achieved in 24/25.
- 2.2 To deliver this and begin to prepare for even more difficult times in the period beyond 24/25 the Council is recommended to:
 - 1. Note the cost pressures and funding assumptions contained within the updated Medium Term Financial Strategy (section 4 refers);
 - 2. Approve the efficiency savings related to the Service Reviews and Asset Management Strategy ensuring that Executive Directors deliver those in full (section 6 refers);
 - 3. Agree and ensure that Executive Directors be tasked with containing expenditure within the resource envelopes recommended in this budget unless otherwise agreed by Cabinet (section 5 refers);
 - 4. Approve the proposal to replenish the Council's reserve balances to provide additional financial resilience over the period of the MTFS (section 8 in this paper and Paper 2b in this budget pack refers);
 - 5. Approve a 4.99% increase in Council Tax (Paper 2a in this budget pack refers);
 - 6. Request that the Chief executive, Director of Finance and the Senior Management Team bring forward alternative savings plans (over and above the existing transformation program) based on various planning assumptions for Member consideration during 24/25 (section 5 refers);

3. INTRODUCTION

3.1 The Council set a balanced budget for the current financial year (23/24) on the 23rd February 2023, including an updated MTFS:

	23/24	24/25	25/26	TOTAL
	£M	£M	£M	£M
Deficit	+7.336	+6.258	+7.648	+21.242
Agreed efficiencies	-7.336	TBD	TBD	-7.336
Net Deficit	-	+6.258	+7.648	+13.906

3.2 However, it was also highlighted at the time that a number of the baseline assumptions upon which the budget was based (see below) remained volatile and a provision of £7.4M (equivalent to the full allocation of the General Social Care Grant) was set aside in lieu of this.

24 – 27 Original Assumptions

- Core funding uplifted for estimated inflation;
- Provision for pay awards at 3% p.a. over the planning period ;
- Provision for contract inflation of 4% p.a. over the planning period;
- Provision for key service pressures, mainly within Children's SC;
- Provision for increases in the NLW and inflation in ASC;
- Council Tax @ 2% p.a. over the planning period;
- Future year deficits to be addressed via a programme of transformational activity capable of delivering a minimum £15M by 25/26.
- 3.3 However, the Council has experienced significant pressures during 23/24, resulting in additional costs of £28M over and above the original £6M forecast for 24/25 per the original assumptions above (£34M in total). Further details of these pressures are described in Section 4 below.

4 WHAT'S CHANGED SINCE FEBRUARY 23

Updated Position for 24/25 and 25/26

4.1 The original forecast gaps for 24/25 and 25/26 were £6.3M and £7.6M respectively (13.9M in total). However, this has clearly been adversely impacted by the full year effect of the additional pressures experienced during 23/24. In addition, a full detailed review of the 24/25 and 25/26 demographic and cost projections has been undertaken which further exacerbates this position. The table below highlight the key changes:

		Original £M	Additional £M	Revised £M
4.2	<u>Employee Pay</u> The original MTFS assumed pay increases of 3% over the planning period. However, given employee pay has increased by an average of 7% in each of the last 2 years it is now considered prudent to assume a 5% pay award for 24/25 (on top of the full year effect costs of the 23/24 pay award).	3.411	5.500	8.911
4.3	<u>Looked After Children Placement Costs / Other</u> The numbers and cost of Looked After Children in residential / foster care is significantly higher than previously forecast (360 LAC in 22/23 v 422 in 23/24).	0.200	9.310	9.510
4.4	<u>Children's Development Plan Phase 2</u> During 23/24 Members agreed further investment to deliver planned service improvements.	-	5.400	5.400
4.5	<u>Adult Social Care</u> The National Living wage is set to increase from £10.42 to £11.44 from 1 st April 24 (a 9.8% increase – see paragraph 4.15 below). This, together with further fee increases from social care providers, creates a cost pressure within Adult Social Care.	1.832	4.803	6.635
4.6	<u>Home to School Transport</u> There has been a significant increase in contractor (transport) fees and client numbers in excess of the original plan.	0.200	1.150	1.350
4.7	<u>Waste</u> Additional costs associated with the disposal of Persistent Organic Pollutants (POPs) following changes in legislation.	0.200	0.400	0.600
4.8	<u>Legal Services</u> Additional investment in Legal Services predominately required to address rising caseloads in Children's Social Care.	-	0.600	0.600
4.9	<u>Commercial Income</u> Additional resources required to re-baseline commercial rental income reflecting the current commercial property market.	-	0.800	0.800
4.10	<u>Inflation & Interest</u> Provision for inflation and interest costs on borrowing	1.985	-	1.985

4.11	<u>Other</u> Minor investment in other key council priorities	-	1.130	1.130
4.12	Less Reduction in Capital Financing / Investment Income	(1.221)	(1.079)	(2.300)
	TOTAL ONGOING COST PRESSURES	<u>£6.607m</u>	<u>£28.014m</u>	<u>£34.621m</u>

2023 Government Autumn Statement / Provisional Local Government Settlement

- 4.13 The Chancellor of the Exchequer set out the Autumn Statement on the 23rd November 2023. Key announcements affecting local government included:
 - The National Living Wage is to increase by 9.8% to £11.44 per hour from 1st April 2024;
 - Business rate bills for large businesses (over £51,000 rateable value) are set to rise by CPI [@6.7%], with bills being frozen for small /medium sized businesses (<£51,000 rateable values);
 - An extension to the current 75% business rate discount for retail, leisure and hospitality businesses;
 - Local Housing Allowance increased;
 - Welfare benefits increased by CPI (6.7%);
 - Councils are able to recover the full cost of major planning decisions.
- 4.14 The Chancellor also announced that he expects all Government Departments / public services to deliver 0.5% p.a. efficiency savings over the planning period.
- 4.15 Subsequently on 18th December 2023 the Department for Levelling Up, Housing and Communities (DLUHC) released the Local Government Provisional Finance Settlement. This confirmed that there would be no new funding for the sector, over and above what was previously announced in December 2022:
 - Core funding (RSG and Business rates) uplifted for inflation in line with previous assumptions;
 - An increase in the non-ringfenced social care grant (circ. £30M of grant now being fully baselined as core funding in the Council's forward assumptions);
 - Continuation of the Adult Social Care Market Sustainability and Improvement Fund (including rolled in Workforce grant) to contribute towards funding pressures within the care sector (£5.4M now baselined as core funding);
 - Additional funding to be allocated through the Better Care Fund to support safer hospital discharges, helping people regain or maximise independence as soon as possible and freeing up NHS beds for those who need them (£3.1M now baselined as core funding);

- A £1.8M reduction in the Service Grant (from £2.2M to £0.4M) to help pay for the above. Although this wasn't anticipated , the Council's MTFS always assumed this funding to be one-off in any event;
- Final year (one-off) New Homes Bonus of £0.4M in line with expectations .
- Council tax flexibilities allowing for a maximum 5% increase in 23/24 and 24/25 (3% Core Services and 2% Adult Social Care). A 4.99% increase is now assumed being 2.99% for core services and 2% for Adult Social Care further details are provided at Paper 2a within this budget pack.

REVISED MEDIUM TERM FINANCIAL FORECAST

4.16 The net impact of the above cost and mitigation strategies (pre any efficiencies) is summarised in the table below:

	<u>2024/25</u> £M	<u>2025/26</u> £М
Opening Expenditure Budget	230.422	265.043
Additional Cost Pressures		
Pay Award @ 5% increase in 24/25 and 3% thereafter	8.911	3.411
Demography & Demand – Children's Social Care	9.510	0.600
Investment – Children's Development Plan	5.400	-
Demography & Demand - Adult Social Care	6.635	4.317
Demography & Demand – Home to School Transport	1.350	0.500
Demography & Demand - Waste	0.600	0.200
Demography & Demand – Legal	0.600	-
Commercial Income	0.800	-
Inflation & Capital Financing	1.985	1.985
Other minor investments	1.130	4.000
Less Capital Financing / Investment Income	(2.300)	-
Total Cost Pressures	34.621	15.013
Total Expenditure	265.043	280.056
Income Brought Forward	(230.422)	(255.592)
Less Mitigations:		
Council Tax @ 4.99% + growth	(6.187)	(2.545)
Business Rates Growth + RSG inflation	(6.868)	(1.100)
Increase in General Social Care Grant	(13.375)	-
Better Care Fund (incl. Discharge Monies)	(3.943)	-
ASC Market Sustainability grant	(2.518)	-
Replenish reserves used in 23/24 budget	7.721	-
Total additional Income	(25.170)	(3.645)
Total Expenditure	(255.592)	(259.237)
Revised Deficit (pre-efficiency savings)	<u>9.451</u>	<u>20.819</u>

5. STRATEGY TO ADDRESS ABOVE GAPS

- 5.1 The SMT have formulated a strategy and detailed plan to address both the short and medium-term budget gaps identified within the budget forecast:
 - <u>Action 1</u> Executive Directors to undertake a major transformational review of <u>all services areas</u> including embedding Microsoft Digital technologies. Furthermore, The Executive Director of Growth and Sustainability, in conjunction with Elected Members and SMT to deliver the efficiency savings attached to the recently approved Asset Management Strategy (AMS). Section 6 below provides an update on progress against proposed plans.
 - <u>Action 2</u> Executive Directors to ensure that they deliver services and agreed outcomes within revised budget envelopes for 2024/25. Section 5 in this suite of budget papers provides an update of the revised Directorate budget envelopes.
 - <u>Action 3</u> Cessation of the use of reserves to balance the budget unless in exceptional circumstances and only ever as a temporary bridging strategy. Furthermore, implement a re-prioritistion of existing earmarked reserves to provide additional support to the broader MTFS position.
 - 4. <u>Action 4</u> That the Chief Executive in conjunction with the Director of Finance and Senior Management Team be tasked with formulating an alternative savings plan (over and above the service reviews /AMS) under various scenarios for Member consideration during 24/25.

6. CURRENT STATUS OF SERVICE REVIEWS / ASSET MANAGEMENT STRATEGY

Service Reviews (including digital transformation)

6.1 In February 23, Members agreed to a major program of transformation to address future identified budget gaps. This programme has been divided into two phases; Phase 1 to be delivered by 1st April 2024 with Phase 2 being delivered by 1st April 2025. 20 service areas have put forward proposals to be delivered as part of Phase 1 as summarised in the table below and at Section 4a – within this budget pack.

Directorate		erability for 2	024/25	Overview of key lines of enquiry
Directorate	Total £	Finance	Timeframe	· · · ·
				 Reduction in LAC numbers through planning for permanency initiative, stabilised services and development of EOC/FGC services
				Increase in nos. of children with in-house foster carers
				Reduction in nos. of children placed with IFA carers
				Development of new in-borough children's home
Children in Care / Leaving Care	£1,580,000			 Full capacity & use of Spring Lane children's home – albeit 3 bed unit
				 Reduction in nos. of residential care placements – through reviews, step downs and planned moves
				Improved health funding for high cost placements
				 Improved commissioning / contract management / procurement approaches of high cost placements e.g. block booking of beds
				£405k saving slipped to 25/26
				Cessation of approved agency staff (incl project teams)
Childrens Services Development	£1,070,000			Cessation of Devt Board / project support costs
Plan	£1,070,000			Interim service manager posts (residential, fostering)
				Legal support
TOTAL CHILDREN'S	£2,650,000			
				 Review & modernisation of delivery models to support AMS (£85K)
Property Services	£175,000			Maximise digital and automation opportunities via Microsoft (£90K)
				Strategic alignment of similar services (Markets / Glassworks)
Culture & Visitor Economy	£200,000			 Review of museums opening hours & operating structure Review of archives provision, exploring alternative methods such as digital / virtual offer
				 Fundamental review of operating model & maximisation of capex & external funding structures (£150K)
Economic Development	£165,000			 Review of commercial rents to maximise income opportunities (£15K)
				Fundamental review of op model to support fall out of EU funding & replacement with UKSPF
Employment & Skills	£240,000			Modernisation of service offer through enhanced use of technology.
				Holistic review of adult learning across the Council
				 Fundamental review of Neighbourhood's op model / processes (£110K)
Waste, Recycling &				Review of W&R considering Environment Act compliance,
Neighbourhoods	£500,000			 Digitisation of back-office processes via Microsoft (£120K)
Noighbournoodo				Round re-balancing exercise to increase productivity(£95K)
				Maximisation of income opportunities (£175K)
P a				External reviews commissioned - Fleet & Car Parking
mmercial & Operational	£220,000			Maximisation of commercial offer (waste & pest control) (£105K)
				Review of operating model and digital opportunities (£85K)
l				Introduction of internal driver training programme (£30K)

Directorate Deliverability for 2024/25			024/25	Overview of key lines of enquiry				
Directorate	Total Finance Timeframe		Timeframe					
Bereavement	£170,000			 Growth in commercial businesses (new cremator at pet crem to enable expansion) Increase / review fees & charges & review of Sport Service A further £100K deliverable in 25/26 through expansion of pet crem 				
Highways & Engineering	£330,000			 Fundamental review of operational delivery models Review of Schools Crossing Patrol (£25K) Review of fees & charges & maximisation of income opportunities £275K) 				
TOTAL GROWTH & SUSTAINABILITY	£2,000,000							
Better Lives Programme	£1,261,000			Reablement Service • Extend reach of the Community Referral scheme - borough wide and to include LD/MH referrals. • Transfer / align OT service (i.e. E&A) from SWYPFT • Establishing an intensive integrated support service <u>A&C Front Door</u> • Establishing the Front Door team; • Triaging of contacts / referrals and signposting. • Embedding strength-based assessments / equipment <u>A&C Reviewing Team</u> • Continued review of high-cost care packages • Extend review to cover 6-week hospital discharges plans				
TOTAL PLACE HEALTH & ADULT SOCIAL CARE	£1,261,000							
Safer Barnsley	£84,000			 Fundamental review of operating model Review of approach to temporary accommodation (£221K deliverable over 3 years) Maximisation of income from penalties & licensing fees (£10k) Strategic realignment of local welfare assistance to Finance Enhanced use of technology - CIVICA 				
Stronger Communities	£85,000							
TOTAL PUBLIC HEALTH & COMMUNITIES	£169,000							
Internal Audit	£57,000			• Fundamental review to explore the optimum approach / delivery model that maximises effectiveness for the Council				
Strategic Procurement & Contract Management	£165,000			 External review commissioned. Production of a Procurement Strategy linked to MTFS Fundamental review of delivery model to strengthen culture & leadership Adoption of a business partnering approach to enhance the role of & impact of procurement 				
Service Design & Compliance	£498,000			 External review commissioned. Fundamental review of operating model & adoption of digital / automation (£71K) Strategic re-alignment of Registrars service to Legal & Governance Provision of contracted service through alternative digital solutions (£367K) 				
Legal Services	£115,000			External review commissioned new future operating model established to support B2030				
Council Governance	£54,000			 External review commissioned to review constitution and decision making arrangements Fundamental review of organisational approach to Council Governance Review of commercially traded services – JAGU and School Appeals Enhanced use of automation & technology to drive efficiency 				
Business Support	£215,000			 External review identified initial opportunities for efficiency, further opportunity to be mapped through fundamental review of operating model, adoption of technology & strategic alignment of function. (Subject to separate SMT paper) £653K deliverable over 2 years 				
ບ ວັນ <mark>TAL CORE</mark> ດີ RAND TOTAL	£1,104,000							
RAND TOTAL	£7,184,000							

2025/26 Transformation Service reviews

6.4 The Table below summarises the current Phase 2 reviews, after re-phasing agreed to date, and anticipated financial efficiency savings to be delivered by April 2025:

EFFICIENCY SAVINGS 2025-26 (PHASE 2)	
Directorate	Target £
CHILDREN'S	
Early Start and Family Centres	£308,000
Inclusion Services	£295,000
Education & Partnerships	£123,000
Targeted Youth Support	£250,000
Assessment & Care Management	£609,000
Children Disability & Short Breaks	£124,000
Children in Care	£2,305,000
Children's Development Plan	£1,360,000
TOTAL CHILDREN'S	£5,374,000
GROWTH & SUSTAINABILITY	
Housing & Energy	£50,000
Planning & Building Control	£100,000
Waste, Recycling & Neighbourhoods	£1,000,000
Home to School Transport	£430,000
TOTAL GROWTH & SUSTAINABILITY	£1,580,000
PLACE HEALTH & SOCIAL CARE	
Day Services	£200,000
TOTAL PLACE HEALTH & SOCIAL CARE	£200,000
PUBLIC HEALTH & COMMUNITIES	
Safer Communities	£74,000
Stronger Communities	£264,000
Healthier Commissioning	£85,000
Library Services (SA)	£220,000
TOTAL PUBLIC HEALTH & COMMUNITIES	£643,000
CORE	
Operational Finance	£140,000
Corporate Finance	£150,000
Continual Service Improvement	£100,000
Service Operations	£190,000
Business Support	£430,000
Human Resources	£180,000
Communications & Marketing	£50,000
Business Improvement & Intelligence	£120,000
Elections	£45,000
TOTAL CORE	£1,405,000
OVERALL TOTAL	£9,202,000

Asset Management Review

6.5 Since October 2022 the Asset Strategy has been fully refreshed to review how the Council's land and property assets can be best used to enable the delivery of the priorities identified in the Corporate Plan and 2030 place-based ambitions.

- 6.6 The Council holds different property assets for different purposes, which in broad terms can be defined into the following categories:
 - > Operational Supporting service delivery.
 - > Investment (Commercial) Income generation or capital growth.
 - Surplus Disposal or re-purposing is to be considered.
 - > Strategic Supporting corporate priorities.
- 6.7 The refreshed strategy focuses on these 4 categories and how the associated resources are deployed to achieve relevant outcomes, by focusing on 8 Objectives:

Objective 1	Delivering an efficient and fit for purpose estate, using assets innovatively whilst supporting service delivery
Objective 2	Guarantee all statutory and legal obligations are discharged
Objective 3	Supporting regeneration, housing, and economic growth
Objective 4	Maximise income growth from commercial and non-operational activities
Objective 5	Support leisure and cultural activities, contributing to Barnsley as a destination
Objective 6	Maximising opportunities available with key stakeholders and partners (OPE)
Objective 7	Contribute to the Council's environmental and sustainability agenda
Objective 8	Enable strategic decisions through appropriate governance

- 6.8 To date the refreshed Asset Management Strategy and Plan has identified the potential to deliver £5.9M p.a. of cashable efficiencies over the planning period to support the balancing of the Medium-Term Financial Strategy (MTFS).
- 6.9 Governance arrangements have been established and agreed at SMT, meaning that any property related decision is now discussed at the Property Board prior to seeking approval from SMT and Cabinet.
- 6.10 Six subgroups have been formed to understand service requirements (linked to their transformation activity) and have worked up practical plans to achieve the delivery of the efficiency target and improved service outcomes.

The key areas of activity that will deliver £5.9M FYE savings are:

1. Strategic 5-year Disposal Plan (Land)

This has been refocused providing the Council with a 5-year disposal plan. The historic version has been reviewed to remove assets that have been sold and an appraisal of the remaining assets has taken place. This analysis has prudently identified the potential for £7M worth of capital receipts. Further consultation will be required, and progression will be subject to securing the usual

internal approvals. Consideration / prioritisation will be given to prime sites in order to maximise their capital receipt potential. This will take place as part of a wider coherent plan for individual localities.

2. Improved Commercialisation of the Portfolio

A strategic review of the estate to maximise income and determine commercial viability, including Gateway, the Glass Works, town centre asset base and the wider Industrial Estate.

A full review of the Business Centre model has also commenced covering:

- a) Phase 1 assessment of condition, occupancy levels, running costs,
- b) Phase 2 Future strategy for business centres/managed workspaces, reflecting supply and demand across the Borough (and wider).

3. Sustainability and Energy Management

Target reductions for gas and electricity consumption have been set for the next 5 years with detailed action plans developed to assist with achieving these. Investment will be required but this will be linked to individual business cases and investment will only be made in retained assets. A full review of the capacity and capability of the energy team is also required to ensure this can be successfully delivered.

4. Operational Estate - Asset Rationalisation Plan

Following consultation with services a rationalisation plan has been created linked to the operational estate. A total of 11 assets have been identified for immediate disposal / re-purposing that do not impact any wider strategic ambitions / outcomes such as the Libraries Refurbishment Programme or Principal Towns. A further 20 assets will be explored over the next 2 years. Running costs across these assets equate to \pounds 1.7M per annum and further rationalisation is expected to take this to \pounds 3.0M + the potential for capital receipts.

Activity	2024/25	2025/26	2026/27	TOTAL £M
1. Strategic 5-year Disposal Plan (Land)	0.100	0.300	0.300	0.700
2. Improved Commercialisation of the Portfolio	0.050	0.100	0.100	0.250
3. Sustainability and Energy Management	0.770	0.830	0.360	1.960
4. Operational Estate - Asset Rationalisation Plan	0.300	1.450	1.220	2.970
TOTAL	1.220	2.680	1.990	5.880

7. Updated 2024/25 Directorate Resource Envelopes

7.1 The table below summarises individual Directorate budget envelopes for 2024/25 taking account of all the changes highlighted in sections 4 to 6 with further detail provided in Section 5a.

DIRECTORATE	Opening Budget 22/23	Opening Budget 24/25	Planned Efficiency 24/25	Revised 24/25 Budget	% Increase since 22/23
Children's	36.0	66.9	(2.6)	64.3	79%
Growth & Sustainability	45.0	64.8	(3.2)	61.6	37%
Adults	43.6	63.6	(1.3)	62.3	43%
Public Health & Communities*	10.5	10.9	(0.2)	10.7	2%
Core	20.4	29.7	(1.1)	28.6	40%
Corporate	31.0	29.1	-	29.1^	-6.1%
TOTAL	186.5	265.0	(8.4)	256.6	38%

*Excludes increase in Public Health Grant circa. £1M since 22/23

^ reflects reduction in capital financing costs / increased investment income

- 7.2 It is imperative that Directorate's manage within the above revised budget envelops moving forward in order that the Medium Term Financial Strategy and plan to address the identified gaps is delivered. A number of tools have been developed to assist in managing cost better and delivering improved VfM and maximising the commercial value from our services and assets:
 - > Transformation guidance and support
 - VfM Framework / Commercial Tool Kit
- 7.3 A process will also be put in place whereby budgets cannot be exceeded unless otherwise agreed by Cabinet and that would also take place with reference to a corresponding disinvestment elsewhere.

8. Updated General Fund Reserves Position

- 8.1 Following closure of the 2022/23 Accounts, total General Fund cash reserves stood at approximately £219M with the vast majority of these already committed to previous policy and investment decisions [e.g., major capital investment such as the Glass Works, SEAM & Principal Towns; Directorate projects and initiatives, school balances, minimum revenue provision [debt], insurances and other statutory provisions].
- 8.2 The following Table summarises the current position with the detailed Reserves Strategy for 24/25 included at paper 2b in this pack.

	Earmarked Under Statute	Grant Funding /Service Specific	Capital Priorities	Budget Mitigation 2023/24	Budget Mitigation Future	Minimum Working Balance	TOTAL
GENERAL FUND	£M	£M	£M	£M	£M	£M	£M
Reserves GF	50.002	58.807	43.627	24.233	23.000	20.000	219.669

- 8.2 Given the significant use of reserves required to balance the Council's 23/24 position (£23M) on top of the reserves used in 22/23 (£11M), a review and re-prioritisation of remaining earmarked reserves has been undertaken to replenish general reserves in order to provide additional future resilience.
- 8.3 This review has focused on those reserves previously earmarked for capital investment priorities due to fact that the reserves earmarked for other purposes cannot realistically be re-prioritised either because they have conditions attached to them (e.g. specific grants earmarked for service priorities) or are required for statutory purposes (e.g. earmarked for future debt repayment).
- 8.4 As a result, a balance of £23M has now been set aside to provide further financial resilience for the Council's Medium Term Financial Strategy (over and above the £20M Minimum Working Balance).

9. REVISED MEDIUM TERM FINANCIAL FORECAST

9.1 The net impact of the above cost and mitigation strategies is summarised in the table below:

	24/25 £M	25/26 £M	26/27 £
FORECAST GAP (pre-efficiency)	9.451	20.819	23.915
Asset Strategy Review	(1.220)	(1.220)	(1.220)
Service Transformation Reviews - Phase 1	(7.184)	(7.184)	(7.184)
Temporary use of one-off Services Grant / New Homes Bonus	(1.047)	-	-
REVISED GAP AFTER EFFICIENCIES	-	12.415	15.511*

*gap after proposed efficiencies should these be delivered in full circa. £2M

- 9.2 This position is based on the following key assumptions:
 - Provision for pay awards @ 5% (£8.9M) & 3% p.a. thereafter.
 - Provision for contract inflation @ 6% in 24/25 (£1.4M) falling to 4% thereafter.
 - Provision for key service pressures within Children's Social Care (£14.1M).
 - Provision for increases in the National Living Wage and inflation in Adults Social Care (£6.6M) partially offset by additional specific Adult Social Care grant.
 - Provision for increased cost of Home to School Transport (£1.4M).
 - Council Tax @ 4.99% plus growth in 24/25 (£6.2M) and 2% thereafter.
 - Core funding uplifted for inflation in 24/25 and 25/26;
 - Baselining additional non-ringfenced social care grant;
 - Directorates manage within agreed resource envelopes.
 - No investment in other new burdens / priorities e.g Zero 40, CYP enrichment, unless funded from new grant monies or de-prioritisation elsewhere.
- 9.3 There are currently proposals to deliver transformational efficiency savings of £13.8M over the period (£11.8M in 25/26 and a further £2M in 26/27). Should these proposals be delivered as expected then a gap of £1.0M in 25/26 rising to £2.1M in 26/27 will still remain for which other proposals are currently being considered.

- 9.4 However, the timing and deliverability of these proposals will need to be carefully monitored given that the majority are in complex demand-led service areas. Furthermore, a continued rise in demand and cost of provision of services together with the Government indicating that they expect productivity efficiencies from all central departments from 25/26 will continue to place significant pressure on future finances.
- 9.5 Therefore, good financial management practice determines that alternative savings be established during 2024 in the event that these are required to be delivered during the planning period.

MTFS Detailed Forecast

	FORECAST 2024/25 £m	FORECAST 2025/26 £m	FORECAS 2026/27 £m
EXPENDITURE:			
Revised Base Position	230.422	265.043	280.056
2. Fixed and Ongoing (already reported) Pay Award, National Insurance 1.25% increase	9 011	2 414	2 414
Fay Award, National Insurance 1.25% increase	8.911 8.911	3.411 3.411	3.411 3.411
3. Demographic and Demand			
Energy Cost issues / New Energy Team	0.000	1.000	0.000
Children's Social Care (LAC / Fostering) Adult Social Care National Living Wage /Inflationary Increases	9.510 6.635	0.600 4.317	0.600 2.000
Home To School - Demographics	1.350	0.500	0.500
Waste - Demographics / HWRC / Inflation Legal	0.600 0.600	0.200 0.000	0.200 0.000
	18.695	6.617	3.300
I. Investments			
Childrens Development Plan	5.400	0.000	
Graduates	0.230	0.000	0.000
Seam Financing Capital New Starts Programme & MRP	0.500 0.570	0.000 0.570	0.000 0.570
General Inflation	1.415	1.415	1.000
Commercial income	0.800 8.915	0.000	0.000
	0.915	1.905	1.570
5. Provisions Release of Energy provision			
Demography Provision			
Capital Financing Saving/ Investment Income Base Budget Review/Reprofiling	-2.300 0.400	3.000	
	-1.900	3.000	0.000
TOTAL EXPENDITURE BEFORE EFFICIENCIES	265.043	280.056	288.337
RESOURCES:			
<u>S. Core Resources</u> <u>Council Tax</u>			
Council Tax Income inc Base	113.330	119.517	123.202
Council Tax Collection Fund Surplus	3.572 116.902	3.572 123.089	2.154 125.356
Business Rates Retention (BRR) scheme	28.414	22.020	22,490
Local Share - Business Rates (net 50% share) Business Rate Surplus	28.414	32.089 1.000	33.189 1.000
S31 Grant for 2% Capping - Local Share	6.910	7.805	7.805
Local Share - Top Up Grant S31 Grant for 2% Capping - Top Up	32.268 1.769	33.846 1.769	33.846 1.769
Revenue Support Grant (RSG)	15.196	16.203	16.203
	85.557	92.712	93.812
<u>S31 Grant</u> Services Grant	2.212	0.760	0.000
	2.212	0.760	0.000
Additional Changes IBCF	3.350	3.350	3.350
Public Health Grant	0.300	0.300	0.300
BCF Inflation BCF Discharge Monies		0.800 3.143	0.800 3.143
Market sustainability grant	2.900	5.418	5.418
Social Care grant	13.692 20.242	27.067 40.078	27.067 40.078
	_	40.078	40.078
Reserves	5.500		
Core Resources b/f	230.413	256.639	259.246
7. Change in Resources			
<u>Council Tax</u> Council Tax increase in tax base @ 800	1.325	1.385	1.385
Council Tax increase (@ 4.9% in 24/25, 2% thereafter)	4.862	2.300	2.300
One of Council Tax Collection Fund	6.187	-1.418 2.267	3.685
<u>Business Rates Retention (BRR) scheme</u> Local Share Business Rate Growth (£3.0M) / Multiplier 4%	0.075		4 500
Local Share Business Rate Growth (£3.0M) / Multiplier 4% Business Rates Top Up Grant	3.675 1.578	1.100	1.500
S31 Multipler Cap	0.895		
Changes to RSG	1.007 7.155	1.100	1.500
Other Specific Funding			
General Services /NHB Grant BCF Inflation	-1.452 0.800	-0.760	
BCF Discharge Monies	3.143		
Market Sustainability Grant General Social Care Grant	2.518 13.375		
	18.384	-0.760	0.000
Replenish Reserves	-5.500		
TOTAL RESOURCES	256.639	259.246	264.431
NET SHORTFALL (CUMMLATIVE) NET SHORTFALL (ANNUAL)	8.404	20.810 12.406	23.906 3.096
0. Efficiency Proposals			
2023-24 Efficiency Programme			
ASSETS	-1.220	-1.220	-1.220
PHASE 1 inc Digital Phase 2	-7.184	-7.184	-7.184

This page is intentionally left blank

BARNSLEY METROPOLITAN BOROUGH COUNCIL

2024/25 COUNCIL TAX OPTIONS

1. Introduction

1.1 This report considers the calculation and options for setting Council Tax levels for 2024/25.

2. Basis of Council Tax Calculation

- 2.1 The following stages are involved in determining options for setting the Council Tax:
 - 1) Determining the Council Tax base;
 - 2) A review of past performance in collecting Council Tax;
 - Identifying the potential impact on the Council's Medium Term Financial Strategy of various Council Tax increases; and
 - 4) Options for setting the Council Tax in the context of national and local policy.

Step 1 – Determining the council tax base

- 2.2 The Council Tax Base represents the estimated number of chargeable dwellings in the area, expressed in terms of Band D equivalent properties after allowing for disabled persons relief, discounts and other statutory adjustments.
- 2.3 The calculation of the tax base is further complicated by the Government's Local Government Finance reforms that took effect from 1st April 2013. These changes are summarised below.

Technical Changes to Council Tax

- 2.4 Since 2013/14, local authorities have been afforded discretion to charge Council Tax on second homes and empty properties. The Council's current policy is as follows:
 - A discount of 0% to be applied to second homes and empty furnished homes;
 - A discount of 25% to be applied to properties that are vacant and undergoing repair or major structural alterations for up to 12 months, or 6 months after the completion of works, whichever is shorter;
 - A discount of 8.3% (1 month) to be applied to properties that are vacant from the date the property becomes empty. This discount is only available to landlords of rented accommodation.
 - A 100% premium to be charged on properties which have been empty and unfurnished for more than two years; and
 - A 200% premium to be charged on properties which have been empty and unfurnished for more than five years; and

- A 300% premium to be charged on properties which have been empty and unfurnished for more than ten years.
- 2.5 From 1st April 2024, the Levelling Up and Regeneration Act 2023 will enable local authorities to charge an additional 100% premium (or a 200% council tax charge) for properties that are empty and unfurnished after one year. The Council's policy has been updated to take account of this change and from 1 April 2024 a 100% premium will now be applied to any property which has been empty for a period of 12 months.
- 2.6 Furthermore the Levelling Up and Regeneration Act 2023 will now also enable local authorities to charge an additional 100% (or a 200% council tax charge) for properties that are substantially furnished but are no one's sole or main residence, e.g. a 'second home'. At the time of preparing this report, the Department for Levelling up, Housing and Communities has yet to provide any official guidance, however, it is anticipated that there will be a requirement to give 12 months' notice of any decision to implement this additional premium. It proposed that the Council give notice of its intention apply this premium on "second homes" from 1 April 2025 and will adopt its policy at that time.

Property empty period	Additional Premium	Total Council Tax charge
Up to 1 year	0	100%
1 to 5 years	100%	200%
5 to 10 years	200%	300%
10 years and over	300%	400%

2.7 The 2024/25 Council Tax Base report approved in January 2024 (Cab.10.1.2024/7 refers) set a tax base of 66,800.90.

Step 2 - Review of performance in collecting council tax

- 2.8 Cabinet receive regular updates in relation to Council Tax collection. Whilst collection rates have remained relatively static over the last few years, the ongoing cost-of-living crisis may start to have a detrimental impact resulting in a fall in collection rates.
- 2.9 As at the end of December 23, the forecast collection rate for 2023/24 stood at 96.63% which remains above the estimated 95% collection rate. Collection rates will continue to be closely monitored throughout 2024/25 with updates reported to Cabinet as appropriate.

Step 3 – Potential Council Tax Yields 2024/25

2.10 Table 1 below provides information on the estimated yields that could be generated based on the currently estimated Council Tax base and different levels of Council Tax increase.

% Increase	0% £M	1.00% £M	2.00% £M	2.50% £M	2.90% £M	3.50% £M	3.90% £M	4.50% £M	4.90% £M	4.99% £M
Council Tax Income	113.934	115.073	116.098	116.782	117.238	117.921	118.377	119.061	119.517	119.619
Collection Fund Surplus	3.572	3.572	3.572	3.572	3.572	3.572	3.572	3.572	3.572	3.572
Total Council Tax Income	117.506	118.645	119.670	120.354	120.810	121.493	121.949	122.633	123.089	123.191

 Table 1 – Council Tax Options (2024/25)

- 2.11 Each 1% increase in the Band D Council Tax generates additional income of approximately **£1.140M** per annum recurrently $(0.5\% = \pounds 0.570M)$.
- 2.12 Table 2 provides an analysis of the impact of the various increases on council tax bills for council services for each band.

% Increase	0.00%	1.00%	2.00%	2.90%	3.50%	3.90%	4.50%	4.90%	4.99%
Band A-	947.54	957.01	966.49	975.02	980.70	984.49	990.18	993.97	994.82
Band A	1,137.05	1,148.42	1,159.79	1,170.02	1,176.84	1,181.39	1,188.21	1,192.76	1,193.79
Band B	1,326.56	1,339.83	1,353.09	1,365.03	1,372.99	1,378.30	1,386.26	1,391.56	1,392.76
Band C	1,516.06	1,531.22	1,546.38	1,560.03	1,569.12	1,575.19	1,584.29	1,590.35	1,591.71
Band D	1,705.57	1,722.63	1,739.68	1,755.03	1,765.26	1,772.09	1,782.32	1,789.14	1,790.68
Band E	2,084.59	2,105.43	2,126.28	2,145.04	2,157.55	2,165.88	2,178.39	2,186.73	2,188.61
Band F	2,463.60	2,488.24	2,512.87	2,535.05	2,549.83	2,559.68	2,574.46	2,584.32	2,586.53
Band G	2,842.62	2,871.04	2,899.47	2,925.05	2,942.11	2,953.48	2,970.53	2,981.90	2,984.47
Band H	3,411.14	3,445.26	2,479.36	3,510.06	3,530.52	3,544.18	3,564.64	3,578.28	3,581.36

Table 2 – Indicative 2024/25 Council Tax Levels for BMBC Services

- 2.13 The majority of households in Barnsley are Band A or Band B properties. Based on the table above each 1% increase in Council Tax equates to an annual increase of approximately £11 (21p per week) for a Band A property and £13 (25p per week) for a Band B property.
- 2.14 However, it should be noted that the final overall Council Tax increase for properties in the borough will depend on the precepts levied by the Police and Fire Authorities. These are currently being finalised by the respective authorities. Table 4 below provides a breakdown of the additional cost if the maximum allowable increases are made during 2024/25 (assumed to be £13 for Police and 3% for Fire).
- 2.15 It should also be noted that properties situated within a Parish Council area will have an additional precept levied. This information is still being collected and it is not possible to provide an estimate as there are no restrictions or referendum limits imposed on parish or town councils in 2024/205. Any additional charges will be set out in the Council Tax Resolution paper which will be presented to members at the Budget Meeting, Full Council on 29 February 2024.

Step 4 – Options for setting council tax in the context of national and local policy

Options for 2024/25

Council Tax Referendums and Council Tax Capping

General Services

- 2.16 Schedule 5 of the Localism Act introduced a new chapter into the 1992 Local Government Finance Act, making provision for Council Tax referendums to be held if an authority increases its Council Tax by an amount exceeding the principle determined by the Secretary of State and agreed by Parliament.
- 2.17 The Council Tax for general (core) services threshold is 3% before the requirement to hold a referendum. There remains the option to increase core Council Tax above 3% subject to holding a referendum (and/or receiving Secretary of State approval). The cost of holding a referendum is estimated to be around £0.5M so any additional income received for increases above 3% would be needed to cover this cost.

Additional Flexibility for Adult Social Care Pressures

- 2.18 Since 2016 Government have allowed further flexibilities to local authorities around the Adult Social Care (ASC) precept. This flexibility is offered in recognition of the increasing demand and cost for ASC services.
- 2.19 Members will recall that in the Chancellor's 2022 Autumn Statement these flexibilities would be extended into 2024/25. The Council has the option to increase the ASC precept by further 2% for 2024/25.
- 2.20 Table 3 below provides an analysis of the impact of an additional 4.99% increase (2% for ASC plus 2.99% for Core Service) on Council Tax bills across each charging band.

	ADULT SOCIAL CARE PRECEPT			GENERAL INCREASE		CUMULATIVE INCREASE		2024/25 TOTAL	
% Increase	0.00%	2.0	0%	2.9	2.99%		9%		
BAND	Annual Charge £	Annual Increase £	Weekly Increase £	Annual Increase £	Weekly Increase £	Annual Increase £	Weekly Increase £	Annual Cost £	Weekly Cost £
Band A-	947.54	18.95	0.36	28.33	0.54	47.28	0.91	994.82	19.13
Band A	1,137.05	22.74	0.44	34.00	0.65	56.74	1.09	1,193.79	22.96
Band B	1,326.56	26.53	0.51	39.66	0.76	66.20	1.27	1,392.76	26.78
Band C	1,516.06	30.32	0.58	45.33	0.87	75.65	1.45	1,591.71	30.61
Band D	1,705.57	34.11	0.66	51.00	0.98	85.11	1.64	1,790.68	34.44
Band E	2,084.59	41.69	0.80	62.33	1.20	104.02	2.00	2,188.61	42.09
Band F	2,463.60	49.27	0.95	73.66	1.42	122.93	2.36	2,586.53	49.74
Band G	2,842.62	56.85	1.09	84.99	1.63	141.85	2.73	2,984.47	57.39
Band H	3,411.14	68.22	1.32	102.00	1.96	170.22	3.28	3,581.36	68.88

Table 3 – Indicative 2024/25 Council Tax Levels at 4.99%

2.21 Table 4 below provides an analysis of the proposed increases of the South Yorkshire Police and Fire Authority precepts, which is in addition to the proposed 4.99% increase for BMBC services. Taking these into account in the Council Tax full charge gives an overall average percentage increase would be slightly lower than 4.99% at 4.96%.

_	A	YORKSHIR AUTHORITY roposed inci	/ /	SOUTH YORKSHIRE POLIC AUTHORITY (£13 Band D or 5.46% propose increase)				OTAL CHAR(all increase 4.	
BAND	2023/24 £	2024/25 £	Increase £	2023/24 £	2024/25 £	Increase £	2023/24 £	2024/25 £	Total Increase
A-	45.88	47.26	1.38	132.24	139.46	7.22	1,125.66	1,181.54	55.88
А	55.05	56.71	1.66	158.69	167.36	8.67	1,350.79	1,417.86	67.07
В	64.23	66.16	1.93	185.14	195.25	10.11	1,575.93	1,654.17	78.24
С	73.40	75.61	2.21	211.59	223.15	11.56	1,801.05	1,890.47	89.42
D	82.58	85.06	2.48	238.04	251.04	13.00	2,026.19	2,126.78	100.59
Е	100.93	103.96	3.03	290.94	306.83	15.89	2,476.46	2,599.40	122.94
F	119.28	122.86	3.58	343.84	362.61	18.77	2,926.72	3,072.01	145.29
G	137.63	141.77	4.14	396.73	418.40	21.67	3,376.98	3,544.64	167.66
Н	165.16	170.12	4.96	476.08	502.08	26.00	4,052.38	4,253.56	201.18

Table 4 – Indicative 2024/2025 Additional Precept Levels

Local Council Tax Support Scheme

- 2.22 The Local Council Tax Support Scheme (LCTS) was introduced in 2013/14. Funding for the scheme forms part of the overall resources allocated to the Council as part of the Local Government Finance Settlement.
- 2.23 Following a public consultation in Autumn 2019, the Council approved a new scheme to be implemented from 1st April 2020. The current scheme uses 4 income bands applied to different household circumstances / composition. The income considered in assessing eligibility for LCTS is attached at Appendix 1 this being applied to the banding structure to determine the overall level of support awarded.

Band	Single Income		- · ·		Family 1 (Incom		Family 2+ Children Income	
	From	То	From	То	From	То	From	То
1	£0.00	£91.00	£0.00	£143.00	£0.00	£226.00	£0.00	£309.00
2	£91.01	£135.00	£143.01	£187.00	£226.01	£270.00	£309.01	£353.00
3	£135.01	£179.00	£187.01	£231.00	£270.01	£314.00	£353.01	£397.00
4	£179.01	£223.00	£231.01	£275.00	£314.01	£358.00	£397.01	£441.00

2.24 During the Covid 19 pandemic there was a significant increase in the number of households in Barnsley claiming LCTS. As the country exited from restrictions during 2021 it was

envisaged that the number of claims would begin to reduce with the tax base being adjusted accordingly. This has not been the case and levels have remained consistent throughout the last financial year.

- 2.25 Furthermore in 2023/24 the Council provided additional one-year only support to all LCT claimants. This additional discount resulted in all working age claimants in Band 1 receiving a full (100%) discount on their council tax. Working age claimants in other bands were also protected from the 2023/24 (3.9%) and received a further one-off £50 council tax discount. Pensioners receiving council tax support were also protected from the 2023/24 council tax increase.
- 2.26 It is now proposed that these additional discounts be removed in 2024/25, with the scheme returning to the scheme approved in 22/23 (i.e. a maximum 92.8% discount for those households on the lowest income).
- 2.27 The table below shows the estimated amount each claimant will pay per year (dependent on the LCTS band they sit under for the majority of claimants e.g. those in CTAX property bands A and B.)

CTAY Bond	Band 1		Band 2		Band 3		Band 4	
CTAX Band	A	В	А	В	А	В	А	В
2024/25 Bill*	£1,417.86	£1,654.17	£1,417.86	£1,654.17	£1,417.86	£1,654.17	£1,417.86	£1,654.17
Discount	£1,315.77	£1,535.07	£1,178.24	£1,275.64	£870.57	£1,015.66	£528.15	£616.18
Revised annual bill	£102.09	£119.10	£239.62	£279.55	£547.29	£638.51	£889.71	£1,037.99
Average Revised % Discount	92.8%		83.1%		61.4%		37.25%	

*includes an assumed council tax increase for South Yorkshire Police (£13) and South Yorkshire Fire (3%)

Conclusion

- 2.28 In considering any council tax increase for 2024/25 Members will need to give careful consideration as to whether to:
 - Increase Council Tax over and above the referendum cap and hold a referendum.
 - Increase Council Tax up to the existing 3% referendum cap for general (core) services (proposal to increase by 2.99%) or apply to the Secretary of State .
 - Take the opportunity to increase the ASC precept by 2% to fund Adult Social Care pressures.

APPENDIX 1

Local Council Tax Support Eligibility Criteria

Type of Income Source claimant received	Included or disregarded	Amount disregarded
Passported benefits (Jobseekers Allowance	Disregarded	All income received by applicants
income-based, Employment Support Allowance		receiving passported benefits are
income-related, Income Support)		disregarded
Jobseekers Allowance Contribution-based (JSA C)	Included	None
Employment Support Allowance Contribution-	Included	None
based (ESA C)		
Work Related Activity Component of ESA C	Included	None
Support Component of ESA C	Disregarded	Fully disregarded
Carers Allowance	Disregarded	Fully disregarded
Disability Living Allowance (DLA)	Disregarded	Fully disregarded
Personal Independence Payment (PIP)	Disregarded	Fully disregarded
Attendance Allowance	Disregarded	Fully disregarded
Armed Forces Independence Payment	Disregarded	Fully disregarded
Severe Disablement Allowance	Disregarded	Fully disregarded
Bereavement Support Payment	Disregarded	Fully disregarded
Guardians Allowance	Disregarded	Fully disregarded
Child Benefit	Disregarded	Fully disregarded
Child Maintenance	Disregarded	Fully disregarded
DLA/PIP paid for a child	Disregarded	Fully Disregarded
Child Tax Credit	Included	None
Working Tax Credit	Included	None
Industrial Injuries Benefit	Included	None
Statutory Maternity/Paternity/Adoption Allowance	Included	None
Statutory Sick Pay	Included	None
Earned income	Partial	£25 per week
Self-employed Earnings (Minimum Income Floor	Partial	£25 per week
applies for self-employed earners		
Occupational/Private Pensions	Included	None
State Retirement Pension	Included	None
War Pensions	Disregarded	Fully disregarded
Student Finance	Partial	£693 per year plus £10 per week
Income from boarders/lodgers	Partial	£20 per week
Universal Credit:		
Standard Allowance	Included	None
Child Element	Included	None
Disabled Child Element	Disregarded	Fully Disregarded
Housing Element	Disregarded	Fully Disregarded
Limited Capacity for Work	Included	None
Limited Capability for Work Related Activity	Disregarded	Fully Disregarded
Child Care Element	Disregarded	Fully Disregarded
Earned Income assessed by Universal Credit	Included	None
Unearned income assessed by Universal Credit	Included	None

This page is intentionally left blank

1. <u>Purpose of Report</u>

- 1.1 This report sets out the Council's Reserves Strategy for the period of the MTFS [2024/25 to 2026/27].
- 1.2 Under the 2003 Local Government Act, the Council's statutory finance officer (S151 officer) is required to give a statement to Budget Council on the adequacy of reserves. In addition, the Chartered Institute of Public Finance and Accountancy's (CIPFA) Financial Management Code recognises that it is good practice for a council to operate with a level of reserves appropriate to the risks to which it is exposed.
- 1.3 The Reserves Strategy supports longer-term financial stability and mitigates the potential impact of future events or developments which may cause financial difficulty and allows the Council to address these unexpected and unplanned pressures. Furthermore general and useable reserves are also a key measure of the financial resilience of the Council and they are used by the Office for Local Government and CIPFA to measure a council financial performance and stability.
- 1.4 The report provides:
 - i) the Council's reserves strategy,
 - ii) an updated reserves position,
 - iii) a list of the existing commitments / investments to be funded from reserves and
 - iv) the level of uncommitted reserves along with a recommended approach for investment.

2 <u>Recommendations</u>

- 2.1 Note the updated reserves position shown in Table 1 including anticipated future resources [Appendix 1 refers].
- 2.2 Note the existing commitments summarised in Table 2 and described throughout Section 4 of this report [Appendices 2 6 refer].
- 2.3 Note that reserves previously set aside to temporarily bridge budget shortfalls will be used to fund the 2023/24 forecast overspend (currently estimated to be £26M as at the end of December 2023).
- 2.4 Note the suggested reprioritisation of £23M reserves, previously set aside to fund future capital projects, to provide increased financial resilience for remainder of the planning period.
- 2.5 Note that a Minimum Working Balance of £20M will also be retained as a contingency for unforeseen events / emergency situations.

3 Background

Reserves Strategy

- 3.1 The Council has a medium-term financial planning framework that incorporates a rolling three-year forecast and reserves strategy.
- 3.2 One of the key components of the reserves strategy is to maximise balances and one-off resources. This is achieved through a range of strategies and activities including:
 - The 2024/25 budget and transformation proposals include the development of a refreshed Asset Management Strategy & Delivery Plan to ensure value for money in the use of the Council's significant asset portfolio. An element of this will be to use the proceeds from the disposal of assets [capital receipts] to reduce the need to incur additional debt financing costs.
 - Implementing other strategies (e.g., External Funding, Commercial, Digital Barnsley) to ensure the Council maximises and efficiently uses its available resources and in turn 'frees up' cash for one off investments.
- 3.3 The Council's strategy for using reserves to deliver the objectives outlined in the MTFS [Section 2] and Capital Investment Strategy [Section 6] is based on the clear principle that ongoing spending requirements must be matched with ongoing income. As such, reserves should only be used as a temporary bridging strategy to achieve this end and in addition should only be used in exceptional circumstances.
- 3.4 The Council continues to face significant financial pressures. The ongoing national macro-economic picture, inflation, high interest rates, wage growth and national sector specific issues such as workforce and provider shortages in adults and particularly children's social care coupled with significant rises in demand for services are all placing a significant strain on the Council's resources.
- 3.5 Consequently, it has been necessary to use reserves (currently forecast to be £26M as at end of December 2023) to support the 2023/24 budget. The Director of Finance (S151 Officer) supports this course of action *only* on the basis that a robust and deliverable transformation programme capable of delivering the savings identified in the MTFS is put in place [MTFS report at Section 2 refers].
- 3.6 Furthermore, the Director of Finance also recommends that reserves, previously set aside for future capital priorities, be re-prioritised (see paragraphs 3.8 3.12 below) to replenish the reserves used to balance the 2023/24 budget, thus providing additional future financial resilience.
- 3.7 This is over and above reserves that have previously been set aside in line with the Capital Investment Strategy:
 - Setting aside sums required by statute (e.g., Minimum Working Balance).
 - Investing in priority development / regeneration schemes.

- Investing in 'one off' expenditure that delivers ongoing efficiencies / service improvement e.g., the Council's Transformation & Service Review programme;
- Setting aside provisions to fund one off service pressures / commitments (e.g., insurance liabilities).

Updated Reserves Position

- 3.8 As highlighted above the Council continues to face significant financial pressures, none more so than within Children's Social Care which has seen an exponential increase in demand and cost of service provision. To try to mitigate the ongoing impact of these pressures on the MTFS going forward, the Executive Director of Children's Services in conjunction with the Director of Finance have formulated a financial recovery plan.
- 3.9 In view of the Council's financial challenges, a fundamental review of all existing earmarked reserves has also been undertaken with the aim of replenishing the reserves used to mitigate the current 23/24 overspend in order to provide additional resilience going forward.
- 3.10 To deliver this, uncommitted resources held back for future economic regeneration priorities have been released, whilst leaving some contingency for unexpected pressures on existing capital priorities.
- 3.11 An extension of the MTFS planning period to 2026/27 has also been reflected in the revised position.
- 3.12 Table 1 below summarises the Council's reserves & balances as of 1 April 2023 along with assumptions around future resources. The position is in line with the Council's 2022/23 audited Statement of Accounts (SOA). A full breakdown of projected future resources is also provided at Appendix 1.

	1 st April 2023	Anticipated Future Resources	Total Balances
	£M	£M	£M
Reserves	219.669	-	219.669
Grants & Contributions	1.300	64.675	65.975
Borrowing	41.402	10.000	51.402
Capital Receipts	17.708	-	17.708
Sub Total - GF	280.079	74.675	354.754
Reserves	49.519	78.352	127.871
Grants & Contributions	3.951		3,951
Borrowing	-		-
Capital Receipts	21.587		21.587
Sub Total - Housing	75.057	78.352	153.409
GRAND TOTAL	355.136	153.027	508.163
	SOA	Appendix 1	

Table 1: Total Available Resources 2023/24-2026/27 (as of 1 April 2023)

Future Anticipated Resources

3.13 The Council prudently estimates the resources that are expected in future periods. They are either earmarked to fund current commitments or are available for consideration for future investment. The funding streams highlighted below are excluded from the table above.

3.14 Long-Term Gainshare:

South Yorkshire Mayoral Combined Authority (SYMCA) has allocated Long-Term Gainshare funding across the four South Yorkshire authorities as part of the Government's devolution deal. The monies will be made available from 2024/25 financial year over a 26-year period. For Barnsley, this equates to a combined allocation of over £100m comprising; £60.32m in capital allocations; and £40.3m in revenue.

It is anticipated that capital funding of £36.1M from SYMCA will be available to support the Council's ambitions to further transform Barnsley town centre. This investment will fund the capital costs of providing health and well-being facilities at the Alhambra Centre in conjunction with Health partners (it should be noted that any costs incurred by the Council on behalf of health partners will be fully recovered from those partners). Resources will also be used to support the wider commercial strategy to facilitate increased footfall in the town centre by stimulating the local retail economy. Plans are also currently being formulated to utilise the remaining monies with updates provided to Cabinet during 2024/25.

3.15 Long-Term Plan for Towns (LTPT)

The Long-Term Plan for Towns was announced in October 2023. £20M has been awarded to the Council to fund socio-economic opportunities and challenges within the town centres. This funding will be received over ten years (£2M per year, split £1.5M capital and £0.5M revenue per annum) starting from the 2024/25 financial year.

Operating through a Town Board, the Council is required to produce a Town Plan by the Summer of 2024 following consultation with residents. The Town Plan will include a Delivery Plan and will prioritise initiatives and identify investment from the community and private investors.

3.16 Other grants

Grants are expected totalling £65.5M mainly relating to key Government funding streams such as the Towns Fund and Transforming Cities Fund.

3.17 <u>Housing</u>

As part of the HRA business planning process, resources are earmarked annually from the HRA to invest in the Council's housing stock, thereby maintaining the Barnsley Homes Decency Standard. For 2024/25 these total £17.939M.

The HRA business plan also includes a New Build and Acquisitions programme funded from capital receipts and borrowing totalling £42.861M.

3.18 These resources are shown in Appendix 1 to this report.

4 <u>Current Use of Reserves</u>

- 4.1 As shown at Table 1, the total level of reserves and balances available through to 26/27 is estimated at £508.162M. However, previous Council decisions have already committed the vast majority of this.
- 4.2 The following table shows how the resources are currently committed with further detail provided in Appendix 1

Table 2: Current Use of Available Resources 2023/24-2026/27 (as of 1 April 2023)

	Earmarked Under Statute	Grant Funding /Service Specific	Capital Priorities	Budget Mitigation 2023/24	Budget Mitigation Future	Minimum Working Balance	TOTAL
GENERAL FUND	£M	£M	£M	£M	£M	£M	£M
Reserves GF	50.002	58.807	43.627	24.233	23.000	20.000	219.669
Grants & Contributions	-	-	65.975	-	-	-	65.975
Borrowing	-	-	51.402	-	-	-	51.402
Capital Receipts	-	-	17.708	-	-	-	17.708
TOTAL	50.002	58.807	178.712	24.233	23.000	20.000	354.754
Paragraph	4.3	4.4	4.5	4.6	4.6	4.7	

HRA	£M	£M	£M
Reserves	121.913	7.000	128.913
Grants & Contributions	2.908	-	2.908
Borrowing	-	-	-
Capital Receipts	21.587	-	21.587
TOTAL	146.408	7.000	153.408

Resources Earmarked under Statute

4.3 Certain resources are required to be earmarked under statute or are recommended to support good financial practice e.g., Minimum Working Balance (MWB). Table 3 (appendix 2) provides a summary:

Investment	£M	Description
Capital Financing	17.3	Resources earmarked in accordance with the agreed Treasury Management Strategy (e.g. MRP/ BSF).
Transformation	9.8	Resources set aside to support the Council's Transformation Programme
Budget Mitigation / Organisational Re-design	10.0	Reserves set aside to fund costs (e.g. redundancy & pensions) associated with planning for 2030.
Insurance Fund	6.2	Resources earmarked in accordance with the Council's Insurance Strategy.
Other specific Government Funding	6.7	Government funding provided for specific purposes (e.g business rates relief)
TOTAL	50.0	

Table 3 Resources required to be earmarked under statute

Specific Grants / Ringfenced Service Resources

4.4 The Council received a number of specific ringfenced grants from various sources which can only be spent on the priorities for which they were awarded (for example DSG safety valve monies / school balances). Table 6 provides a breakdown by Directorate with a full list provided at Appendix 3.

Investment	Amount £M	Description
Children's	10.8	Resources set aside for specific priorities or projects within Childrens Services including School Balances, DSG Safety Valve
Growth & Sustainability	3.8	Resources set aside for specific priorities or projects within Growth & Sustainability including Adults Skills funding and other European grant monies
Place Health & Adult Social Care	11.0	Resources set aside for specific priorities or projects within Place Health & Communities including monies earmarked as part of the Integrated Care Plan
Public Health & Communities	6.4	Resources set aside for specific priorities or projects within Public Health and Communities including monies set aside for the Public Health 4- year plan
Core	7.7	Resources set aside for specific priorities or projects within Core Service including monies set aside for BSF/PFI future costs
Corporate	19.1	Corporate Resources set aside including monies set aside for term time claims
TOTAL	58.8	

Table 4: Specific Grants / Ringfenced Service Resources

Resources Earmarked for Capital Investments

4.5 Cabinet has previously approved capital investment funded from reserves. Such investments include the Glassworks with other notable schemes set out in Table 5 with a full list provided at Appendix 4.

Investment	Amount £M	Description
Active Travel / Transforming Cities	23.9	Various projects across the borough including A61 Wakefield Road Improvement Works and Bus Rapid Transport Scheme
Glassworks	23.9	This amount reflects the <u>remaining</u> resources set aside to fund completion of the development.
Towns Fund - Goldthorpe	23.2	Grant resources relating to the Towns Fund deal at Goldthorpe
The Seam	23.4	Resources set aside to for development of the Seam
Principal Towns	11.8	Remaining resources set aside to complete the Principal Towns Programme
Royston Primary School	6.1	Resources set aside to fund a primary school in Royston
Youth Zone	5.0	Council contribution towards the build of a Youth Zone
Additional Highways Programme	6.1	Resources set aside for additional works on the highways, over and above monies received from SYMCA
Affordable Warmth	3.0	Monies set aside for the continuation of the Affordable Warmth Programme, assisting residents in energy efficiency e.g. boilers / insulation etc
Other	52.0	Various other capital priorities (see Appendix 2c).
Sub Total - GF	178.4	
EPC C Works	9.0	Monies set aside for investment in upgrading the Council's stock to EPC C energy efficiency
Existing Decency Works (inc. 2023/24)	25.2	2023/24 Decency works
Decency Works 2024-29	63.4	2024-29 Decency works
Development at St Michaels Avenue	2.3	The scheme seeks to build 37 new housing properties of which 18 will be affordable.
Development at Billingley View	0.5	Social housing development at Billingley View, Bolton on Dearne
Goldthorpe Market Phase 1	1.7	Social housing development at the old Market site in Goldthorpe
Barnsley Homes Standard	44.3	Various housing development scheme including the Council's new build and decarb programme (See Appendix 2c).
Sub Total Housing	146.4	
TOTAL	324.8	

Table 5: Earmarked for Capital Commitments/Investment (as of 1st April 2023)

Budget Mitigation & Support

4.6 As outlined in paragraph 3.5 above, it will be necessary to use some £26M of reserves to balance the current year (23/24) budget. Furthermore, it is considered prudent to replenish these reserves by re-prioritising reserves previously set aside for future capital priorities to provide further financial resilience for the Council's Medium term Financial Strategy. Appendix 5 refers.

Minimum working balance

4.7 The Council is required to set aside a minimum working balance as a contingency for un-foreseen events that may occur. The Council's current balance is equivalent to 8% of its net budget (General Fund and HRA).

 Table 6: Minimum Working Balance (as of 1st April 2023)

Investment	Amount £M	Description
General Fund		
Minimum Working Balance	20.0	Minimum working balance set aside as a
	20.0	contingency for unforeseen events.
Sub Total - GF	20.0	
Housing		
Minimum Working Balance	7.0	Minimum working balance set aside as a
	7.0	contingency for unforeseen events.
Sub Total - Housing	7.0	
TOTAL	27.0	

Conclusion

- 4.8 The Council's reserves and balances position remains healthy over the life of the MTFS. These reserves have all been earmarked for existing and future priorities, with Minimum Working Balances (£27M, being £20M General Fund and £7M HRA) and a capital contingency being retained for unforeseen events (£17.8M).
- 4.9 Furthermore, as part of the Reserves Strategy, a further £23M has been re-prioritised to support the MTFS over the remainder of the planning period.

Table 7: Resources Available

	Current Resources	Future Resources Available	Total Resources Available	Committed	Available Resources
Sub Total – GF	280.079	74.675	354.754	(354.754)	-
Sub Total – Housing	75.057	78.352	153.409	(153.409)	-
GRAND TOTAL	355.136	153.027	508.163	(508.163)	-

SECTION 2C

TREASURY MANAGEMENT STRATEGY AND POLICY STATEMENT 2024/25

INDEX

		Paragraph
1.	EXECUTIVE SUMMARY	1.1 - 1.11
2.	CAPITAL EXPENDITURE PLANS & CAPITAL PRUDENTIAL INDICATORS	2.1 - 2.10
3.	BORROWING STRATEGY	3.1 - 3.21
4.	ANNUAL INVESTMENT STRATEGY	4.1 - 4.27
5.	APPENDICES:	
А	Treasury Management Policy Statement 2024/25	
в	MRP Policy Statement 2024/25	
С	Prudential and Treasury Indicators 2024/25	
D	Definition of Terms	

1 EXECUTIVE SUMMARY

BACKGROUND

- 1.1 This document has been prepared in accordance with the Local Government Act 2003, which stipulates that local authorities must 'have regard to' the following guidance:
 - The **Prudential Code** (CIPFA);
 - The Treasury Management Code (CIPFA);
 - Statutory Guidance on Minimum Revenue Provision (DLUHC), and
 - Statutory Guidance on Local Authority Investments (DLUHC).
- 1.2 In line with the recommendations of these codes, the Treasury Management Strategy sets out the following each year for approval by Full Council:

The Treasury Management Policy Statement

The Council's overall policies, practices and objectives in relation to treasury management

The Council's Capital Expenditure Plans

The Council's indicative capital programme over the planning period

The MRP Policy Statement

How capital expenditure will be charged to revenue over time

The Council's Borrowing Strategy

How its ongoing borrowing requirement will be managed, with regard to interest rate and refinancing risk

The Annual Investment Strategy

How any surplus cash will be managed, with regard to the principles of Security, Liquidity and Yield

The Council's Prudential and Treasury Indicators

The limits and indicators designed to help monitor and control treasury management risk

- 1.3 CIPFA published updated Treasury Management and Prudential Codes in December 2021 and full implementation of the reporting changes has been required by local authorities from 2023/24. To comply with the code changes, the Council therefore must have regard to these Codes of Practice when preparing the following Treasury Management Strategy Statement and Annual Investment Strategy, and also related reports during the financial year which are taken to Full Council for approval. The updated requirements are summarised as follows:
 - The Council's risk appetite and our governance processes for managing risk are defined;
 - The adoption of a new liability benchmark treasury indicator to support the financing risk management of the capital financing requirement (CFR);

- No borrowing is undertaken to finance capital expenditure to invest primarily for commercial return;
- Increases in CFR and borrowing are undertaken solely for purposes directly related to the functions of the Authority;
- The Council's capital plans and investment plans are affordable and proportionate, and all borrowing is within prudent and sustainable levels;
- The inclusion of a high-level summary of the Council's investment policy in relation to environmental, social and governance aspects;
- The risks and rewards of significant investments are assessed over the **long term** (20 to 30 years);
- Treasury Management decisions are in accordance with good professional practice;
- A review of the knowledge and skills register for officers and members involved in the treasury management function. Ensuring that the Council has access to expertise in all areas of investment and capital expenditure, and to involve members in making informed decisions.
- 1.4 In addition to the above, the DLUHC are planning to provide further clarity in relation to the Minimum Revenue Provision regulations and guidance so that all local authorities understand the need and value in ensuring revenue is set aside annually in respect of their CFR. Confirmation is yet to be received as to when these changes will take effect.
- 1.5 If required, the Strategy will be revised accordingly to reflect any changes to legislation outlined in the paragraphs above.

OBJECTIVES

- 1.6 The objectives of the Treasury Management Strategy are to:
 - Ensure the Council's capital expenditure plans are prudent, affordable and sustainable over the longer-term;
 - Ensure that sufficient cash is available when needed to meet the Council's spending commitments;
 - Manage the Council's exposure to interest rate and refinancing risk whilst maximising value for money; and
 - Manage the investment of temporary surplus cash in a way that preserves the capital invested.

THE COUNCIL'S BORROWING STRATEGY

1.7 Within the context of borrowing costs being at their highest level since 2008, the proposed strategy is to:

- Maintain an appropriate proportion of fixed rate borrowing in order to limit the Council's exposure to interest rate risk (proposed targets in section 3);
- Maintain a balanced maturity profile on long and short-term borrowing in order to limit the Council's exposure to refinancing risk (proposed limits in Appendix C), and
- Maintain an appropriate level of internal borrowing in order to reduce the Council's financing costs.

THE ANNUAL INVESTMENT STRATEGY

- 1.8 In order to safely manage the Council's temporary surplus cash, the proposed strategy is to:
 - **Invest only in secure products and counterparties** in order to minimise the risk of loss (proposed limits in section 4);
 - Maintain an appropriate balance of liquid funds to ensure that sufficient cash is available when needed; and
 - Within this context, seek to optimise performance in terms of yield.

TREASURY MANAGEMENT REPORTING

- 1.9 The Council is currently required to receive and approve the following treasury reports each year, which incorporate a variety of policies, estimates and actuals.
 - a. Prudential and treasury indicators and treasury strategy (this report)
 - The first, and most important report is forward looking and covers:
 - the capital plans (including prudential indicators);
 - a minimum revenue provision (MRP) policy (how residual capital expenditure is charged to revenue over time);
 - the Treasury Management Strategy (how the investments and borrowings are to be organised), including treasury indicators; and
 - an Annual Investment Strategy (the parameters on how investments are to be managed).
 - b. Quarterly treasury management reports These are primarily progress reports and will update members on the capital position, amending prudential indicators as necessary, and whether any policies require revision.
 - c. An annual treasury report This is a backward-looking review document and provides details of a selection of actual prudential and treasury indicators and actual treasury operations compared to the estimates within the strategy.

<u>TRAINING</u>

- 1.10 The CIPFA Treasury Management Code requires that staff and members with responsibility for treasury management receive adequate training. The Council carries out the following to monitor and review knowledge and skills:
 - Provide training sessions for new Council members together with periodic training sessions at Audit and Governance Committee.
 - Hold quarterly Treasury Management Panel meetings to discuss the latest treasury position in detail with panel members.
 - Keep the CIPFA Treasury Management Skills Assessment up to date to identify any gaps in knowledge, plus regular communication with officers and Council members to encourage them to highlight training needs on an ongoing basis.
 - Periodically review the training needs of treasury management officers through the Council's PDR process.
 - Maintain a formal record of the training received by officers central to the treasury function within the Treasury Management Practices.

TREASURY MANAGEMENT CONSULTANTS

1.11 The Council currently uses LINK Group as its external treasury management advisors. The Authority recognises that responsibility for treasury management decisions remain with the organisation at all times but there is value in employing external providers of treasury management services to acquire access to specialist skills and resources.

The Council will ensure that the terms of their appointment and the methods by which their value will be assessed are properly agreed and documented and subject to regular review.

2 CAPITAL EXPENDITURE PLANS & CAPITAL PRUDENTIAL INDICATORS

- 2.1 The Council's capital expenditure plans are a key driver of its treasury management activities. The CIPFA 2021 Prudential and Treasury Management Codes require all local authorities to prepare a Capital Investment Strategy and this report should be considered alongside the TMSS. The two reports will provide a high-level long-term overview of how capital expenditure, capital financing and treasury management activity contribute to the provision of Council services, together with how associated risks will be managed and the implications for future sustainability.
- 2.2 This section of the TMSS covers a range of prudential indicators designed both to inform members of future activity and to assess whether those plans are prudent, affordable and sustainable over the longer term and reflect the framework as set out in CIPFA's Prudential Code. The full suite of indicators can be found in Appendix C.

Estimates of Capital Expenditure

2.3 This indicator summarises the capital expenditure plans set out in the Council's Capital Investment Strategy. These plans are funded from a variety of sources including £37M from borrowing or finance lease (see Appendix C for further details). Members are asked to note that the Capital Investment Strategy includes an additional £8.8M planned for 2027/28, totalling £390.8M over the five-year planning period:

	2023/24	2024/25	2025/26	2026/27	Total
	(£M)	(£M)	(£M)	(£M)	(£M)
Indicative Capital Programme*	139.947	145.643	46.607	49.851	382.048
Funded from Borrowing / Finance Lease	24.208	11.902	0.433	0.477	37.020
Funded from Other Resources	115.740	133.740	46.174	49.374	345.028

Table 1 - Estimates of Capital Expenditure

* Includes new 2024 – 2027 investment subject to approval

Estimates of Capital Financing Requirement (CFR)

2.4 This indicator sets out the Council's CFR, which reflects the capital expenditure (both historic and planned) being funded from borrowing or other long-term liabilities. This includes the £37M identified in paragraph 2.3:

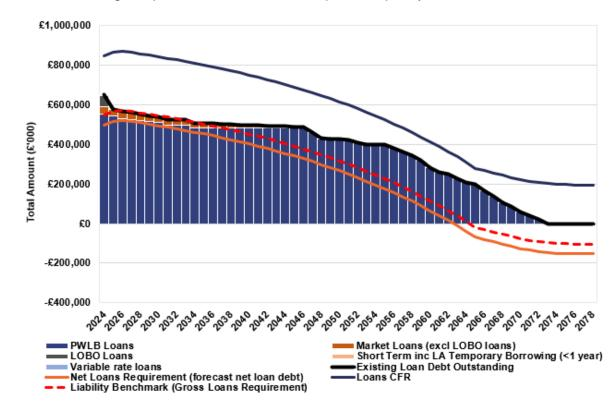
2023/24 2024/2
Table 2 - Estimates of Capital Financing Requirement

	2023/24	2024/25	2025/26	2026/27
	(£M)	(£M)	(£M)	(£M)
Borrowing (Existing)	840.914	835.338	829.453	823.241
Other Long-Term Liabilities (Existing)	225.909	223.407	220.550	217.928
Planned Capital Investment (Cumulative)	24.208	36.110	36.543	37.020
Total Estimated CFR	1,091.031	1,094.855	1,086.546	1,078.189

2.5 New expenditure aside, the CFR will reduce over time via a statutory annual charge to the revenue account, known as the Minimum Revenue Provision (MRP). The Council's MRP policy is included in Appendix B.

Liability Benchmark

2.6 The Liability Benchmark (LB) Prudential Indicator has been developed by CIPFA to provide a longer-term view of a local authority's debt position. The Council is required to estimate and measure the LB and report this to members within the quarterly treasury management updates. The LB is effectively the Net Borrowing Requirement of the Council plus a liquidity allowance.



- 2.7 The graph above shows the Council's Liability Benchmark as at 2023/24 which includes the following four balances:
 - Existing loan debt outstanding (blue stacked bars): the Council's existing loans that are still outstanding in future years.
 - Loans CFR (blue line): the loans CFR projected into the future based on approved prudential borrowing and planned MRP.
 - Net loans requirement (orange line): the Council's gross loan debt less treasury management investments at the last financial year-end, projected into the future based on approved prudential borrowing, planned MRP and any other major cash flow forecasts.
 - Liability benchmark (broken red line): the net loans requirement plus a short-term liquidity allowance.
- 2.8 It should be noted that **only approved prudential borrowing** (£37M to 2026/27 as detailed in table 1) is included in the above calculations. In practice

this means that the Loans CFR will peak after four years, as is demonstrated in the graph above. This creates a slight anomoly in the model given that all other inputs are projected forward for 50 years+.

- 2.9 CIPFA recommends that the optimum position for external borrowing should be at the level of the LB (i.e. all balance sheet resources should be used to maximise internal borrowing). If the outputs show future periods where external loans are less than the LB, then this indicates a borrowing requirement, thus identifying where the Council is exposed to interest rate, liquidity and refinancing risks. Conversely, where external loans exceed the LB then this will highlight an overborrowed position which will result in excess cash in the organisation requiring investment, thus exposing the Council to credit and reinvestment risks and a potential cost of carry.
- 2.10 The latest graph shown at paragraph 2.6 shows that using current forecasts, the Council's external borrowing meets the level of the liability benchmark over the medium-term. This places the Council in the optimum position in terms of utilising balance sheet resources to maximise internal borrowing. Further details on the borrowing strategy are provided within section 3.

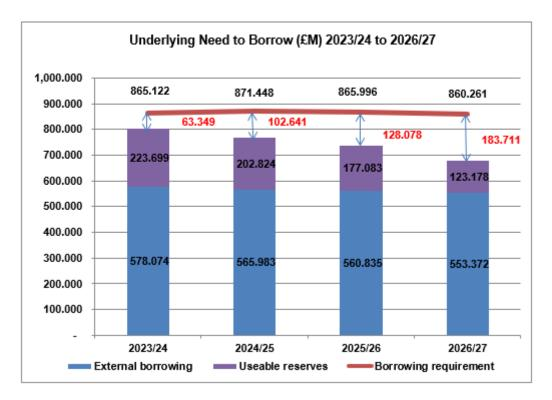
3 BORROWING STRATEGY

- 3.1 The capital expenditure plans set out in section 2 provide details of the capital activity across Council services and more detailed information can be found within the Capital Investment Strategy 2024/25.
- 3.2 The treasury management function will ensure that the Council's cash is organised in accordance with the relevant professional codes, so that sufficient cash is available to meet service activity and the plans included in the Capital Strategy. This will involve both the management of the cash flow and, where capital plans require, the organisation of appropriate borrowing facilities.
- 3.3 The Council's general policy objective is to ensure its level of debt is prudent, affordable and sustainable over the longer term. This requires the treasury function to keep financing costs to a minimum whilst addressing the key associated risks: interest rate risk and refinancing risk.
- 3.4 The indicator below compares the Council's expected borrowing position to its underlying borrowing need (referred to as the Borrowing CFR), to identify the extent to which the Council is under or over-borrowed. This excludes other long-term liabilities since each arrangement contains its own borrowing facility, therefore the Council is not required to borrow separately.

	2023/24 (£M)	2024/25 (£M)	2025/26 (£M)	2026/27 (£M)
Borrowing CFR	865.122	871.448	865.996	860.261
Gross Borrowing	(578.074)	(565.983)	(560.835)	(553.372)
Under-Borrowed Position	287.048	305.465	305.161	306.889
Support from Usable Reserves	(223.699)	(202.824)	(177.083)	(123.178)
External Borrowing Requirement	63.349	102.641	128.078	183.711

Table 3 – Gross Borrowing and the Capital Financing Requirement

- 3.5 As shown above, the Authority is currently maintaining an under-borrowed position. This means that the Borrowing CFR has not been fully funded with loan debt as cash supporting the Authority's reserves, balances and cash flow has been used as a temporary measure (also referred to as internal borrowing). By utilising the cash supporting these resources temporarily, the Council has the option to defer long-term borrowing until the related spending commitments occur. Whilst this is a cost-effective position, it is one that needs to be actively monitored and managed considering the Council's planned capital investment and the prevailing economic climate.
- 3.6 As illustrated by the following chart, the Council's underlying need to borrow for capital purposes (represented by the blue arrows) based on current forecasts is estimated at £184M over the period:



Debt Rescheduling

- 3.7 The Council entered into 'Lender Option Borrower Option' (LOBO) loan agreements in 2003 and 2004, like many other local authorities at that time as they were a cheaper option than borrowing from the Public Works Loans Board (PWLB). LOBOs provide the option for both parties to reconsider the loan at pre-defined periods. If the interest rate is increased, the borrower (the Council) has the option to continue at the new rate or repay the loan.
- 3.8 The use of LOBOs by local authorities has been criticised in the past due to the variable rate structure and the risk that the loans could tie the borrower into higher rates in future. However, despite this negative reputation Councils have so far benefited from LOBO deals as, until recently, interest rates have only fallen.
- 3.9 During 2023/24 debt rescheduling opportunities increased due to market conditions and the rising interest rate environment. The Council took a proactive approach and explored a number of options, including the repayment of the LOBO loans, to rebalance the debt portfolio and provide more certainty. Exiting these loans early would also help to de-risk the investment portfolio by reducing cash balances, thereby reducing exposure to credit and counterparty risk.
- 3.10 Options were discussed at Treasury Management Panel and officers worked with its Treasury Management Advisers, LINK Group, to negotiate the repayment of £55M of outstanding LOBO loans. This repayment was on the basis of using existing cash balances and delaying further long-term borrowing. The repayment has generated in the region of £10M in long-term savings over the remaining lifetime of the LOBO loans (32 years).

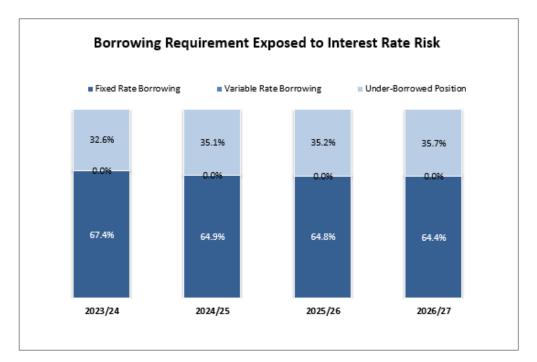
Interest Rate Risk

3.11 Interest rates are a key driver of treasury management activities and as such, the Council has appointed LINK Group as its treasury advisor and part of their service is to assist the Council to formulate a view on interest rates. As shown below, the latest forecast (as at 7th November 2023) is that the Bank Rate has reached its peak of 5.25%, with a first cut to 5% in Q3 2024 to be followed by further rate cuts through 2024 and 2025. As there are so many variables at this time, caution must be exercised in respect of all interest rate forecasts.

Table 4 - Latest Interest Rate Projections (provided by LINK Group as at 07.11.23)

	Latest	Mar-24	Sep-24	Mar-25	Sep-25	Mar-26
UK Bank Rate	5.25%	5.25%	5.00%	4.00%	3.25%	3.00%
PWLB Certainty Rate (50 Years)	5.30%	5.10%	4.70%	4.30%	4.00%	3.90%

- 3.12 Interest rate risk is the risk of an adverse movement in interest rates which leads to a rise in borrowing costs or lost opportunity costs. The Council measures this risk against its temporary and variable rate borrowing and any requirement which has yet to be financed (i.e. its under-borrowed position).
- 3.13 The Director of Finance has previously advised that a target of 70% fixed rate borrowing be maintained in order to manage risk and provide cost certainty, and the Authority has been working to this target over several years whilst interest rates have remained low.
- 3.14 Current fixed rate borrowing (forecast to 31 March 2024) is 67.4% as shown in the graph below. As outlined at paragraphs 3.7 to 3.10, the Council repaid £55M of variable rate LOBO loans during 2023/24 and as a result, the Authority's remaining long-term debt (£578M) consists entirely of fixed rate loans. The under-borrowed position accounts for 32.6% of the borrowing requirement as at 31 March 2024.



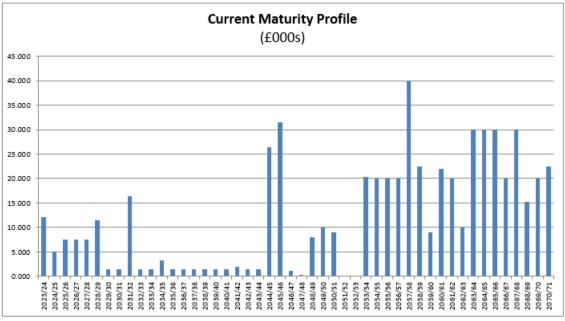
- 3.15 The graph shows that based on current capital programme spend forecasts, should no further fixed rate borrowing be undertaken, 35.7% of the Authority's borrowing requirement will be exposed to interest rate risk by 2026/27. If the Council were to continue to meet the 70% fixed rate borrowing target, this would require in the region of £50M of debt to be secured in additional fixed rate loans over the period to 2026/27.
- 3.16 As borrowing costs are at their highest since 2008, it is not considered prudent to undertake additional borrowing unless it is deemed essential. The recommended strategy is to hold off further long-term borrowing and closely monitor the profile of capital spend and funding requirements over the planning period. Temporary reserves and balances can be utilised in lieu of external borrowing until a time when rates begin to fall from their current high levels as forecast in Table 4 above. This prudent approach allows flexibility to use the under borrowed position to minimise costs and defer long-term borrowing until it becomes less expensive.
- 3.17 Remaining within a 65% to 70% fixed rate bracket over the planning period is considered the most cost-effective approach in light of the current forecasts for interest rates and wider economic climate. Interest rates in financial markets will continue to be closely monitored by officers to manage risks and caution will be adopted with the 2024/25 treasury operations. The Director of Finance will adopt a pragmatic approach to changing circumstances:
 - If it was felt there was a significant risk of a sharp FALL in borrowing rates, then borrowing will be postponed until rates have fallen and it becomes less expensive to borrow. In the interim, internal resources can be temporarily used to support cashflow in lieu of external borrowing; or
 - If it was felt that there was a significant risk of a much sharper RISE in borrowing rates than currently forecast, fixed rate funding will be secured earlier than planned whilst interest rates are lower than they are projected to be in the next few years; and
 - Any decisions will be reported to the Treasury Management Panel at the next available opportunity.
- 3.18 Should the Council require external funding, the following options are available for consideration:
 - **PWLB borrowing** the Council has access to long-term PWLB funding at the 'Certainty Rate' (providing loans at 0.2% below the usual rate). The latest forecasts (at table 4) show a gradual decline in PWLB rates during the forecast period to March 2026. Officers will continue to closely monitor long-term PWLB rates and assess opportunities for securing long-term funding at attractive rates based on the approach at paragraph 3.17.
 - Local authority loans the Council may be able to borrow from other local authorities for periods of up to 3 years, which would provide additional budget certainty over the term whilst providing a saving against current long-term PWLB rates. This would be carried out in small tranches to minimise

the cost of carry and mitigate credit risk. Opportunities for inter-authority lending are assessed by treasury officers on an ongoing basis.

- **Deferred loans** the Council may be able to access long-term, fixed rate funding from financial institutions such as banks, insurance companies and pension funds on a deferred drawdown basis. Whilst they may no longer be cheaper than the PWLB, deferred loans can provide protection from interest rate risk without the additional cost of carry and credit risk. However, as the forecast is for borrowing rates to decrease over next 2 to 3 years (table 4) it may not be advantageous at present to lock into a forward borrowing rate.
- The Municipal Bonds Agency (MBA) the MBA was established in 2014 with the intention of providing an alternative source of funding to the PWLB. Barnsley has been a leading authority in promoting the MBA and has committed to the next bond issue subject to 'due diligence' tests. Officers are monitoring the situation and any updates on the MBA bond launch will be reported.

Refinancing Risk

- 3.19 This is risk of refinancing debt on unfavourable terms, due to either a lack of availability of replacement financing or an increase in interest rates. The Council measures this risk against the maturity profile on long and short-term borrowing.
- 3.20 To protect the Council from refinancing risk, officers will operate within the maturity limits set out in Appendix C, which typically* allow for up to £70M of maturing loans (on average) in any given year £50M General Fund and £20M HRA. As shown below the Council has a balanced maturity profile which is currently well within this limit:



* With an additional allowance for temporary borrowing

3.21 If the Council does undertake borrowing, the recommendation is to borrow in small tranches to spread refinancing risk and to allow officers to invest the cash safely whilst it becomes required to meet the Council's spending commitments.

4 ANNUAL INVESTMENT STRATEGY

CONTEXT

- 4.1 The Council's general policy objective is to invest its surplus funds prudently, which involves managing a variety of risks as outlined later in this section. The Authority's investment priorities (in order) are as follows:
 - the security of capital;
 - the liquidity of investments, and
 - optimum yield commensurate with the above
- 4.2 The Department of Levelling Up, Housing and Communities (DLUHC) and CIPFA have extended the meaning of 'investments' to include both financial and non-financial investments. This report deals solely with treasury (financial) investments, as managed by the treasury management function. Non-financial investments, essentially the purchase of income yielding assets, are covered in the Capital Strategy.
- 4.3 The borrowing of monies purely to invest or on-lend and make a return is considered unlawful. As such the Council will not engage in such activity and as per table 3 (paragraph 3.4) will keep external borrowing beneath the CFR.

<u>STRATEGY</u>

- 4.4 The Treasury Management function manages cash flow generated balances and ensures the Council has the ability to meet spending commitments as they fall due. Within this context, the Council's investment strategy will be to:
 - Invest any temporary surplus cash in secure products and counterparties in order to minimise the risk of loss;
 - Maintain an appropriate balance of liquid funds to ensure that sufficient cash is available when needed; and
 - Within this context, seek to optimise performance in terms of yield.
- 4.5 The guidance from DLUHC and CIPFA places a high priority on the management of risk. Since cash balances generally result from reserves and balances, it is paramount to ensure adequate security of the sums invested, as a loss of principal will in effect result in a loss to the General Fund.
- 4.6 The Council has a low-risk appetite in terms of the investment of surplus cash balances and has adopted a prudent approach to managing investment risk. Further details of the associated risks are provided below:

Credit and Counterparty Risk (Security)

4.7 This is the risk of a third party being unable to meet its contractual obligations to the Council, which put simply is the risk of default on any principal or interest payable. This would clearly have a detrimental impact on the Council's resources.

- 4.8 In order to mitigate this risk, the Council maintains a list of approved counterparties and investment limits based on the creditworthiness service provided by LINK Group (further details are available on request). This approach combines the credit ratings assigned by the three main rating agencies (Fitch, Moody's and Standard and Poor's) with a range of market factors to provide a suggested duration for investments, including:
 - Credit 'watches' and 'outlooks' from the main rating agencies;
 - Credit Default Swap (CDS) spreads to give early warning of likely changes in credit ratings; and
 - Sovereign ratings to select counterparties from only the most creditworthy countries.

Institution	Minimum Long-Term Rating (Fitch or Equivalent)	Maximum Amount	Maximum Duration
UK Government	AA-	Unlimited	5 Years
Barclays Bank PLC (The Council's own bank)	A	£25M	Overnight*
	A+	£20M (£20M per group)	1 Year
Banks	A	£10M (£20M per group)	6 Months
	A-	£10M (£20M per group)	100 Days
Duilding Coninting	A	£10M	6 Months
Building Societies	A-	£10M	100 Days
Local Authorities	AA-**	£20M	2 Years
Money Market Funds (including VNAV)	AAA	£20M per fund	Overnight***

4.9 Members are asked to approve the investment counterparties and limits below:

*For liquidity purposes cash is placed with the Council's own bank (Barclays Bank PLC) on an overnight basis only.

** Not all Local Authorities are separately rated, but they are deemed to be in line with the UK Government reflecting the likelihood of intervention in the event of severe financial difficulty.

*** Money Market Funds may be invested for longer periods than overnight, however funds can be withdrawn daily if required.

- 4.10 It should be noted that local authority creditworthiness is an ongoing issue, particularly in light of recent volatility within the economy and several local authorities issuing Section 114 Notices. Whilst there are no issues foreseen from a credit perspective (there are regulations in place to avoid local authorities going bankrupt), officers recognise the reputational risk associated with such investments and will take this into consideration when deciding where to invest the Council's surplus cash.
- 4.11 In addition to the use of credit ratings, the Council will be advised of information in movements in CDS and other market data on a weekly basis, which will be used to inform the amount and duration of new investments. If a downgrade results in the counterparty / investment scheme no longer meeting the Council's minimum criteria (e.g. a credit rating below A-), it will be withdrawn

from the approved list immediately and any outstanding investments not reinvested at maturity.

4.12 Members are also asked to approve the limits in the following table which consider the Council's total exposure to loans, non-specified investments and foreign countries. These limits are designed to protect the Council from undue credit / counterparty risk and are additional to those set out in paragraph 4.9:

Туре	Maximum Amount	Comments
Total loans or investments with unrated entities / entities rated below A-	£20M	This limits the overall amount that can be invested with entities without credit ratings or those with credit ratings below A- and covers any loans awarded to / shares held in local businesses.
Total long-term investments	£20M	This limits the overall amount that can be invested for longer than 12 months and covers any investments with the UK Government or other local authorities.
Total non-specified investments	£40M	The total of the two limits above.
Total investments with institutions domiciled in foreign countries	£50M	This limits the overall amount that can be invested with institutions from outside the UK and is subject to a minimum sovereign credit rating of AA

4.13 The process for approving such investments is detailed in Treasury Management Practice Document 5: Organisation, Clarity and Segregation of Responsibilities and Dealing Arrangements, which requires prior authorisation from the Head of Financial Services and Deputy S151 Officer.

Price Risk (Security)

4.14 This is the risk of a reduction in value of funds invested, due to an adverse change in market conditions. Due to the low-risk strategy that the Council has adopted, the risk of credit loss in relation to its treasury investments is deemed low / immaterial (therefore no impact on the general fund), however officers will continue to monitor this position on a regular basis to identify any potential risks.

Legal and Regulatory Risk (Security)

- 4.15 This is the risk that the Council or an organisation which it is undertaking treasury management activities with, fails to act in accordance with its legal powers or regulatory requirements, causing reputational damage and / or resulting in financial loss.
- 4.16 In order to mitigate this risk, the Council adopts the recommendations of the statutory guidance and receives professional advice from its Treasury

Management advisers (LINK Group). Officers attend regular training updates to keep up to date with the latest developments and regulatory changes.

Liquidity Risk

- 4.17 This is the risk that cash is not available when needed to meet the Council's spending commitments, causing reputational damage, compromising service objectives and potentially leading to additional unbudgeted costs.
- 4.18 In line with the DLUHC investment advice on the liquidity of investments, the Council will aim to maintain an appropriate balance of liquid funds (i.e. the Barclays Flexible Interest-Bearing Current Account and Money Market Funds).
- 4.19 In accordance with the Council's low-risk appetite, the majority of investment maturities are to be kept relatively short i.e. for periods less than 12 months (further details in the table at paragraph 4.9). While most cash balances are required in order to manage fluctuations in cash flow, where cash sums can be identified that could be invested for longer periods, the value to be obtained from longer-term investments will be carefully assessed.

Yield

4.20 The pursuit of optimum returns is a secondary priority to security and liquidity. This is particularly important in a period of significant political and economic uncertainty and the Council continues to maintain a low-risk appetite for investments.

Diversification

- 4.21 Although the Council currently has a good spread of investment instruments, officers will continue to evaluate alternative investment options that meet the principles of security, liquidity and yield. Consideration will be given to alternative products and whether they are suitable for the investment portfolio. Proposals for new investment instruments will be taken to the Treasury Management Panel for discussion and where necessary, advice will be sought from LINK prior to making any investment decisions.
- 4.22 In addition to the core investment principles of security, liquidity and yield the Council will also seek to diversify investments to avoid concentration in specific banks, types of financial instrument, sovereign state etc. Consideration will also be given to the overall concentration of investments within each sector.
- 4.23 In order to diversify a portfolio largely invested in cash, investments will be placed with approved counterparties over a range of maturity periods. Maximum investment levels are set to ensure prudent diversification is achieved and these, together with minimum ratings and cash limits, are shown in the table at paragraph 4.9.

Environmental, Social and Governance (ESG) Considerations

- 4.24 In September 2019 Barnsley Cabinet declared a climate emergency to bring the effects of climate change to everyone's attention. Barnsley Council's existing Energy Strategy commits it to being zero carbon in its operations by 2040, with the aim of achieving this by 2035 or earlier if possible.
- 4.25 Changes to the CIPFA TM Code 2021 include ESG investment considerations which should be incorporated into the Council's treasury management practices and procedures. This is a developing area and the measurement of ESG considerations is more widely used in equity and bond markets rather than for short-term cash deposits that the Council uses.
- 4.26 Where possible, treasury officers will consider ESG investment options which are consistent with the Council's own environmental and climate change policies although it is recognised that this is currently difficult. Further information on this matter will be provided once it becomes available and any updates to the Annual Investment Strategy will be made as necessary.

Berneslai Homes

4.27 The funds of Berneslai Homes continue to be ring fenced in a segregated Barclays account, with clear separation from Council funds. Officers of the Council are responsible for the management of Berneslai Homes' cash balances, and the account is run in accordance with Treasury Management best practice and the effective management of risk.

TREASURY MANAGEMENT POLICY STATEMENT 2024/25

1 Introduction & Background

- 1.1 The Treasury Management Code of Practice requires local authorities to produce a Treasury Management Policy and Strategy Statement on an annual basis.
- 1.2 The Council adopted the original CIPFA Code of Practice on 13th February 2002, and this resolution is carried through to the revised codes. Therefore, the Treasury Policy Statement for 2024/25 has been prepared in compliance with the latest Code which was published by CIPFA in December 2021.
- 1.3 The Council will create and maintain the following key documents in accordance with the revised Code of Practice and other relevant guidance:
 - The Treasury Management Policy Statement, outlining the key objectives of its Treasury Management activities;
 - The Treasury Management Strategy Statement including the Annual Investment Strategy setting out the specific expected Treasury Management activities for the forthcoming financial year;
 - Treasury Management Practices (TMPs) setting out the manner in which the Council will seek to achieve its objectives, and prescribing how it will manage and control those activities;
 - Prudential and Treasury Indicators as prescribed within the Prudential and Treasury Management Codes, and
 - The Capital Investment Strategy which sets the framework for all aspects of the Council's capital and investment expenditure including prioritisation, governance, planning, outcomes, management, funding and monitoring.
- 1.4 The Council will receive reports on its Treasury Management activities, including as a minimum, an annual strategy for the forthcoming year, an annual report after year end and interim quarterly reports.
- 1.5 The Council delegates responsibility for the implementation and monitoring of its Treasury Management policies and practices and for the execution and administration of Treasury Management decisions to the Section 151 Officer, who will act in accordance with the Council's Policy Statement and the CIPFA Treasury Management Code.
- 1.6 The Council nominates the Treasury Management Panel and the Audit Committee as being responsible for ensuring the effective scrutiny of the Treasury Management Strategy and Policies.
- 1.7 The Treasury Management Panel will meet on a quarterly basis (or as required) to monitor and review the Council's implementation of the Treasury Management Strategy and Policy. The Audit Committee will receive reports through which it will gain assurance regarding the effective implementation of the Strategy and Policy.

2. Policies and Objectives of Treasury Management Activities

2.1 The Council defines its Treasury Management activities as:

"the management of the organisation's borrowing, investments and cash flows, its banking, money market and capital market transactions; the effective control of the risks associated with those activities; and the pursuit of optimum performance consistent with those risks."

- 2.2 Approved activities of the Treasury Management operation cover:
 - Borrowing;
 - Lending;
 - Debt repayment and rescheduling;
 - Consideration, approval and use of new financial instruments and treasury management techniques;
 - Managing cash flow;
 - Banking activities;
 - Leasing, and
 - Managing the risk associated with the Council's Treasury Management activities.
- 2.3 The Council regards the successful identification, monitoring and control of risk to be the prime criteria by which the effectiveness of its Treasury Management activities will be measured. Accordingly, the analysis and reporting of Treasury Management activities will include their risk implications for the organisation.
- 2.4 The Council acknowledges that effective Treasury Management will provide support towards the achievement of its business and service objectives. It is therefore committed to the principles of achieving best value in Treasury Management, and to employing suitable performance measurement techniques, within the context of effective risk management.
- 2.5 The Council's borrowing will be affordable, sustainable and prudent and consideration will be given to the management of interest rate risk and refinancing risk. The Section 151 Officer has delegated powers to select the most appropriate form of capital financing (including leasing arrangements) from the approved sources. Both the source and type of borrowing should allow the Council transparency and control over its debt.
- 2.6 The Council will not borrow more than (or in advance of) it's needs purely in order to profit from the investment of the extra sums borrowed. Any decision to borrow in advance will be within the approved CFR estimates for the prescribed planning period. Moreover, future borrowing transactions will be considered carefully before they are undertaken to ensure that value for money can be demonstrated and that the Council can ensure the security of such funds. Borrowing in advance of need will only be undertaken when there is a clear business case for doing so.
- 2.7 The Council's primary objective in relation to investment remains the security of capital. The liquidity of the Council's investments and the yield earned remain important but secondary considerations.

2.8 The Annual Investment Strategy details the categories of investment the Council will invest in, maturity periods and criteria for selecting investment counterparties. Any revisions to these criteria will require Council approval.

3. Treasury Management Scheme of Delegation

Full Council

- Receiving and reviewing reports on treasury management policies, practices and activities, and
- Approval of the annual strategy.

Cabinet

- Approval of/amendments to the organisation's adopted clauses, treasury management policy statement and treasury management practices;
- Budget consideration and approval;
- Approval of the division of responsibilities; and
- Receiving and reviewing regular summary reports and acting on recommendations.

Treasury Management Panel / Audit Committee

- Approving the selection of external service providers and agreeing terms of appointment; and
- Reviewing the treasury management policy and procedures and making recommendations to the responsible body.

The S151 (responsible) officer

- Recommending clauses, treasury management policy/practices for approval, reviewing the same regularly, and monitoring compliance;
- Submitting regular treasury management policy reports;
- Submitting budgets and budget variations;
- Receiving and reviewing management information reports;
- Reviewing the performance of the treasury management function;
- Ensuring the adequacy of treasury management resources and skills, and the effective division of responsibilities within the treasury management function;
- Ensuring the adequacy of internal audit, and liaising with external audit;
- Implementing the treasury management strategy and policies in compliance with member approvals, and
- Recommending the appointment of external service providers.

4. Policies on the use of Derivatives

4.1 The general power of competence in Section 1 of the Localism Act 2011 removes much of the uncertainty over local authorities' use of financial derivatives. The CIPFA Code requires authorities to clearly detail their policy on the use of derivatives in the TMSS. The Council will only use derivatives where they can be clearly demonstrated to reduce the overall level of financial risk.

- 4.2 Derivatives may be arranged with any organisation that meets the Council's approved investment criteria.
- 4.3 The Council will only use derivatives after seeking a legal opinion and ensuring that officers have the appropriate training to effectively manage their use.

2024/25 MINIMUM REVENUE PROVISION (MRP) STATEMENT

The Authority is required to make a prudent provision for debt repayment known as the Minimum Revenue Provision (MRP). Guidance on MRP has been issued by the Secretary of State and local authorities are required to "have regard" to such Guidance under Section 21(1A) of the Local Government Act 2003. The four MRP options available are:

Option 1: Regulatory Method; Option 2: CFR Method; Option 3: Asset Life Method, and Option 4: Depreciation Method.

NB This does not preclude other prudent methods

MRP in 2024/25: Options 1 and 2 may only be used for General Fund supported expenditure. Methods of making prudent provision for General Fund self-financed expenditure include Options 3 and 4 (which may also be used for supported expenditure if the Authority chooses).

The MRP Statement is required to be submitted to the Authority before the start of the financial year for approval. Any revision of which must also be submitted to the Authority for approval. The Authority is recommended to approve the following statement:

- For capital expenditure incurred before 1st April 2008, MRP will be determined in accordance with Option 3;
- For supported capital expenditure incurred after 1st April 2008, MRP will be determined in accordance with Option 3;
- For non-supported (prudentially borrowed) capital expenditure incurred after 1st April 2008, MRP will be determined in accordance with Option 3;
- Within Option 3, MRP is permitted to be calculated in one of two ways equal instalments or on an annuity basis. The Authority has chosen to calculate MRP on an annuity basis, and
- MRP will normally commence in the financial year following the one in which expenditure is incurred. However, MRP Guidance permits local authorities to defer MRP until the financial year following the one in which the asset becomes operational. The Authority has chosen to employ this option for significant qualifying projects.

MRP in respect of on balance sheet leases will match the annual principal repayment for the associated deferred liability, which will produce an MRP charge comparable to that under Option 3, in that it will run over the life of the lease term.

Changes introduced by the revised (DLUHC) guidance on MRP mean that any charges made over the statutory minimum revenue provision (MRP) can, if needed, be reclaimed in later years if deemed necessary or prudent. In order to do so this policy must disclose the cumulative overpayment made each year. To date, the Authority has not made any voluntary repayments over and above the statutory MRP.

On occasion, where the Council incurs capital expenditure that relates to capital loans or capital disposals, which results in capital receipts being received, the Council's policy is to prudently reduce the Capital Financing Requirement by the value of those receipts in the year they are received. The Council then adjusts the ongoing statutory minimum revenue provision that relates to that capital expenditure, prospectively over the remainder of the policy, to ensure that no overprovision occurs and that the full amount is repaid. Therefore, there are no overpayments that can be reclaimed at any point in the future.

PRUDENTIAL AND TREASURY INDICATORS 2023/24 – 2026/27

Estimates of Capital Expenditure (General Fund and HRA)

This prudential indicator is a summary of the Council's capital expenditure plans, both those agreed previously, and those forming part of this budget cycle. Members are asked to approve the capital expenditure forecasts:

Capital Expenditure	2023/24 (£M)	2024/25 (£M)	2025/26 (£M)	2026/27 (£M)
General Fund	100.761	121.932	42.857	42.601
HRA	39.186	23.711	3.750	7.250
Other Long-Term Liabilities	-	-	-	-
Total	139.947	145.643	46.607	49.851

Estimates of Capital Financing Requirement (General Fund and HRA)

This indicator sets out the Council's CFR, which reflects the capital expenditure (both historic and planned) being funded from borrowing or other long-term liabilities (e.g. PFI schemes, finance leases). The Council is asked to approve the CFR projections below:

CFR	2023/24 (£M)	2024/25 (£M)	2025/26 (£M)	2026/27 (£M)
General Fund Borrowing	593.388	599.714	594.262	588.527
HRA Borrowing	271.734	271.734	271.734	271.734
Other Long-Term Liabilities	225.909	223.407	220.550	217.928
Total	1,091.031	1,094.855	1,086.546	1,078.189

The Operational Boundary (Overall)

This is the limit beyond which external debt is not normally expected to exceed, based on the Council's CFR (see above). The Council is asked to approve the limits set out below:

Operational Boundary (£M)	2023/24 (£M)	2024/25 (£M)	2025/26 (£M)	2026/27 (£M)
General Fund Debt	593.388	599.714	594.262	588.527
HRA Debt	271.734	271.734	271.734	271.734
Other Long-Term Liabilities	225.909	223.407	220.550	217.928
Total	1,091.031	1,094.855	1,086.546	1,078.189

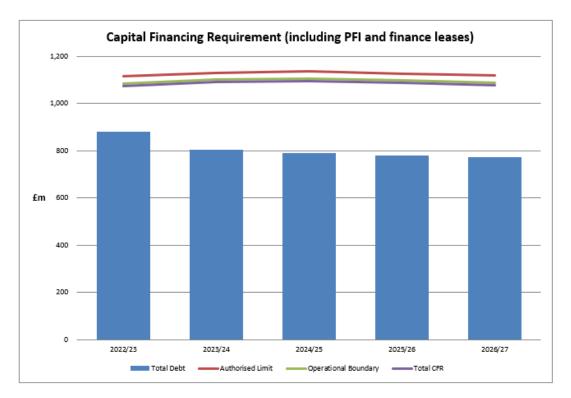
The Authorised Limit for External Debt (Overall)

A further key prudential indicator represents a control on the maximum level of borrowing. This represents a limit beyond which external debt is prohibited, and this limit needs to be set or revised by the full Council. It reflects the level of external debt which, while not desired, could be afforded in the short term, but is not sustainable in the longer term. The authorised limit has been set at £30M above the operational boundary (£20M General Fund and £10M HRA).

This is the statutory limit determined under section 3 (1) of the Local Government Act 2003. The Government retains an option to control either the total of all councils' plans, or those of a specific council, although this power has not yet been exercised. The Council is asked to approve the following authorised limit:

Authorised Limit (£M)	2023/24 (£M)	2024/25 (£M)	2025/26 (£M)	2026/27 (£M)
General Fund Debt	613.388	619.714	614.262	608.527
HRA Debt	281.734	281.734	281.734	281.734
Other Long-Term Liabilities	225.909	223.407	220.550	217.928
Total	1,121.031	1,124.855	1,116.546	1,108.189

From 1st April 2024, the Council is required to implement IFRS 16, replacing the previous accounting standard applied for leases. This standard removes the distinction between finance and operating leases which means that many of the Council's existing leases will now be brought onto the balance sheet, increasing the Council's CFR. Once analysis has been undertaken to identify the leases affected, the operational boundary and authorised limit will require adjustment to account for the increased CFR and any amendments to the Strategy will require approval by the Council mid-year.



Maturity Structure of Borrowing (General Fund and HRA)

These gross limits are set to reduce the Council's exposure to large, fixed rate sums falling due for refinancing and are required for upper and lower limits. The Council is asked to approve the following limits:

General Fund: Loan Maturity	y Structure (A	II Years)
	Lower	Upper
Under 12 months	0%	50%
12 months to 2 years	0%	25%
2 years to 5 years	0%	25%
5 years to 10 years	0%	40%
10 years to 20 years	0%	75%
20 years to 30 years	0%	75%
30 years to 40 years	0%	75%
40 years to 50 years	0%	75%
HRA: Loan Maturity	y Structure (A	II Years)
HRA: Loan Maturity	y Structure (A Lower	All Years) Upper
HRA: Loan Maturity Under 12 months		
	Lower	Upper
Under 12 months	Lower 0%	Upper 25%
Under 12 months 12 months to 2 years	Lower 0% 0%	Upper 25% 25%
Under 12 months 12 months to 2 years 2 years to 5 years	Lower 0% 0% 0%	Upper 25% 25% 25%
Under 12 months 12 months to 2 years 2 years to 5 years 5 years to 10 years	Lower 0% 0% 0% 0%	Upper 25% 25% 25% 40%
Under 12 months 12 months to 2 years 2 years to 5 years 5 years to 10 years 10 years to 20 years	Lower 0% 0% 0% 0%	Upper 25% 25% 25% 40% 75%

Maximum Principal Sums Invested for more than 365 Days (General Fund)

These limits are set in relation to the Council's liquidity requirements and to reduce the need for early sale of an investment and are based on the availability of funds after each year-end. The Council is asked to approve the treasury indicator and limit:

(£M)	2023/24	2024/25	2025/26	2026/27
Principal Sums Invested >365 Days	20.000	20.000	20.000	20.000

Ratio of Financing Costs to Net Revenue Streams (General Fund and HRA)

This indicator identifies the estimated trend in the cost of capital (borrowing and other long-term liabilities) against the Council's net revenue streams.

Ratio of Financing Costs to Net Revenue Streams (%)	2023/24 Estimate	2024/25 Estimate	2025/26 Estimate	2026/27 Estimate
GF	18.27%	17.03%	17.52%	17.57%
HRA	37.09%	36.90%	41.45%	41.28%

DEFINITION OF TERMS

Treasury Management refers to the management of the organisation's borrowing, investments and cash flows, its banking, money market and capital market transactions; the effective control of the risks associated with those activities; and the pursuit of optimum performance consistent with those risks.

CIPFA is the Chartered Institute of Public Finance and Accountancy - the leading accountancy body for the public services providing education and training in accountancy and financial management.

DLUHC is the Department for Levelling Up, Housing and Communities (formerly the MHCLG - Ministry of Housing, Communities and Local Government) - a ministerial department responsible for UK Government policy on housing and public services.

MRP refers to the Minimum Revenue Provision - a statutory annual charge to the revenue account for the repayment of debt (as measured by the Capital Financing Requirement).

Capital Financing Requirement (CFR) represents the authority's underlying indebtedness for capital purposes, based on historic capital expenditure which hasn't yet been financed (e.g. from grants, capital receipts or revenue contributions).

Debt refers to the sum of borrowing and other long-term liabilities.

Other Long-Term Liabilities mean the liabilities outstanding under credit arrangements (e.g. PFI contracts or finance leases).

Internal Borrowing / Under-Borrowed refers to the temporary use of cash resources (e.g. reserves earmarked for future capital expenditure or grants received in advance of expenditure) to avoid borrowing immediately, which seeks to reduce investment counterparty risk and create a short-term budget saving. The Council will replace these cash resources with external borrowing as these spending commitments occur.

Specified Investments are short-term investments (i.e. less than 12 months) denominated in pounds sterling with a high credit quality.

Non-Specified Investments refers to any financial investments (excluding loans) that do not meet the criteria to be treated as a specified investment.

Investments in Foreign Countries refer to investments placed with counterparties from countries outside the UK (subject to a minimum sovereign rating of AA-).

BARNSLEY METROPOLITAN BOROUGH COUNCIL

FEES AND CHARGES 2024/25

1. **Purpose of the report**

1.1 The purpose of this report is to outline the council's proposed 2024/25 fees and charges which are an integral part of the 2024/25 budget process.

2. <u>Recommendation</u>

It is recommended that Cabinet:

- 2.1 Approve the new and existing fees and charges set out in Appendix 1 for implementation from 1 April 2024 or later in 2024/25 as applicable.
- 2.2 Note that additional reports will be submitted during the year if any further amendments to fees and charges are required.
- 2.3 Note the council's Commercial Strategy, Fees & Charges policy, and Income Generation Strategy in relation to fee implementation.

3. Introduction & Background

Work Undertaken on Fees & Charges

- 3.1 The council is continuing to face unprecedented financial pressures/challenges due to the current socio-economic climate; pay, utilities, fuel and material costs have all risen expediently, with the Consumer Price Index at 6.7% in September 2023. All of this, and the potential effects to the public and other Barnsley Council stakeholders, has been considered in the review work carried out to determine proposed fees and charges for 2024/25.
- 3.2 All fees and charges for 2024/25 have been proposed in the light of the council's Fees & Charges Policy, which is included at Appendix 2. This provides a corporate framework within which all decisions on implementation and/or changes to the levels of fees and charges are considered and approved.
- 3.3 It should be noted that there may be further changes to fees and charges to be finalised as part of a wider consideration of individual service transformation plans.

Fees & Charges Policy

- 3.4 A significant element of the council's activity is underpinned by income generated through a variety of fees and charges made in relation to such activities.
- 3.5 Whilst being an important element of the overall financing of the council's services and activities, fees and charges can also have an important role in other areas such as:

- > Demonstrating the value of a service
- Discouraging abuse of a service
- > Strengthening service and corporate objectives; and
- Promoting and encouraging access to services.
- 3.6 Therefore, as well as ensuring that fees and charges are in line with council objectives, it is also sound practice to ensure that the impact on service users of any change in fees and charges is appropriately evidenced. The objectives of any charging policy should also be clearly communicated to the public who should have the opportunity to hold the council to account.

Commercial Strategy/Income Generation Strategy

- 3.7 The overriding principle is to ensure that the council's fees and charges are set within a value for money context where financial, performance, access and equality issues are considered fully and appropriately, and decisions are taken in a transparent and balanced way.
- 3.8 To aid delivery of this, the council has in place an overarching Commercial Strategy and an Income Generation Strategy, which sits below the Commercial Strategy and addresses income generation opportunities. These focus on the following themes:
 - Developing a **commercial culture**.
 - Ensuring that we demonstrate Value for Money across all activities.
 - Effective commissioning, procurement, and contract management.
 - Identifying and developing innovative ways to **maximise income** generation.
 - Effective commercial governance arrangements.
 - **Support consistency** across the council in its approach to income generation and commercial opportunities, including marketing, setting prices, and collecting fees and charges.
 - Aim towards achieving **full cost recovery** where it is appropriate to do so and to **develop a standard approach to charging.**
- 3.9 The Commercial Strategy (Appendix 3) is a key document in enabling the council to adapt to an ever-changing marketplace and sets the framework for helping it to seek out new opportunities. This will support us to achieve our commercial aspirations but also potentially help deliver much needed additional income. We will seek to achieve this by:
 - Identifying and implementing opportunities for cross selling our services providing our customers with the ability to buy bundles of products.
 - Working collaboratively with other local authorities where significant commercial opportunities exist.

- Horizon scanning the marketplace to seek out and secure new commercial opportunities.
- Setting discretionary fees and charges in markets where flexibility is required.
- 3.10 With the above in mind, a full review of all existing charges has been undertaken by respective business units. New opportunities have also been considered and reviewed. The outcome of these reviews is presented in sections 4 and 5 below, with full details of all charges at Appendix 1 to this report.

4. Existing Fees and Charges

4.1 All relevant service areas have undertaken a full review of the current fees and charges under their respective remits. The following changes to existing fees and charges are proposed based on a fundamental value for money review of the existing service provision and current charges being made.

Service	Basis of changes proposed
Property Services	Property services includes a wide range of fees and charges at various rates due to the size of the asset portfolio and unique circumstances of each asset. The various charges are specific to an asset and are to be considered as part of Barnsley Council's Asset Management Strategy on which detailed work is ongoing.
Learning & Skills	CPI applied; SYMCA control funding governance and fees are to come into policy September 2024.
Building Control	Proposed to increase fees based on rounded CPI (net of VAT) where applicable, with consideration given to associated construction costs and the market conditions, however, where this is not the case reasons are identified on Appendix 1.
Music Service	Increases are proposed in line with market intelligence and based on rounded CPI where applicable.
Development Management	Increases either in line with other local authorities, as per national guidelines or based on rounded CPI where applicable.
District Markets	District market rent charges increased in line with CPI and rounded appropriately where necessary.
Commercial Space Management	No change in pricing policy for existing fees as relatively new charges.
Museums & Heritage Centres/Arts & Events	Fees based on market intelligence, benchmarking, and CPI considerations. Scalable charges are appropriate to allow for bespoke quotes. Car parking at Cannon Hall and Worsbro Mill not considered for this review of fees, therefore no changes proposed as charges are due to be reviewed as part of the upcoming car parking strategy, which is yet to be concluded. A separate report will be tabled.
Gypsy & Traveller Sites	7.7% increase to match social housing (HRA) rents

Waste	Review of fees based on market intelligence,
	benchmarking, and CPI considerations.
Neighbourhood Services	Operation of the allotments is under review therefore no rent increases planned until this is
	completed. Other fees individually priced and
	increases consider CPI.
Stores/Depot	Review of fees based on market intelligence,
	benchmarking, and CPI considerations. Price on application model used where appropriate to allow
	for market changes and seasonality. Sub soil/stone
	(mixed) tipping reviewed to increase by 56%
	(£4.50) in cost per tonne due to a need to restrict
	type of material that comes in and reduce volume,
	however, this is still cheaper than private sector.
Engineers	Increases to prices are derived from a combination of CPI consideration, market knowledge and
	benchmarking. Dropped Crossing licence fee
	reviewed and decreased by 14% based on market
	intelligence; typically, the licence should be 3x the
	admin fee (admin plus 2 inspections).
Highways Licences, Permits &	Increases have been determined from a
Services	combination of CPI, market knowledge and
Traffic Signals	benchmarking. Increases to prices are derived from a combination
	of CPI consideration, market knowledge and
	benchmarking.
Car Parking	No change has occurred to current pricing; it
	should be noted that a full review of car parking
	charging is ongoing and a future report from the
	service will inform the strategic direction of the service and approach to fee-setting. EV charging
	fees, missed from last year's report, have been
	added to Appendix 1 for 2024/25.
Pest Control & Drainage	Review of fees based on market intelligence and
	CPI considerations. Price on application model
Charta	used where appropriate.
Sports	Review of fees based on market intelligence and CPI considerations.
Bereavement Services	Review of fees based on market intelligence
	(c7.5% increase) and CPI considerations. Some
	new fees introduced for 2024/25.
Parks Services	Review of fees based on market intelligence and
Adult Assessment & Care	CPI considerations.
Adult Assessment & Care Management	Some fees determined individually (means-tested) or determined by government therefore cannot be
	increased. Review of Assisted Living Technology
	charges has led to an increase by CPI across the
	board.
Education, Early Start	All education welfare and governance/clerking fees
Provision & Safeguarding	are charges to schools who will not receive a CPI
	increase in their 2024/25 allocation, instead seeing an average increase of 2% in funding. Based on
	this and market intelligence, an increase of 3% is
	deemed more appropriate. Appeal fees are
	currently under review, pending approval. Outdoor
	education fees are negotiated individually with
	schools.

Environmental & Trading Standards	Review of fees based on CPI considerations where applicable; some fees are statutory and set by government, some determined on a case-by-case basis.
Animal Welfare	Review of fees based on CPI considerations where applicable; some fees are statutory and set by government, some determined on a case-by-case basis or through contractual terms.
Registrars Marriages &	Review of fees based on market intelligence,
Ceremonies	benchmarking, and CPI considerations. New
	charges introduced as outlined in 5.2 of this report.
DBS Checks/Human	Review of fees based on market intelligence,
Resources/Performance	benchmarking, and CPI considerations. Some fees
Services	determined on an individual basis. Taxi driver DBS
	fees are to be reviewed outside of this exercise by
	the service.

- 4.2 As stated in 4.1 all other relevant fees and charges have also been reviewed and have either increased in line with inflation (rounded to nearest appropriate measurement), or no changes have been made (e.g., where the charges are set by statute).
- 4.3 It should be noted that inflation is volatile, and the current socio-economic climate may result in fees and charges being reviewed at more regular intervals than in previous financial years when the fiscal climate was more sedate.
- 4.4 In accordance with the overall review of all fees and charges, it is recommended that the schedule of existing fees and charges as set out in Appendix 1 are implemented from 1 April 2024 or later in 2024/25 as applicable.

5. New Fees and Charges

5.1 In line with the council's Commercial Strategy, a review of all new opportunities available to the council, for which a charge can be levied in accordance with the council's policy, has been undertaken.

Charge	Basis of charges
Commercial Waste	New charging opportunity identified to reflect an increase in demand/requests – replacement of Duty of Care Notice.
Residential Waste	New charging opportunity identified for an additional grey bin, therefore bringing charging in line with other neighbouring councils.
Highways Permits	New charging opportunity identified for additional USRNs on the same Temporary Traffic Regulation Order, and variation to an existing Temporary Traffic Regulation Order – this applies to both planned and special events.

5.2 This review has identified the following new proposed fees and charges:

Bereavement Services	New charging opportunities identified as per Transformation proposals. These are: transfer of ownership, record searches, removal of headstone, and refurbishment of marble plaque.
Registrars, Marriages & Ceremonies	New charges introduced to provide more options and flexibility; charges are based upon market intelligence and benchmarking with neighbouring authorities.

5.3 It is recommended that these are implemented from 1 April 2024 as set out in Appendix 1 to this report.

FEES & CHARGES PROPOSALS FOR 2024/25 APPENDIX 1

Fee	/ Charge description	Income type - (Statutory or Discretionary)	Basis of charge	Charge for 2024/
	ROWTH AND SUSTAINABILITY	Discretionary)	Dasis of charge	Charge for 2024
	SENERATION & CULTURE OPERTY SERVICES			
				Various rates, priced
L	and and Building Rent; Maintenance, Service Charges	Discretionary	Market Value	market rates as contrac expire and are renew
c	Sarage rent	Discretionary	per site	Various rates, priced market rates as contrac expire and are renew
	RNING AND SKILLS Fuition / course fees			
	Nith SYMCA public subsidy	Discretionary	Per tuition	£3.
		-		
ľ	Without SYMCA public subsidy	Discretionary	Per tuition	£6.
V	Nith SYMCA public subsidy - in receipt of eligible means tested benefit	Discretionary	Per tuition	£1.
V	Nithout SYMCA public subsidy - in receipt of eligible means tested benefit	Discretionary	Per tuition	£3.
E	LDING CONTROL Building regulation application charges			
	New housing 1 Dwelling	Statutory	1 Dwelling	6666
1	2 Dwelling	Statutory Statutory	2 Dwelling	£666. £933.
	3 Dwelling	Statutory	3 Dwelling	£1,200. £1,441.
	4 Dwelling 5 Dwelling	Statutory Statutory	4 Dwelling 5 Dwelling	£1,441. £1,708.
	6 or more Dwellings	Statutory	6 or more Dwellings	Determined individua
	Sites containing one or more dwellings more than 300m2	Statutory	Varying number of dwellings	Determined individua
	Domestic building works	_		
1	Attached/detached garage or carport, i.e. 60m2	Statutory	Domestic Building Type	£266
1	Attached/detached garage or carport, 60-100m2	Statutory	Domestic Building	£350
		Chaduda m i	Type Domostic Ruilding	1330
1	Conversion of a garage to a habitable room(s)	Statutory	Domestic Building	£308
E	Extension – floor area up to 10m ²	Statutory	Domestic Building	£366
╞	Extension – floor area over 10m ² and up to 40m ²	Statutory	Type Domestic Building	
1		Statutory	Type	£516
E	Extension 40 - 60m ²	Statutory	Domestic Building	£616
+F	Extension 60 - 100m ²	Statutory	Type Domestic Building	
		-	Туре	£691
F	Replacement window/s & door/s to one property	Statutory	Domestic Building Type	£108
F	Replacement window/s & door/s to more than one property in the same	Statutory	Domestic Building	Determined individua
	ocality	Chatutan i	Type Domestic Building	Determined individua
1	Controlled domestic electrical work (not CPS)	Statutory	Type	£417
F	Renovation of a thermal element (non-structural)	Statutory	Domestic Building	£108
F	Renovation of a thermal element (structural)	Statutory	Type Domestic Building	0.100
		-	Туре	£183
	Any alterations to a dwelling consisting of the provision of one or more rooms n an existing roof space, including means of access	Statutory	Domestic Building Type	£516
14	Any alterations to a dwelling consistingof the provision of additional room(s)	Statutory	Domestic Building	0.110
ſ	or floor area in an existing roof space, not requiringnew means of access		Туре	£416
0	Other domestic work - estimated cost < £2,000	Statutory	Domestic Building	£166
	Other domestic work estimated cost £2,000 - £5,000	Statutory	Type Domestic Building	0050
		-	Туре	£258
10	Other domestic work estimated cost £5,000 - £25,000	Statutory	Domestic Building Type	£383
0	Other domestic work - estimated cost £25,000 - £50,000	Statutory	Domestic Building	£550
+	Other domestic work - estimated cost > £50,000	Statutory	Type Domestic Building	
		-	Туре	Determined individu
	Additional charge to above categories for electrical work not carried out by a registered 'Competent Person'	Statutory	Domestic Building	£300
	Multiple Works scheme	Statutory	Domestic Building	Determined individua
4	Non-domestic building works	Chatutan i	Type Domestic Building	Determined individua
ľ	Non-domestic building works	Statutory	Type	
h	nstallation of < 20 windows and doors	Statutory	Domestic Building	£266
1	nstallation of 20 - 50 windows and doors	Statutory	Type Domestic Building	
		-	Туре	Determined individua
10	Other non-domestic work - estimated cost < £5,000	Statutory	Domestic Building	£300
C	Other non-domestic work - estimated cost £5,000 - £10,000	Statutory	Domestic Building	£400
1	Other non-domestic work - estimated cost £10,000 - £25,000	Statutory	Type Domestic Building	
		-	Туре	£425
0	Other non-domestic work - estimated cost £25,000 - £50,000	Statutory	Non-domestic Building Type	£558
0	Other non-domestic work - estimated > £50,000	Statutory	Domestic Building	Determined individua
-	Regularisation Applications - unauthorised works	Statutory	Туре	20% uplift on the abo
		Statutory	All Building Types	identified char
	SIC SERVICE	Disorction	nor torm	
	nstrument Hire Theorynstrument Hire Aural	Discretionary Discretionary	per term per term	£19 £17
0	Contin Lessons per term	Discretionary	per term	£41
	Group Lessons per term 20 minute Individual Lessons per term	Discretionary Discretionary	per term per term	£57 £115
	30 minute Individual Lessons per term	Discretionary	per term	£115 £166
	Ensemble Rehearsal Charge	Discretionary	per session (minimum	£34
	Ensemble Performance Charge	Discretionary	10 per term) per member of staff	£34
۲	KS1 projects per year	Discretionary	per year	£1,380
	KS2 full year projects /ELOPMENT MANAGEMENT	Discretionary	per year	£895
	Planning Application Fees	Statutory	Per application	Various ra
A	Admin charge for refunding application fee prior to validation	Statutory	Per application	£55 or 20% of the origi
		-		fee (whichever is great
	Householder Enquiry Forms Minor Pre-application Advice	Discretionary Discretionary	Per enquiry Per enquiry	£75 £75
	Desidential and and the E-duallines	Discretionary	Per enquiry	£250
F	Residential pre-app - 1 to 5 dwellings Residential pre-app - 6 to 19 dwellings	Discretionary	Per enquiry	£800

Non	residential pre-app : 0 to 99sqm of additional floorspace residential pre-app : 99 to 500sqm of additional floorspace	Discretionary	Per enquiry Per enquiry	£300.0
	 residential pre-app: 500 - 4,999 sqm of additional floorspace residential pre app: 5,000 sqm + of additional floorspace 	Discretionary Discretionary	Per enquiry Per enquiry	£800.0 £1,600.0
	inge Of Use	Discretionary	Per enquiry	£200.0
	er pre-apps not within above categories	Discretionary	Per enquiry	30% of planning app fe or £1600.00 (whichever lowes
	ed Building & Conservation Area Advice 106 Legal Agreement Enquires	Discretionary Discretionary	Hourly Rate Hourly Rate	£150.0 £150.0
	nning Policy Evidence Based & Land Allocation Discussions	Discretionary	Hourly Rate	£150.0
Bar	rnsley Outdoor Market			
	h and Gazebo in Zone A - Regular Trader h and Gazebo in Zone B - Regular Trader	Discretionary Discretionary	Day Rate Day Rate	£18.0 £15.0
Pitcl	h and Gazebo - Casual Trader	Discretionary	Day Rate	£21.0
	le hire rnsley Glassworks Market	Discretionary Discretionary	Day Rate	£2.5
	I rental	Discretionary	Per annum per	£31.0
Café	é rental	Discretionary	Square Foot Per annum per	£37.2
	ket Kitchen Rental	Discretionary	Square Foot 10% or 15% of Turnover dependant	10% or 15% of Turnove
-			on Business type Per annum per	
-	ement storage	Discretionary	Square Foot Per annum per	£12.7
_	vice Charge	Discretionary	Square Foot	£13.0
	der car parking - Standard trader bay por Pitch Table Hire	Discretionary Discretionary	Per Bay per annum Per Day	£1,000.0 £50.0
Indo	oor Pitch Table Hire 2m x 4m (£8p/sqm)	Discretionary	Per Day	£68.0
-	CT MARKETS mbwell Market			
Pitcl	h 3m x 3m - Regular Trader	Discretionary	Day Rate	£14.0
	h and Gazebo - Regular Trader h 3m x 3m - Casual Trader	Discretionary Discretionary	Day Rate Day Rate	£18.0 £18.0
	h and Gazebo - Casual Trader	Discretionary	Day Rate	£21.5
Mar	yland Market ket Stall - Regular Trader	Discretionary	Day Rate	£13.0
Pitcl	h 3m x 3m - Regular Trader h and Gazebo - Regular Trader	Discretionary Discretionary	Day Rate Day Rate	£15.0 £18.0
Marl	ket Stall - Casual Trader	Discretionary	Day Rate	£16.0
	h 3m x 3m - Casual Trader h and Gazebo - Casual Trader	Discretionary Discretionary	Day Rate Day Rate	£18.0 £21.5
Gol	Idthorpe Market	Discretionary	Day Rate	
Tem	nporary Market Rate h 3m x 3m - Regular Trader	Discretionary Discretionary	Day Rate Day Rate	£10.5 £14.0
Pitcl	h and Gazebo - Regular Trader	Discretionary	Day Rate	£17.0
	h 3m x 3m - Casual Trader h and Gazebo - Casual Trader	Discretionary Discretionary	Day Rate Day Rate	£17.0 £20.5
Per	nistone Market			
	h 2m x 3m - Regular Trader h 3m x 3m - Regular Trader	Discretionary Discretionary	Day Rate Day Rate	£11.0 £14.0
	h 2m x 3m - Casual Trader h 3m x 3m - Casual Trader	Discretionary Discretionary	Day Rate Day Rate	£14.0 £17.5
Tabl	le hire	Discretionary	Day Rate	£2.5
Peni	istone - Community Building Hire istone - Commercial Building Hire	Discretionary Discretionary	1/2 day rate Day Rate	£53.5 £210.0
OMME	ERCIAL SPACE MANAGEMENT	Discretionary		
	nsley from 4m x 4m (£8 per sqm) icipal Towns from 3m x 3m (£8 per sqm)	Discretionary Discretionary	Day Rate Day Rate	£128.0 £72.0
Barr	nsley Roaming and Samples (up to 3 people)	Discretionary	Day Rate	£120.0
	cipal Towns Roaming and Samples (up to 3 people) y Leaflet Permit	Discretionary Discretionary	Day Rate Per Distributor	£65.0 £20.0
Mon	hthly Leaflet Permit	Discretionary	Per Distributor	£50.0
	nthly Leaflet Permit lacement for lost monthly permit	Discretionary Discretionary	Additional badge Per Distributor	£35.0 £20.0
Qua	arterly Leaflet Permit	Discretionary	Per Distributor	£90.0
	arterly Leaflet Permit lacement for lost quarterly permit	Discretionary Discretionary	Additional badge Per Distributor	£45.0 £20.0
	JMS AND HERITAGE CENTRES	Discretionary		
	nmission on Artists work sales	Discretionary	Commission on Artists work sales	40% + VA
	p per Gallery ler Room Hire Per Day	Discretionary	Per Dav	£200 - £50
	ler Room Hire Per hr within core hrs	Discretionary	Per Hour	£200 - £30 £60.0
Sad	ler Room Hire Per hr outside core hrs	Discretionary	Per Hour Outside Core Hours	£80.0
	ller Room Hire Charities - per day	Discretionary	Charity Full Day	£150 - £30
	ller Room Hire Charities Per Hour	Discretionary	Charity Per Hour Charity Per hr outside	£30.0
	ller Room Hire Per hr outside core hrs	Discretionary	core hrs	£35.0
	ller Room Hire Gallery Hire (2 hours)	Discretionary	Gallery Hire (2 hours)	£590.0
	ncer Wing Conference Hire	Discretionary	Per Day	£200 - £50
Spe	ncer Wing Conference Hire	Discretionary	Per Day within core hours	£60.0
Spe	ncer Wing Conference Hire	Discretionary	Per Hour outside core	£80.0
	ncer Wing Conference Hire	Discretionary	hours Charities full day	£150 - £30
Spe	ncer Wing Conference Hire	Discretionary	Charity per hour within core hours	£30.0
Spe	ncer Wing Conference Hire	Discretionary	Charities per hour	£35.0
· ·	erience Barnsley	,	outside core hours	
Hire	e of Learning Lab (office hours)	Discretionary	Per day Per hr	£240.0 £55 - £15
Hire	e of Learning Lab e of Learning Lab	Discretionary Discretionary	Charities -full day	£160.0
	e of Learning Lab	Discretionary	Per hr Dependent on length	£30 - £6
-	of galleries (evening function)	Discretionary	(from)	£650.0
	orian Wing orian Wing	Discretionary Discretionary	per day Per Hour	£200 - £50 £60.0
	orian Wing	Discretionary	Per Hour Outside	£80.0
	orian Wing	Discretionary	Core Hours Charities Per Day	£150 - £30
	orian Wing	Discretionary	Per Hour Charity within core hours	£30.0
Victo	orian Wing	Discretionary	Per Hour Charity	£35.0
	itor Centre Meeting Room		outside of core hours	
Priv	ate & Commercial Mon-Fri	Discretionary	Per day	£240.0
	Irity Per Day Hour	Discretionary Discretionary	Per day Per hour	£160.0 £60.0
	Hours Out of Core Hours	Discretionary	Per Hour Outside	£80.0
	Hour Charity	Discretionary	Core Hours Per hour	£30.0
Per	Hour Charity Out of Hours	Discretionary	Per Hour Outside Core Hours	£35.0
Per Wee	ekends and evenings			
Per Wee	-	Discretionary	All prices are Plus VAT All prices are Plus	£1250 - £150

Library Hire for ceremony	Discretionary	All prices are Plus VAT	£1300 - £1550
Ballroom Hire for private functions	Discretionary	All prices are Plus	£950 - £1700
Gallery Hire for functions	Discretionary	VAT For 2 hours	£590.00
Drink Functions (Spencer wing)	Discretionary	Per Hour	£110 - £330
Car Parking at Cannon Hall	Discretionary	up to 2 hours - cars and minibuses	£1.00
Car Parking	Discretionary	All day - cars and minibuses	£5.00
A se Decking	Discution		05.00
Car Parking Car Parking	Discretionary Discretionary	Coaches Motorcycles	£5.00 Free
Car Parking	Discretionary	Season Ticket	£125.00
Car Parking	Discretionary	(includes VAT) Land Hire per day	£1250 - £3000
Car Parking	Discretionary	per day per pitch	£50.00
-	-	(charities) per day per pitch	
Car Parking	Discretionary	(charities)	£25.00
Land hire for commercial marketing or photography use Walled Garden Exclusive use	Discretionary Discretionary	Land Hire per day 2 hours	£550 - £2200 £1050 - £3200
North Range Hire	Discretionary	Full day	£220 - £530
North Range Hire		Per Hour Within Core Hours	£60.00
North Range Hire	Discretionary	Per Hour Outside	£80.00
North Range Hire	Discretionary	Core Hours Charities full day	£150 - £300
North Range Hire		Charities per hour	£30.00
	Distriction	Within core hours Charities per hour	
North Range Hire Seminar Corridor Meeting Room	Discretionary	outside core hours Full day	£35.00 £85.00
	Discretionary Discretionary	Per Hour Outside	£85.00
Seminar Corridor Meeting Room	Discretionary	Core Hours	£20.00
Elsecar			
Building 21 - hire per hour weekdays	Discretionary	All prices are Plus VAT	£65 - £120
Building 21 - hire per hour weekdays (Charity)	Discretionary	All prices are Plus VAT	£35 - £75
Building 21 - hire all day	Discretionary	All prices are Plus	£550 - £4800
	Discretionary	VAT	2000 - 24000
Building 21 - Wedding Ceremony only	Discretionary	All prices are Plus VAT	£1600 - £2200
Building 21 - Wedding Ceremony and reception	Discretionary	All prices are Plus VAT	£2700 - £4800
Building 21 - Wedding reception only	Discretionary	All prices are Plus	£2200 - £4800
	-	VAT All prices are Plus	
Building 21 - kitchen and bar pitch hire (non wedding)	Discretionary	VAT	£55 - £110
Stage Hire	Discretionary	Per day	£270 - £420
Tiered seating	Discretionary	Per day	£270 - £550
Trestle tables Additional chairs(over 50)	Discretionary Discretionary	Per table Per chair	£5.00 £2.00
Marketing support packages	Discretionary	Per event	From £50
Crash barriers Pitch Fee (outdoors)	Discretionary Discretionary	Per barrier per day Per day per pitch	£22.00 £55.00
Pitch Fee (outdoors) Charity rate	Discretionary	Per day per pitch	£25.00
	Discution	Charity Rate All prices are Plus	0500.00
Hard based space outside	Discretionary	VAT	£530.00
Worsbro Mill Season Ticket (incl VAT)	Discretionary	Includes VAT	£125.00
Car Parking Car Parking	Discretionary	per hour	£1.00
Car Parking	Discretionary Discretionary	per day per day coaches	£3.00 £5.00
Land hire	Discretionary	Per day	£1250 - £3000
Pitch Pitch	Discretionary Discretionary	Charities Non-charities	£25.00 £50.00
Classroom Hire (per day) Classroom Hire (per day)	Discretionary Discretionary	Non-charities Charities	£65.00 £35.00
Archives	Discretionary	Chanties	200.00
Various copying, printing charges	Discretionary		£1.00 to £25.00
Bespoke digitisation orders (hourly rate) Commercial use of images or documents	Discretionary Discretionary	Hourly fee Various charges	£25.00 £140 - £500
Commercial use of exhibitions	Discretionary	Various charges	£80 - £200
Television - first broadcast	Discretionary	Plus VAT	£400.00
Television - for subsequent repeats	Discretionary	Plus VAT	£200.00
	Diamiti	Visits per class (full	····-
Visits per class (full day) Arts Award	Discretionary	day) Arts Award	£14.00
Visits per class (full day)	Discretionary	Visits per class (full day)	£280 (£210 for groups under 20
Visits per class (half day)	Discretionary	Visits per class (half	£160 (£125 for groups
	-	day) Use of Learning Lab	under 20)
Use of Learning Lab per hour	Discretionary	per hour Talks and Tours on	£35.00
Talks and Tours on Site	Discretionary	Site	£60-£110 £280 (£210 for groups
Outreach full day	Discretionary		under 20
Outreach half day	Discretionary		£160 (£125 for groups under 20
Virtual workshops	Discretionary	Loan Box Hiro 1/0	£70.00
Loan Box Hire per half term	Discretionary	Loan Box Hire 1/2 term	£60.00
PROFESSIONAL CONSULTANCY (CULTURE/LEISURE)	Discretionary	Per day + expenses (from)	From £350 per day
TS & EVENTS - Film Application to undertake filming	Discretionary	Per application	£45.00
Facilitation of clearance to film small production	Discretionary	Per application	£60.00
Facilitation of clearance to film medium production Facilitation of clearance to film large production	Discretionary Discretionary	Per application Per application	£75.00 £110.00
Facilitation of clearance to film major production	Discretionary	Per application Per application	£110.00 £140.00
ANSPORT	Discretionary	Based on size and	Variable
ANSPORT		scale of project	vandDie
Section 38 / section 278 Highways Act 1980 & Commuted Sums	Discretionary	1	
Section 38 / section 278 Highways Act 1980 & Commuted Sums	Discretionary	Per Landlord	£50.00
Section 38 / section 278 Highways Act 1980 & Commuted Sums USING Landlords Accreditation Scheme		Per Landlord	£50.00
Section 38 / section 278 Highways Act 1980 & Commuted Sums USING Landlords Accreditation Scheme Landlords with more than 1 property		Per Landlord	£50.00 £96.39

	Hire of caravans (Ings Road site etc)	Discretionary	per week - 28ft caravan	£86.6
	Hire of caravans (Ings Road site etc)	Discretionary	per week - 35ft caravan	£86.6
	VIRONMENT & TRANSPORT			
	Commercial waste collection Others			
	Zone B	Discretionary	Commercially	Commercially Sensitive
	Zone C charity a	Discretionary Discretionary	Sensitive Information -	Information - available or
	charity b charity c	Discretionary Discretionary	available on request	request
	charity d	Discretionary	Por Pin	6262.0
_	Paper & card recycling per bin Commercial Waste Bin delivery (admin fee)	Discretionary Discretionary	Per Bin Per Bin	£262.0 £31.0
	Bin delivery charges (admin fee) Standard Bulky Collection	Discretionary Discretionary	Per Bin up to 2 items	£31.0 £26.0
	1 to 2 items	Discretionary	each item above 2	£8.0
	Above 12 items	Discretionary	(up to 12) Above 12	Determined individual
	None standard Collection Additional none standard item	Discretionary Discretionary	Premium Upgrade Additional premium	£17.50 £10.00
-	Replacement of Duty of Care Notice	Discretionary	item Per notice	£10.0
_	Residential Waste	Discretionary		210.05
	Provision of 4 new bins to houses on new development	Discretionary	Per bin	£129.0
	Additional grey bin	Discretionary	Per bin	£43.0
NE	IGHBOURHOOD SERVICES			
	Allotment rent - with water	Discretionary	Per allotment	Site depender
	Allotment rent - without water	Discretionary	Per allotment	Site dependen
_	Parcels of work	Discretionary	Individually priced	individually price
TR	Disposal of dead animals following RTA ANSPORT	Discretionary	per Animal	£36.0
STO	Transport (Day Care) ORES / DEPOT	Discretionary	Per Journey	£3.0
	Weighbridge	Discretionary	Per use (Plus VAT)	£14.0
	Material Recycling Plant Clean Rubble Hard Core tipping	Discretionary	Cost per ton	£4.0
	Sub soil/stone (i.e. mixed) tipping	Discretionary	Cost per ton	£12.5
-	Concrete with rebar tipping	Discretionary	Cost per ton	£26.0
-	Plainings Sales	Discretionary	Cost per ton	£10.0
-	Plainings 20mm screened Sales	Discretionary	Cost per ton	£12.0
-	Recycled clean stone sales Type 1 aggregates sales	Discretionary Discretionary	Cost per ton Cost per ton	£10.0 £9.3
	Type 2 aggregates slaes	Discretionary	Cost per ton	£7.5
	Topsolil sales	Discretionary	Cost per ton	£9.0
-	Grit sand sales	Discretionary	Individually priced	price on applicatio
_	20mm clean stone sales	Discretionary	Individually priced	price on application
	building sand sales	Discretionary	Individually priced	price on applicatio
	10mm pipe bedding sales	Discretionary	Individually priced	price on application
	GINEERS Street Lighting - external	Discretionary	Individually priced	individually price
-	Street Lighting Design Other (dropped crossings)	Discretionary Discretionary	Individually priced Individually priced	individually price individually price
	Dropped Crossing licence Dropped Crossing Admin (included in licence)	Discretionary Discretionary	per licence per licence	£264.0 £88.0
	Other (signs) Other (Engineering Services external works)	Discretionary Discretionary	Individually priced Individually priced	individually price individually price
	Mechanical sweeping - external	Discretionary Discretionary	per hour	£90.0 £377.0
	Cesspit emptying - domestic Cesspit emptying-Domestic-additional load	Discretionary	per visit per visit	£120.0
	Cesspit emptying - industrial	Discretionary	per hour + disposal costs + vat	£150.0
-	Drain Clearance - 9:00am - 5:00am Preparation & site induction for mechanical sweeping & cesspit emptying	Discretionary Discretionary	per hour + vat actual costs +10%	£126.0
-	where required Professional Fee's - Engineering	Discretionary	Per hour	actual costs +10% £195.0
HIG	SHWAYS LICENCES, PERMITS AND SERVICES			
	Licensing of builders' skips placed on the highway	Discretionary	Licence	£37.0
	Licensing of builder's skips placed on the highway - retrospective license Licence charge for scaffolding and other structures on highways (Fixed)	Discretionary Discretionary	Licence First week	£103.0 £237.0
		Discretionary	Subsequent weeks	£89.0
	Licence charge for scaffolding and other structures on highways (Mobile) Licensing of builder's materials deposited on the highway	Discretionary Discretionary	Licence Licence	£70.0 £15.0
	License to dispense with erection of a hoarding Site inspections to monitor compliance with duties relating to the erection of	Discretionary	Licence	£106.0
	hoardings	Discretionary	Licence	£68.0 £559.0
	Section 50 license to install private apparatus in the highway Various licences to make openings in the street or footway for constructing	Discretionary Discretionary	Licence Licence	£559.0 £249.0
	works, cellars or the admission of light into premises Section 171 licence to carry out highways works	Discretionary	Licence	£264.0
-	License to construct a vehicle crossing - use of private contractors License to construct a vehicle crossing - use of BMBC Engineering Services	Discretionary Discretionary	Licence Licence	£264.0 £88.0
	or private contractors Clearance of accident debris	Discretionary	Actual costs +10%	Actual costs +10%
	Recovery of costs following accident / call out	Discretionary	Actual Costs	Actual Costs + 107
	Temporary Traffic Regulation Orders (Planned) per USRN	Discretionary	Road Closure Order	£1,288.0
1	Temporary Traffic Regulation Orders (Planned): Additional USRNs on the same order	Discretionary	Road Closure Order	£133.0
┥	Temporary Traffic Regulation Order (Planned): Variation to existing order	Discretionary	Road Closure Order	£48.0
+				
	Temporary Traffic Regulation Notice (Emergency) Temporary Traffic Regulation Order on the grounds of road safety issue	Discretionary	Road Closure Notice	£945.0
	arising from private domestic property (i.e. non-commercial) (e.g. for unsafe	Discretionary	Road Closure	£258.0
+	tree, wall etc.) Temporary Traffic Regulation Orders (Special Events) per USRN	Discretionary	Road Closure Order	£1,288.0
	Temporary Traffic Regulation Orders (Special Events): Additional USRNs on the same order	Discretionary	Road Closure Order	£133.0
1	Temporary Traffic Regulation Order (Special Events): Variation to existing order	Discretionary	Road Closure Order	£48.0
	Application for a traffic sign to specified land or premises (permanent)	Discretionary	Application	£100.0
	Application for a traffic sign to specified land or premises (temporary)	Discretionary	Application Licence	£69.0 £100.0
	Pavement café licences	Statutory		
		Statutory Statutory Discretionary	Licence Application	£100.0 £100.0 £127.0

Consideration of applications to buildings, structures, balconies etc over the highway	Discretionary	Application	£786.00
Penalty charges to Statutory Undertakers for exceeding permitted licence to occupy the Highway (Section 74 New Roads and Street works Act)	Statutory	Variable	Variable
Bus lane enforcement	Discretionary	Per enfraction	£77.00
Increased Highways Act enforcement	Discretionary	Actual costs to clear the highway	Actual costs
Retrospective Licenses for Section 184, Section 171, Section 50 & Scaffold licences in addition to the normal licence fee	Discretionary	Licence	£100.00
Water Course Consenting	Statutory	Per Consent	£50.00
Demolition Notices under Section 80 of the Building Act 1984	Discretionary	Per notice	£320.00
Status Enquiries Status Enquiries incl Highways DC	Discretionary Discretionary	per status enquiry per status enquiry	£78.00 £112.00
H-Markings Application Fee	Discretionary	Per request	£26.00
H-Markings Inspection Fee H-Markings Installation Fee - up to 6.0m in length	Discretionary Discretionary		£63.00 £238.00
H-Markings extra for markings over 6.0m in length	Discretionary		£50.00
Traffic Signals Only Application Permit scheme: Provisional Advance Authorisation on Road categories 0, 1,	Discretionary	Per application	£88.00
2 or Traffic sensitive	Statutory	Application	£105.00
Permit scheme: Major Works permit on Road categories 0, 1, 2 or Traffic sensitive	Statutory	Application	£213.00
Permit scheme: Standard Activity permit on Road categories 0, 1, 2 or Traffic sensitive	Statutory	Application	£121.00
Permit scheme: Minor Activity Permit on Road categories 0, 1, 2 or Traffic sensitive	Statutory	Application	£65.00
Permit scheme: Immediate Activity Permit on Road categories 0, 1, 2 or			£57.00
Traffic sensitive Permit scheme: Provisional Advance Authorisation on Road categories 3, 4	Statutory	Application	£74.00
and Non-traffic sensitive Permit scheme: Major Works permit on Road categories 3, 4 and Non-traffic	Statutory	Application	
sensitive Permit scheme: Standard Activity permit on Road categories 3, 4 and Non-	Statutory	Application	£150.00
traffic sensitive	Statutory	Application	£75.00
Permit scheme: Minor Activity Permit on Road categories 3, 4 and Non-traffic sensitive	Statutory	Application	£45.00
Permit scheme: Immediate Activity Permit on Road categories 3, 4 and Non- traffic sensitive	Statutory	Application	£40.00
BLIC RIGHT OF WAY			
Road Closure Orders (Planned) PROW Initial fee Road Closure Orders (Planned) PROW weekly fee	Discretionary Discretionary	Road closure order Road closure order	£644.00 £120.00
Road Closure Orders (Planned) PROW Extension Road Closure Notice (Emergency) PROW	Discretionary Discretionary	Road closure order Road closure order	£322.00 £322.00
		Dependant on	minimum £3,296
Public Path Orders (Diversion Orders)	Discretionary	dwelling numbers, sliding scale for more	maximum £5,665
AFFIC SIGNALS Switch Off / On Traffic Signals (Monday to Friday Daytime)	Discretionary	Application	£500.00
Switch Off / On Traffic Signals (Evenings & Weekends) Switch Off / On Traffic Signals (Less than 5 days notice)	Discretionary Discretionary	Application Application	£550.00 £670.00
Bag Over Traffic Signals - Pelican / Puffin/Pegasus (Monday to Friday			£555.00
Davtime) Bag Over Traffic Signals - Pelican / Puffin/Pegasus (Evenings & Weekends)	Discretionary Discretionary	Application Application	£640.00
Bag Over Traffic Signals - Up to 4 arm junction (Monday to Friday Daytime)	Discretionary	Application	£650.00
Bag Over Traffic Signals - Up to 4 arm junction (Evenings & Weekends)	Discretionary	Application	£700.00
Bag Over Traffic Signals - Over 4 arm junction Bag Over Traffic Signals (Less than 5 days notice) - Pelican / Puffin/Pegasus	Discretionary	Price on Application	£695.00
(Mondav to Fridav Davtime) Bag Over Traffic Signals (Less than 5 days notice) - Pelican / Puffin/Pegasus	Discretionary	Application	
(Evenings & Weekends)	Discretionary	Application	£800.00
Bag Over Traffic Signals (Less than 5 days notice) - Up to 4 arm junction (Mondav to Fridav Davtime)	Discretionary	Application	£810.00
Bag Over Traffic Signals (Less than 5 days notice) - Up to 4 arm junction (Evenings & Weekends)	Discretionary	Application	£875.00
Bag Over Traffic Signals (Less than 5 days notice) - Over 4 arm junction Amendment of traffic signal removal from service change of date/time	Discretionary Discretionary	Price on Application Per Change	Variable £45.00
Cancellation of traffic signal removal from service request (Less than two			Variable
davs notice) Cancellation of traffic signal removal from service request (more than two	Discretionary	Per Cancellation	£90.00
days notice) Traffic Signal Engineer standing time (Monday to Friday Daytime)	Discretionary Discretionary	Per Cancellation Hourly Charge	£90.00
Traffic Signal Engineer standing time (Evenings & Weekends) Traffic Signal Scheme Design	Discretionary Discretionary	Hourly Charge Price on Application	£105.00 Variable
SIDENT PARKING ZONES	Discretionary	The of Application	Vallable
AWAITING FULL REVIEW OF CAR PARKING Residents - First Permit	Discretioners	Residents - First	
	Discretionary	Permit Residents - Second	£26.00
Residents - Second Permit	Discretionary	Permit	£52.00
Business - First Permit	Discretionary	Business - First Permit	£39.00
Business - Second Permit	Discretionary	Business - Second Permit	£77.50
AWAITING FULL REVIEW OF CAR PARKING Off Street Parking			
AWAITING FULL REVIEW OF CAR PARKING Off Street Parking Market Gate; Pontefract Road	Discretionary Discretionary	available separately available separately	
AWAITING FULL REVIEW OF CAR PARKING Off Street Parking Market Gate; Pontefract Road Lambra Rd Burleigh St, Joseph St, Pitt St	Discretionary Discretionary	available separately available separately	available separately available separately
AWAITING FULL REVIEW OF CAR PARKING Off Street Parking Market Gate; Pontefract Road Lambra Rd	Discretionary	available separately available separately available separately	available separately available separately available separately
AWAITING FULL REVIEW OF CAR PARKING Off Street Parking Market Gate; Pontefract Road Lambra Rd Burleigh St, Joseph St, Pitt St St Marys Place; Grahams Orchard John St; Sackville St Churchfield; County Way/Court House; Multi Storey; Mark Street	Discretionary Discretionary Discretionary Discretionary Discretionary	available separately available separately available separately available separately available separately	available separately available separately available separately available separately available separately available separately
AWAITING FULL REVIEW OF CAR PARKING Off Street Parking Market Gale, Pontefract Road Lambra Rd Burleigh St, Joseph St, Pitt St St Marys Place, Grahams Orchard John St; Sackville St Churchfield, County Way/Court House; Multi Storey; Mark Street West Road Pogmoor Weelington House	Discretionary Discretionary Discretionary Discretionary	available separately available separately available separately available separately	available separately available separately available separately available separately available separately available separately
AWAITING FULL REVIEW OF CAR PARKING Off Street Parking Market Gate; Pontefract Road Lambra Rd Burleigh St, Joseph St, Pitt St St Marys Place; Grahams Orchard John St; Sackville St Churchfield; County Way/Court House; Multi Storey; Mark Street West Road Pogmoor Wellington House On Street parking On Street parking	Discretionary Discretionary Discretionary Discretionary Discretionary Discretionary Discretionary	available separately available separately available separately available separately available separately available separately available separately available separately	available separately available separately available separately available separately available separately available separately available separately
AWAITING FULL REVIEW OF CAR PARKING Off Street Parking Market Gate; Pontefract Road Lambra Rd Burleigh St, Joseph St, Pitt St St Marys Place; Grahams Orchard John St; Sackville St Churchfiled; County Way/Court House; Multi Storey; Mark Street West Road Pogmoor Wellington House On Street parking Premium Parking	Discretionary Discretionary Discretionary Discretionary Discretionary Discretionary Discretionary Discretionary Discretionary	available separately available separately available separately available separately available separately available separately available separately Per Hour Per week	available separately available separately available separately available separately available separately available separately available separately available separately 20.90 £28.00
AWAITING FULL REVIEW OF CAR PARKING Off Street Parking Market Gate; Pontefract Road Lambra Rd Burleigh St, Joseph St, Pitt St St Marys Place; Grahams Orchard John St; Sackville St Churchfiled; County Way/Court House; Multi Storey; Mark Street West Road Pogmoor Wellington House On Street parking Premium Parking	Discretionary Discretionary Discretionary Discretionary Discretionary Discretionary Discretionary Discretionary Discretionary Discretionary	available separately available separately available separately available separately available separately available separately available separately Per Hour Per week Per month Per quarter	available separately available separately available separately available separately available separately available separately available separately 20.90 £28.00 £104.00 £292.00 £292.00
AWATING FULL REVIEW OF CAR PARKING Off Street Parking Market Gate; Pontefract Road Lambra Rd Burleigh St, Joseph St, Pitt St St Marys Place; Grahams Orchard John St; Sackville St Churchfield; County Way/Court House; Multi Storey; Mark Street West Road Pogmoor Wellington House On Street parking Premium Parking Public Season Tickets	Discretionary Discretionary Discretionary Discretionary Discretionary Discretionary Discretionary Discretionary Discretionary Discretionary	available separately available separately available separately available separately available separately available separately available separately Per Hour Per week Per month Per quarter Per year Staff Season Ticket	available separately available separately available separately available separately available separately available separately available separately £0.90 £280 00 £104.00 £292.00 £292.00
AWATING FULL REVIEW OF CAR PARKING Off Street Parking Market Gate; Pontefract Road Lambra Rd Burleigh St, Joseph St, Pitt St St Marys Place; Grahams Orchard John St; Sackville St Churchfield; County Way/Court House; Multi Storey; Mark Street West Road Pogmoor Wellington House On Street parking Premium Parking Public Season Tickets	Discretionary Discretionary Discretionary Discretionary Discretionary Discretionary Discretionary Discretionary Discretionary Discretionary Discretionary	available separately available separately available separately available separately available separately available separately available separately Per Hour Per week Per month Per quarter Per year Staff Season Ticket Fixed Penalty Notice and depends on	available separately available separately available separately available separately available separately available separately available separately exercise £0.90 £28.00 £104.00 £292.00 £17.50 to £35.00
AWATING FULL REVIEW OF CAR PARKING Off Street Parking Market Gate; Pontefract Road Lambra Rd Burleigh SI, Joseph St, Pitt St St Marys Place; Grahams Orchard John St; Sackville St Churchfield; County Way/Court House; Multi Storey; Mark Street West Road Pogmoor Wellington House On Street parking Premium Parking Public Season Tickets Staff Discounted Season Tickets	Discretionary Discretionary Discretionary Discretionary Discretionary Discretionary Discretionary Discretionary Discretionary Discretionary Discretionary Discretionary	available separately available separately available separately available separately available separately available separately available separately Per Hour Per week Per month Per quarter Per year Staff Season Ticket Fixed Penalty Notice and depends on severity of offence Estimated loss of parking revenue plus	available separatel available separatel available separately available separately available separately available separately available separately constant separately for the separately
AWATING FULL REVIEW OF CAR PARKING Off Street Parking Market Gale; Pontefract Road Lambra Rd Burleigh St, Joseph St, Pitt St St Marys Place; Grahams Orchard John St; Sackville St Churchfield; County Way/Court House; Multi Storey; Mark Street West Road Pogmoor Wellington House On Street parking Premium Parking Public Season Tickets Staff Discounted Season Tickets Charges for Fixed Penalty Notices Parking place suspension	Discretionary Discretionary Discretionary Discretionary Discretionary Discretionary Discretionary Discretionary Discretionary Discretionary Discretionary Discretionary Discretionary Discretionary Discretionary	available separately available separately available separately available separately available separately available separately available separately Per Hour Per week Per month Per quarter Per year Staff Season Ticket Fixed Penalty Notice and depends on seventy of offence	available separately available separately available separately available separately available separately available separately available separately £28.00 £28.00 £292.00 £292.00 £2976.00 £177.50 to £35.00 £50 or £70 Determined individually
AWATING FULL REVIEW OF CAR PARKING Off Street Parking Market Gale; Pontefract Road Lambra Rd Burleigh St, Joseph St, Pitt St St Marys Place; Grahams Orchard John St; Sackville St Churchfield; County Way/Court House; Multi Storey; Mark Street Weilington House On Street parking Premium Parking Premium Parking Staff Discounted Season Tickets Charges for Fixed Penalty Notices Parking place suspension Visitor Vouchers (residential) Replacements (manual change of circumstances)	Discretionary Discretionary Discretionary Discretionary Discretionary Discretionary Discretionary Discretionary Discretionary Discretionary Discretionary Discretionary Discretionary Discretionary Discretionary Discretionary Discretionary	available separately available separately available separately available separately available separately available separately available separately Per Hour Per week Per month Per quarter Fixed Penalty Notice and depends on severity of offence Estimated loss of parking revenue plus 10% to cover administration costs	available separately available separately available separately available separately available separately available separately available separately £0.90 £28.00 £104.00 £292.00 £292.00 £17.50 to £35.00 £50 or £70 Determined individually £12.50 £12.50 £12.50
AWATING FULL REVIEW OF CAR PARKING Off Street Parking Market Gale; Pontefract Road Lambra Rd Burleigh St, Joseph St, Pitt St St Marys Place; Grahams Orchard John St; Sackville St Churchfield; County Way/Court House; Multi Storey; Mark Street West Road Pogmoor Wellington House On Street parking Premium Parking Public Season Tickets Charges for Fixed Penalty Notices Parking place suspension Visitor Vouchers (residential) Replacements (manual change of circumstances) Bay Closures (Utilities) p.d.	Discretionary Discretionary Discretionary Discretionary Discretionary Discretionary Discretionary Discretionary Discretionary Discretionary Discretionary Discretionary Discretionary Discretionary Discretionary Discretionary Discretionary Discretionary Discretionary Discretionary	available separately available separately available separately available separately available separately available separately available separately experiment Per Hour Per week Per month Per quarter Per year Staff Season Ticket Fixed Penatly Notice and depends on severity of offence Estimated loss of parking revenue plus 10% to cover administration costs Inner Town Centre Outer Town Centre	available separately available separately available separately available separately available separately available separately available separately £0.90 £28.00 £104.00 £104.00 £17.50 to £35.00 £17.50 to £35.00 £17.50 to £35.00 £12.50 Determined individually £12.50 £10.00 £10.00 £10.00 £10.00 £10.00 £10.00 £50.00
AWATING FULL REVIEW OF CAR PARKING Off Street Parking Off Street Parking Market Gate; Pontefract Road Lambra Rd Burleigh St, Joseph St, Pitt St St Marys Place; Grahams Orchard John St; Sackville St Churchfield; County Way/Court House; Multi Storey; Mark Street West Road Pogmoor Wellington House On Street parking Premium Parking Public Season Tickets Charges for Fixed Penalty Notices Parking place suspension Visitor Vouchers (residential) Replacements (manual change of circumstances) Bay Closures (Utilities) p.d. Reserved Bays (E.g., for Business)	Discretionary Discretionary Discretionary Discretionary Discretionary Discretionary Discretionary Discretionary Discretionary Discretionary Discretionary Discretionary Discretionary Discretionary Discretionary Discretionary Discretionary	available separately available separately available separately available separately available separately available separately available separately available separately available separately Per Hour Per week Per month Per week Per month Per veek Per quarter Per vear Staff Season Ticket Fixed Penalty Notice and depends on severity of offence Estimated loss of parking revenue plus 10% to cover administration costs Inner Town Centre Outer Town Centre Outer Town Centre	available separately available separately available separately available separately available separately available separately available separately £0.90 £104.00 £104.00 £17.50 to £35.00 £17.50 to £35.00 £10.00 £125.00 £12.50 £520.00 £12.50 £520.00 £12.50 £520.00 £55.00
AWATING FULL REVIEW OF CAR PARKING Off Street Parking Market Gale; Pontefract Road Lambra Rd Burleigh St, Joseph St, Pitt St St Marys Place; Grahams Orchard John St; Sackville St Churchfield; County Way/Court House; Multi Storey; Mark Street Wellington House On Street parking Premium Parkinq Public Season Tickets Charges for Fixed Penalty Notices Parking place suspension Visitor Vouchers (residential) Replacements (manual change of circumstances) Bay Closures (Utilities) p.d. Reserved Bays (E.g., for Business) NHS Permits	Discretionary Discretionary	available separately available separately available separately available separately available separately available separately available separately experiment Per Hour Per week Per month Per quarter Per year Staff Season Ticket Fixed Penatly Notice and depends on severity of offence Estimated loss of parking revenue plus 10% to cover administration costs Inner Town Centre Outer Town Centre	available separately available separately available separately available separately available separately available separately available separately £0.90 £28.00 £104.00 £292.00 £17.50 to £35.00 £50 or £70 Determined individually £12.50 £50.00 £10.00 £13.00 £50.00 £13.00 £25.00
AWATING FULL REVIEW OF CAR PARKING Off Street Parking Market Gale; Pontefract Road Lambra Rd Burleigh St, Joseph St, Pitt St St Marys Place; Grahams Orchard John St; Sackville St Churchfield; County Way/Court House; Multi Storey; Mark Street West Road Pogmoor Wellington House On Street parking Premium Parking Premium Parking Premium Parking Staff Discounted Season Tickets Charges for Fixed Penalty Notices Parking place suspension Visitor Vouchers (residential) Replacements (manual change of circumstances) Bay Closures (Utilities) p.d. Bay Closures (Utilities) p.d. Reserved Bays (E.g., for Business) NHS Permits EV Charging (Fast Charging) Church Stief Car Park, Darton	Discretionary Discretionary	available separately available separately available separately available separately available separately available separately available separately Per Hour Per week Per month Per quarter Per year Staff Season Ticket Fixed Penalty Notice and depends on sevenity of offence Estimated loss of parking revenue plus 10% to cover administration costs Inner Town Centre (less popular area) Per year	available separately available separately available separately available separately available separately available separately available separately exercise £0.90 £28.00 £104.00 £292.00 £17.50 to £35.00 £17.50 to £35.00 £17.50 to £35.00 £10.00 £25.00 £130.00 £130.00 £130.00 £130.00 £30.00
AWATING FULL REVIEW OF CAR PARKING Off Street Parking Market Gate; Pontefract Road Lambra Rd Burleigh St, Joseph St, Pitt St St Marys Place; Grahams Orchard John St; Sackville St Churchfield; County Way/Court House; Multi Storey; Mark Street Weilington House On Street parking Premium Parking Public Season Tickets Charges for Fixed Penalty Notices Parking place suspension Visitor Vouchers (residential) Replacements (manual change of circumstances) Bay Closures (Utilities) p.d. Bay Closures (Utilities) p.d. Reserved Bays (E.g., for Business) NHS Permits NHS Permits	Discretionary Discretionary	available separately available separately available separately available separately available separately available separately available separately experiment Per Hour Per week Per month Per quarter Per year Staff Season Ticket Fixed Penaity Notice and depends on severity of offence Estimated loss of parking revenue plus 10% to cover administration costs Inner Town Centre (less popular area) Per year	available separately available separately fill de se

-	John Street Car Park, Town Centre Mark Street Car Park, Town Centre	Discretionary Discretionary	Per kilowatt hour Per kilowatt hour	£0.7 £0.7
	Market Gate Car Park, Town Centre	Discretionary	Per kilowatt hour	£0.7
E	West Road Car Park ST CONTROL & DRAINAGE	Discretionary	Per kilowatt hour	£0.7
	Pest Control Fees (Owner occupiers, B Homes, Private contracts)			
	Rats & Mice (3 visits)	Discretionary	Rats & Mice (3 visits)	£136.0
	Wasps, Bees, Flies Ants (1 visit)	Discretionary	Wasps, Bees, Flies	£70.0
	Fleas (1 visits) Moles (3 visits)	Discretionary Discretionary	Fleas (1 visits) Moles (3 visits)	£129.0 £270.0
	Cockroaches (2 visits)	Discretionary	Cockroaches (2 visits)	£270.0
	Bed Bugs (2 visits)	Discretionary	Bed Bugs (2 visits)	£248.0
_	Squirrels (2 visits)	Discretionary	Squirrels (2 visits)	£248.0
	Proofing premises for rodents Others (per hour)	Discretionary Discretionary	1 visit Others (per hour)	price on applicatio £86.5
_	Premium Upgrade	Discretionary	Premium Upgrade	price on applicatio
P	Call out fee ORTS	Discretionary	Call out fee	£43.0
_	Golf Course - Green Fees	Discretionary	Per Round -	£21.0
	Golf Course - Green Fees	Discretionary	Per Round - weekends	£27.0
	Golf Course - Green Fees	Discretionary	Season Ticket (per	£779.0
E	REAVEMENT SERVICES	,	annum)	
	Purchase of right of burial in grave(dug for 2 only)	Discretionary	per burial / cremation	£1,107.2
	Prew Purchase of right of burial in grave(dug for 2 only) Renew EROB for 50 years	Discretionary Discretionary	per burial / cremation per burial / cremation	£1,290.0 £256.9
	Transfer of Ownership	Discretionary	Per Burial/Cremation	£50.0
	Record Searches	Discretionary	Per Burial/cremation	£5.0
	Interment fee Additional excavation charge for coffins exceeding 6'6" x 26"	Discretionary Discretionary	per burial / cremation per burial / cremation	£1,073.9 £69.8
	Additional grave space (for 3)	Discretionary	per burial / cremation	£301.0
_	Test dig grave	Discretionary	per burial / cremation	£118.2
_	Purchase of right of burial 4'6" x 2' (Childs grave for 1)	Discretionary	per burial / cremation	£308.5
	Interment fee up to 18 yrs.	Discretionary	per burial / cremation	£320.3
-	Cremation of a child up to 18 yrs.	Discretionary	per burial / cremation	£308.5
	Delivery charge to a cemetery	Discretionary	per burial / cremation	£25.0
_		-	-	
	Interment fee All caskets or urns containing ashes - 2ft depth in grave	Discretionary	per burial / cremation	£247.2
_	Interment fee All caskets or urns containing ashes - full depth engrave	Discretionary	per burial / cremation	£612.7
_	Interment Fee All caskets or urns containing ashes - cremation plots	Discretionary	per burial / cremation	£247.2
	Exhumation fee of cremated remains (from a cemetery)	Discretionary	per burial / cremation	£279.5
_	purchase of a cremation plot	Discretionary	per burial / cremation	£451.5
_	Prepurchase of a cremation plot	Discretionary	per burial / cremation	£602.0
_	Vaulting All graves 9' x 4' - full depth	Discretionary	per burial / cremation	£263.3
_	Vaulting All graves 9' x 4' - to height of coffin	Discretionary	per burial / cremation	£53.7
_	Vaulting All graves 4'6" x 2' - full depth	Discretionary	per burial / cremation	£99.9
_	Vaulting All graves 4'6" x 2' - to height of coffin	Discretionary	per burial / cremation	£37.6
_	Flagging of graves	Discretionary	per burial / cremation	£161.2
	Removal of Headstone	Discretionary	Per burial/Cremation	£100.0
_	Headstone Nc. Inscription, flower holders & photo illustrations	Discretionary	per burial / cremation	£268.7
_	Each additional inscription plus inspection	Discretionary	per burial / cremation	£75.2
	Additional memorial vase Kerbstones (where permitted)	Discretionary	per burial / cremation	£75.2
- 12				
		Discretionary	per burial / cremation	
	Tablets Inc. Into kerb sets 18" x 18"	Discretionary	per burial / cremation	£155.8
	Tablets Inc. Into kerb sets 18" x 18" Children's headstone	Discretionary Discretionary	per burial / cremation per burial / cremation	£215.0 £155.8 £99.9
_	Tablets Inc. Into kerb sets 18" x 18" Children's headstone Children's Kerbs	Discretionary Discretionary Discretionary	per burial / cremation per burial / cremation per burial / cremation	£155.8 £99.9 £99.9
_	Tablets Inc. Into kerb sets 18" x 18" Children's headstone Children's Kerbs Cremation (strewn)	Discretionary Discretionary Discretionary Discretionary	per burial / cremation	£155.8 £99.9 £99.9 £967.5
	Tablets Inc. Into kerb sets 18" x 18" Children's headstone Children's Kerbs Cremation (strewn) Double cremations (for second cremation)	Discretionary Discretionary Discretionary Discretionary Discretionary	per burial / cremation	£155.8 £99.9 £99.9 £967.5 £425.7
_	Tablets Inc. Into kerb sets 18" x 18" Children's headstone Children's Kerbs Cremation (strewn)	Discretionary Discretionary Discretionary Discretionary	per burial / cremation	£155.8 £99.9 £99.9 £967.5 £425.7 £20.0
	Tablets Inc. Into kerb sets 18" x 18" Children's headstone Children's Kerbs Cremation (strewn) Double cremations (for second cremation) Medical referee fee Environmental levy Mercury abatement	Discretionary Discretionary Discretionary Discretionary Discretionary Discretionary Discretionary	per burial / cremation	£155.8 £99.9 £99.9 £967.5 £425.7 £20.0
	Tablets Inc. Into kerb sets 18" x 18" Children's headstone Children's Kerbs Cremation (strewn) Double cremations (for second cremation) Medical referee fee	Discretionary Discretionary Discretionary Discretionary Discretionary Discretionary	per burial / cremation per burial / cremation	£155.8 £99.9 £99.9 £967.5 £425.7 £20.0 £48.3
	Tablets Inc. Into kerb sets 18" x 18" Children's headstone Children's Kerbs Cremation (strewn) Double cremations (for second cremation) Medical referee fee Environmental levy Mercury abatement	Discretionary Discretionary Discretionary Discretionary Discretionary Discretionary Discretionary	per burial / cremation per burial / cremation	£155.8 £99.9 £99.9 £967.5
	Tablets Inc. Into kerb sets 18" x 18" Children's headstone Children's Kerbs Cremation (strewn) Double cremations (for second cremation) Medical referee fee Environmental levy Mercury abatement Direct Cremation	Discretionary Discretionary Discretionary Discretionary Discretionary Discretionary Discretionary	per burial / cremation per burial / cremation	£155.8 £99.9 £99.9 £967.5 £425.7 £20.0 £48.3 £395.0
	Tablets Inc. Into kerb sets 18" x 18" Children's headstone Children's Kerbs Cremation (strewn) Double cremations (for second cremation) Medical referee fee Environmental levy Mercury abatement Direct Cremation Foetal Urn Card foetal urn Child or Baby urns inc. wooden baby urns	Discretionary Discretionary Discretionary Discretionary Discretionary Discretionary Discretionary Discretionary Discretionary	per burial / cremation per burial / cremation	£155.8 £99.9 £99.9 £967.5 £425.7 £20.0 £48.3 £395.0 £23.6 £23.6
	Tablets Inc. Into kerb sets 18" x 18" Children's headstone Children's Kerbs Cremation (strewn) Double cremations (for second cremation) Medical referee fee Environmental levy Mercury abatement Direct Cremation Foetal Urn Card foetal urn Child or Baby urns inc. wooden baby urns Plastic urns	Discretionary Discretionary Discretionary Discretionary Discretionary Discretionary Discretionary Discretionary Discretionary Discretionary	per burial / cremation per burial / cremation	£155.8 £99.9 £99.9 £97.5 £425.7 £20.0 £48.3 £395.0 £23.6 £6.0 £23.6 £23.6
	Tablets Inc. Into kerb sets 18" x 18" Children's headstone Children's Kerbs Cremation (strewn) Double cremations (for second cremation) Medical referee fee Environmental levy Mercury abatement Direct Cremation Foetal Urn Card foetal urn Child or Baby urns inc. wooden baby urns Plastic urns Wooden casket	Discretionary Discretionary Discretionary Discretionary Discretionary Discretionary Discretionary Discretionary Discretionary Discretionary Discretionary	per burial / cremation per burial / cremation	£155.8 £99.9 £99.9 £967.5 £425.7 £20.0 £48.3 £395.0 £23.6 £6.0 £23.6 £23.6 £23.6
	Tablets Inc. Into kerb sets 18" x 18" Children's headstone Children's Kerbs Cremation (strewn) Double cremations (for second cremation) Medical referee fee Environmental levy Mercury abatement Direct Cremation Foetal Urn Card foetal urn Child or Baby urns inc. wooden baby urns Plastic urns Wooden casket Adult cardboard	Discretionary Discretionary Discretionary Discretionary Discretionary Discretionary Discretionary Discretionary Discretionary Discretionary Discretionary Discretionary Discretionary	per burial / cremation per burial / cremation	£155.8 £99.9 £99.9 £967.5 £425.7 £20.0 £48.3 £335.0 £23.6 £6.0 £23.6 £6.0 £23.6 £6.0 £23.6 £5.9.1 £20.0
	Tablets Inc. Into kerb sets 18" x 18" Children's headstone Children's Kerbs Cremation (strewn) Double cremations (for second cremation) Medical referee fee Environmental levy Mercury abatement Direct Cremation Foetal Urn Card foetal urn Child or Baby urns inc. wooden baby urns Plastic urns Wooden casket	Discretionary Discretionary Discretionary Discretionary Discretionary Discretionary Discretionary Discretionary Discretionary Discretionary Discretionary	per burial / cremation per burial / cremation	£155.8 £99.9 £99.9 £967.5 £425.7 £20.0 £48.3 £395.0 £23.6 £23.6 £23.6 £23.6 £23.6 £23.6 £22.0 £118.2
	Tablets Inc. Into kerb sets 18" x 18" Children's headstone Children's Kerbs Cremation (strewn) Double cremations (for second cremation) Medical referee fee Environmental levy Mercury abatement Direct Cremation Foetal Urn Card foetal urn Child or Baby urns inc. wooden baby urns Plastic urns Wooden casket Adult cardboard Interment of cremated remains	Discretionary Discretionary Discretionary Discretionary Discretionary Discretionary Discretionary Discretionary Discretionary Discretionary Discretionary Discretionary Discretionary	per burial / cremation per burial / cremation	£155.8 £99.9 £99.9 £967.5 £425.7 £20.0 £48.3 £335.0 £23.6 £6.0 £23.6 £6.0 £23.6 £6.0 £23.6 £5.9.1 £20.0
	Tablets Inc. Into kerb sets 18" x 18" Children's headstone Children's Kerbs Cremation (strewn) Double cremations (for second cremation) Medical referee fee Environmental levy Mercury abatement Direct Cremation Foetal Urn Card foetal urn Child or Baby urns inc. wooden baby urns Plastic urns Wooden casket Adult cardboard Interment of cremated remains Postage of ashes	Discretionary Discretionary Discretionary Discretionary Discretionary Discretionary Discretionary Discretionary Discretionary Discretionary Discretionary Discretionary Discretionary Discretionary Discretionary Discretionary	per burial / cremation per burial / cremation	£155.8 £99.9 £99.9 £97.5 £425.7 £20.0 £48.3 £395.0 £23.6 £23.6 £23.6 £23.6 £23.6 £23.6 £23.6 £23.6 £23.6 £23.6 £23.6 £23.7 £20.0 £118.2 £37.6
	Tablets Inc. Into kerb sets 18" x 18" Children's headstone Children's Kerbs Cremation (strewn) Double cremations (for second cremation) Medical referee fee Environmental levy Mercury abatement Direct Cremation Foetal Urn Card foetal urn Child or Baby urns inc. wooden baby urns Plastic urns Wooden casket Adult cardboard Interment of cremated remains Postage of ashes Disinter cremated remains from the crematorium grounds Cancelation fee	Discretionary Discretionary Discretionary Discretionary Discretionary Discretionary Discretionary Discretionary Discretionary Discretionary Discretionary Discretionary Discretionary Discretionary Discretionary Discretionary Discretionary Discretionary	per burial / cremation per burial / cremation	£155.8 £99.9 £99.9 £97.5 £425.7 £200 £48.3 £395.0 £23.6 £26.0 £118.2 £27.6 £26.0
	Tablets Inc. Into kerb sets 18" x 18" Children's keadstone Children's Kerbs Cremation (strewn) Double cremations (for second cremation) Medical referee fee Environmental levy Mercury abatement Direct Cremation Foetal Urn Card foetal urn Children's casket Adult cardboard Interment of cremate remains Postage of ashes Disinter cremate remains from the crematorium grounds	Discretionary Discretionary	per burial / cremation per burial / cremation	£155.8 £99.9 £99.9 £967.5 £425.7 £20.0 £48.3 £395.0 £23.6 £6.0 £23.6 £59.1 £20.0 £118.2 £37.6 £161.2
	Tablets Inc. Into kerb sets 18" x 18" Children's headstone Children's kerbs Cremation (strewn) Double cremations (for second cremation) Medical referee fee Environmental levy Mercury abatement Direct Cremation Foetal Um Carl foetal um Child or Baby ums inc. wooden baby ums Plastic ums Wooden casket Adult cardboard Interment of cremated remains Postage of ashes Disinter cremated remains from the crematorium grounds Cancelation fee Usage of chapel facilities for additional half hour	Discretionary Discretionary	per burial / cremation per burial / cremation	£155.8 £99.9 £99.9 £967.5 £425.7 £20.0 £48.3 £395.0 £23.6 £26.6 £23.6 £23.6 £23.6 £23.6 £23.6 £23.6 £23.6 £259.1 £20.0 £118.2 £27.6 £161.2 £28.0 £120.0 £120.0 £120.0 £120.0 £120.0 £120.0
	Tablets Inc. Into kerb sets 18" x 18" Children's headstone Children's headstone Children's Kerbs Cremation (strewn) Double cremations (for second cremation) Medical referee fee Environmental levy Mercury abatement Direct Cremation Foetal Um Card foetal um Child or Baby urns inc. wooden baby urns Plastic urns Wooden casket Adult cardboard Interment of cremated remains Postage of ashes Disinter cremated remains from the crematorium grounds Cancelation fee Usage of chapel facilities for additional half hour Usage of chapel facilities for additional half hour Usage of chapel facilities for additional half hour Band Uns Book of remembrance 2 line entry	Discretionary Discretionary	per burial / cremation per burial / cremation	£155.8 £99.9 £99.9 £967.5 £425.7 £20.0 £48.3 £395.0 £23.6 £60.0 £23.6 £24.6 £24.7
	Tablets Inc. Into kerb sets 18" x 18" Children's headstone Children's Kerbs Cremation (strewn) Double cremations (for second cremation) Medical referee fee Environmental levy Mercury abatement Direct Cremation Foetal Urn Card foetal urn Child or Baby urns inc. wooden baby urns Plastic urns Wooden casket Adult cardboard Interment of cremated remains Postage of ashes Disinter cremated remains from the crematorium grounds Cancelation fee Usage of chapel facilities for additional half hour Usage of chapel facilities for additional half hour or part thereof without prior in Handling charge for non crematorium supplied Urns Book of Remembrance 2 line entry Book of Remembrance 5 line entry	Discretionary Discretionary	per burial / cremation per burial / cremation	£155.8 £99.9 £99.9 £967.5 £425.7 £20.0 £48.3 £395.0 £23.6 £24.7 £22.0 £18.2 £26.0 £120.0 £132.0 £23.6 £142.0 £23.6 £161.2 £26.0 £120.0 £13.3 £161.2
	Tablets Inc. Into kerb sets 18" x 18" Children's keadstone Children's Kerbs Cremation (strewn) Double cremations (for second cremation) Medical referee fee Environmental levy Mercury abatement Direct Cremation Foetal Urn Card foetal urn Child or Baby urns inc. wooden baby urns Plastic urns Wooden casket Adult cardboard Interment of cremated remains Postage of ashes Disinter cremated remains from the crematorium grounds Cancelation fee Usage of chapel facilities for additional half hour Usage of chapel facilities for additional half hour Book of remembrance 2 line entry Book of remembrance 5 line entry	Discretionary Discretionary	per burial / cremation per burial / cremation	£155.8 £99.9 £99.9 £967.5 £425.7 £20.0 £395.0 £23.6 £23.6 £23.6 £23.6 £23.6 £23.6 £23.6 £23.6 £23.6 £23.6 £23.6 £23.6 £23.6 £23.6 £24.0 £118.2 £27.0 £120.0 £120.0 £123.6 £120.0 £120.0 £122.3 £121.0 £223.6 £91.3 £141.2 £223.6 £91.3 £161.2 £220.3
	Tablets Inc. Into kerb sets 18" x 18" Children's headstone Children's Kerbs Cremation (strewn) Double cremations (for second cremation) Medical referee fee Environmental levy Mercury abatement Direct Cremation Foetal Urn Card foetal urn Child or Baby urns inc. wooden baby urns Plastic urns Wooden casket Adult cardboard Interment of cremated remains Postage of ashes Disinter cremated remains from the crematorium grounds Cancelation fee Usage of chapel facilities for additional half hour Usage of chapel facilities for additional half hour or part thereof without prior in Handling charge for non crematorium supplied Urns Book of Remembrance 2 line entry Book of Remembrance 5 line entry	Discretionary Discretionary	per burial / cremation per burial / cremation	£155.8 £99.9 £99.9 £99.9 £967.5 £425.7 £20.0 £48.3 £395.0 £23.6 £60.0 £23.6 £23.6 £23.6 £23.6 £23.6 £23.6 £23.6 £23.6 £23.6 £23.6 £23.6 £23.6 £181.2 £26.0 £120.0 £123.6 £121.2 £223.6 £121.2 £220.0 £122.1 £123.2 £123.6 £123.6
	Tablets Inc. Into kerb sets 18" x 18" Children's keadstone Children's Kerbs Cremation (strewn) Double cremations (for second cremation) Medical referee fee Environmental levy Mercury abatement Direct Cremation Foetal Urn Card foetal urn Child or Baby urns inc. wooden baby urns Plastic urns Wooden casket Adult cardboard Interment of cremated remains Postage of ashes Disinter cremated remains from the crematorium grounds Cancelation fee Usage of chapel facilities for additional half hour Usage of chapel facilities for additional half hour Book of remembrance 2 line entry Book of remembrance 5 line entry Book of remembrance 5 line entry Book of remembrance 6 line entry Book of remembrance 6 line entry Book of remembrance 7 line entry Book of remembrance 6 line entry Book of remembrance 7 line entry Book of remembrance 8 line entry <tr< td=""><td>Discretionary Discretionary</td><td>per burial / cremation per burial / cremation</td><td>£155.8 £99.9 £99.9 £967.5 £425.7 £20.0 £48.3 £395.0 £23.6 £23.6 £23.6 £23.6 £23.6 £23.6 £23.6 £23.6 £23.6 £23.6 £23.6 £23.6 £23.6 £23.6 £23.6 £23.6 £23.6 £18.2 £27.6 £120.0 £120.0 £122.0.3 £122.0.3 £122.0.3 £122.0.3 £122.0.3 £122.0.3 £122.0.3 £122.0.3 £122.0.3 £122.0.3 £122.0.3 £122.0 £122.0 £122.0 £122.0 £122.0 £122.0 £122.0 £12</td></tr<>	Discretionary Discretionary	per burial / cremation per burial / cremation	£155.8 £99.9 £99.9 £967.5 £425.7 £20.0 £48.3 £395.0 £23.6 £23.6 £23.6 £23.6 £23.6 £23.6 £23.6 £23.6 £23.6 £23.6 £23.6 £23.6 £23.6 £23.6 £23.6 £23.6 £23.6 £18.2 £27.6 £120.0 £120.0 £122.0.3 £122.0.3 £122.0.3 £122.0.3 £122.0.3 £122.0.3 £122.0.3 £122.0.3 £122.0.3 £122.0.3 £122.0.3 £122.0 £122.0 £122.0 £122.0 £122.0 £122.0 £122.0 £12
	Tablets Inc. Into kerb sets 18" x 18" Children's headstone Children's Kerbs Cremation (strewn) Double cremations (for second cremation) Medical referee fee Environmental levy Mercury abatement Direct Cremation Foetal Urn Card foetal urn Child or Baby urns inc. wooden baby urns Plastic urns Wooden casket Adult cardboard Interment of cremated remains Postage of ashes Disinter cremated remains from the crematorium grounds Cancelation fee Usage of chapel facilities for additional half hour Usage of chapel facilities for additional half hour Usage of Remembrance 2 line entry Book of Remembrance 5 line entry Book of Remembrance 5 line entry Any fower - only available with 5 or 8 line Any other memorial design - entries in book of remembrance Rose standard & plaque for 5 years (100mm x 55mm)	Discretionary Discretionary	per burial / cremation per burial / cremation	£155.8 £99.9 £99.9 £967.5 £425.7 £20.0 £48.3 £395.0 £23.6 £60.0 £23.6 £60.0 £23.6 £23.6 £23.6 £23.6 £23.6 £23.6 £23.6 £23.6 £23.6 £23.6 £23.6 £23.6 £23.6 £181.2 £23.6 £161.2 £26.0 £118.2 £22.6 £120.0 £120.0 £120.0 £120.0 £120.0 £120.1 £120.2 £121.2 £121.2 £121.2 £121.2 £121.2 £121.2 £121.2 £121.2 £121.2 £121.2
	Tablets Inc. Into kerb sets 18" x 18" Children's headstone Children's Kerbs Cremation (strewn) Double cremations (for second cremation) Medical referee fee Environmental levy Mercury abatement Direct Cremation Foetal Urn Card foetal urn Child or Baby urns inc. wooden baby urns Plastic urns Wooden casket Adult cardboard Interment of cremated remains Postage of ashes Disinter cremated remains from the crematorium grounds Cancelation fee Usage of chapel facilities for additional half hour or part thereof without prior in Handling charge for non crematorium supplied Urns Book of remembrance 2 line entry Book of remembrance 5 line entry Book of remembrance 8 line entry Any flower - only availabeing - entries in book of remembrance Rose standard& plaque for 5 years (100mm x 55mm) Rose standard& plaque for 5 years (100mm x 55mm)	Discretionary Discretionary	per burial / cremation per burial / cremation	£155.8 £99.9 £99.9 £997.5 £425.7 £20.0 £48.3 £395.0 £23.6 £23.6 £23.6 £23.6 £23.6 £23.6 £23.6 £23.6 £23.6 £23.6 £23.6 £23.6 £23.6 £23.6 £23.6 £161.2 £27.6 £161.2 £27.0 £120.0 £120.0 £121.0 £122.0 £122.1 £120.0 £121.2 £122.3 £123.6 £161.2 £123.6 £161.2 £123.6 £161.2 £123.6 £161.2 £172.0 £172.8 £106.4
	Tablets Inc. Into kerb sets 18" x 18" Children's headstone Children's Kerbs Cremation (strewn) Double cremations (for second cremation) Medical referee fee Environmental levy Mercury abatement Direct Cremation Foetal Urn Card foetal urn Child or Baby urns inc. wooden baby urns Plastic urns Wooden casket Adult cardboard Interment of cremated remains Postage of ashes Disinter cremated remains from the crematorium grounds Cancelation fee Usage of chapel facilities for additional half hour Usage of chapel facilities for additional half hour Usage of Remembrance 2 line entry Book of Remembrance 5 line entry Book of Remembrance 5 line entry Any fower - only available with 5 or 8 line Any other memorial design - entries in book of remembrance Rose standard & plaque for 5 years (100mm x 55mm)	Discretionary Discretionary	per burial / cremation per burial / cremation	£155.8 £99.9 £99.9 £967.5 £425.7 £20.0 £395.0 £395.0 £23.6 £23.6 £23.6 £23.6 £23.6 £23.6 £23.6 £23.6 £23.6 £23.6 £23.6 £23.6 £23.6 £23.6 £23.6 £18.2 £23.6 £182.0 £120.0 £122.0.3 £122.0.3 £123.6 £123.6 £123.6 £123.6 £123.6 £123.6 £123.6 £123.6 £123.6 £123.6 £123.6 £123.6 £123.6 £123.6 £123.6 £123.6 £123.6 £123.6 £123.6 </td
	Tablets Inc. Into kerb sets 18" x 18" Children's headstone Children's Kerbs Cremation (strewn) Double cremations (for second cremation) Medical referee fee Environmental levy Mercury abatement Direct Cremation Foetal Urn Card foetal urn Child or Baby urns inc. wooden baby urns Plastic urns Wooden casket Adult cardboard Interment of cremated remains Postage of ashes Disinter cremated remains from the crematorium grounds Cancelation fee Usage of chapel facilities for additional half hour or part thereof without prior in Handling charge for non crematorium supplied Urns Book of remembrance 2 line entry Book of remembrance 5 line entry Book of remembrance 8 line entry Any flower - only available with 5 or 8 line Any other memorial design - entries in book of remembrance Rose standard & plaque for 5 years (100mm x 55mm) Rose standard and plaque for 5 years Renew rose standard and plaque for 5 years Additional/joint plaque to existing rose (100mm x 55mm) Renew rose standard and plaque for 5 years	Discretionary Discretionary	per burial / cremation per burial / cremation	£155.8 £99.9 £99.9 £99.7 £425.7 £20.0 £48.3 £395.0 £23.6 £23.6 £23.6 £23.6 £23.6 £23.6 £23.6 £23.6 £23.6 £23.6 £23.6 £23.6 £23.6 £23.6 £23.6 £142.2 £37.6 £142.0 £142.0 £120.0 £142.0 £2120.0 £122.0 £123.6 £161.2 £220.3 £123.6 £161.2 £123.6 £161.2 £123.6 £161.2 £123.6 £161.2 £172.0 £189.8 £106.4 £107.4 £320.0
	Tablets Inc. Into kerb sets 18" x 18" Children's keadstone Children's kerbs Cremation (strewn) Double cremations (for second cremation) Medical referee fee Environmental levy Mercury abatement Direct Cremation Foetal Urn Card foetal urn Children's Kerbs Wooden casket Adult cardboard Interment of cremated remains Postage of ashes Disinter cremated remains from the crematorium grounds Cancelation fee Usage of chapel facilities for additional half hour Usage of chapel facilities for additional half hour Book of remembrance 2 line entry Book of remembrance 5 line entry	Discretionary Discretionary	per burial / cremation per burial / cremation	£155.8 £99.9 £99.9 £967.5 £425.7 £20.0 £48.3 £395.0 £23.6 £66.0 £23.6 £26.0 £23.6 £23.6 £23.6 £23.6 £23.6 £23.6 £23.6 £23.6 £23.6 £182.0 £182.0 £120.0 £122.3 £122.3 £122.3 £122.0 £122.0 £122.0 £122.0 £122.0 £122.0 £122.0 £137.6 £143.6 £161.2 £127.0 £188.8 £106.4 £137.6 £147.0 £147.0 £147.0 £147.0 £147.0 £147.0 £147.0
	Tablets Inc. Into kerb sets 18" x 18" Children's kerbs Cremation (strewn) Double cremations (for second cremation) Medical referee fee Environmental levy Mercury abatement Direct Cremation Foetal Urn Card foetal urn Child or Baby urns inc. wooden baby urns Plastic urns Wooden casket Adult cardboard Interment of cremated remains Postage of ashes Disinter cremated remains from the crematorium grounds Cancelation fee Usage of chapel facilities for additional half hour Usage of chapel facilities for additional half hour Usage of chapel facilities for additional half hour Usage of chapel facilities for additional half hour or part thereof without prior n Handling charact & line entry Book of remembrance 5 line entry Book of remembrance 5 line entry Book of Remembrance 5 line entry Rose standard & plaque for 5 years (100mm x 55mm) Ree wrose bush and plaque for 5 years Reew wrose standard and plaque for 5 years Reew wrose standard and plaque for 5 years Renew rose bush and plaque for 5 years	Discretionary Discretionary	per burial / cremation per burial / cremation	£155.8 £99.9 £99.9 £99.9 £967.5 £425.7 £20.0 £48.3 £395.0 £23.6 £60.0 £23.6 £23.6 £23.6 £23.6 £23.6 £23.6 £23.6 £23.6 £23.6 £23.6 £23.6 £23.6 £181.2 £23.6 £182.0 £182.0 £182.2 £23.6 £181.2 £220.3 £123.6 £161.2 £123.2 £123.2 £123.2 £123.2 £123.2 £123.2 £123.2 £123.2 £123.2 £123.2 £123.2 £123.2 £123.2 £123.2 £123.2
	Tablets Inc. Into kerb sets 18" x 18" Children's headstone Children's Kerbs Cremation (strewn) Double cremations (for second cremation) Medical referee fee Environmental levy Mercury abatement Direct Cremation Foetal Um Card foetal um Child or Baby urns inc. wooden baby urns Plastic urns Wooden casket Adult cardboard Interment of cremated remains Postage of ashes Disinter cremated remains from the crematorium grounds Cancelation fee Usage of chapel facilities for additional half hour or part thereof without prior in Handling charge for non crematorium supplied Ums Book of remembrance 2 line entry Book of remembrance 8 line entry Book of remembrance 8 line entry Rose standard & plaque for 5 years (100mm x 55mm) Rose standard and plaque for 5 years Renew rose bush and plaque for 5 years Renew rose standard and plaque for 5 years Renew toroze plaque for 25 years Renew toroze plaque for 25 years Replace bronze plaque for 25 years Replace bronze plaque for 25 years <	Discretionary Discretionary	per burial / cremation per burial / cremation	£155.8 £99.9 £99.9 £99.9 £967.5 £425.7 £20.0 £48.3 £395.0 £23.6 £60.1 £23.6 £23.6 £23.6 £23.6 £23.6 £23.6 £23.6 £23.6 £23.6 £21.7 £220.0 £118.2 £37.6 £120.0 £121.0 £122.0 £122.0 £123.6 £110.2 £122.0 £123.6 £161.2 £122.6 £123.6 £161.2 £123.6 £161.2 £123.6 £161.2 £123.6 £161.2 £123.6 £161.2 £123.6 £161.2 £123.6 £106.4
	Tablets Inc. Into kerb sets 18" x 18" Children's kerbs Cremation (strewn) Double cremations (for second cremation) Medical referee fee Environmental levy Mercury abatement Direct Cremation Foetal Urn Card foetal urn Child or Baby urns inc. wooden baby urns Plastic urns Wooden casket Adult cardboard Interment of cremated remains Postage of ashes Disinter cremated remains from the crematorium grounds Cancelation fee Usage of chapel facilities for additional half hour Usage of chapel facilities for additional half hour Usage of chapel facilities for additional half hour Usage of chapel facilities for additional half hour or part thereof without prior n Handling charact & line entry Book of remembrance 5 line entry Book of remembrance 5 line entry Book of Remembrance 5 line entry Rose standard & plaque for 5 years (100mm x 55mm) Ree wrose bush and plaque for 5 years Reew wrose standard and plaque for 5 years Reew wrose standard and plaque for 5 years Renew rose bush and plaque for 5 years	Discretionary Discretionary	per burial / cremation per burial / cremation	£155.8 £99.9 £99.9 £967.5 £425.7 £20.0 £48.3 £395.0 £23.6 £60.0 £23.6 £25.7 £23.6 £23.6 £23.6 £23.6 £23.6 £25.1 £20.0 £118.2 £27.6 £120.0 £182.0 £121.0 £122.3 £122.3 £122.3 £122.0 £122.0 £122.0 £122.0.3 £122.0 £123.6 £141.2 £220.3 £121.2 £117.0 £198.8 £161.2 £172.0 £198.8 £106.4 £137.6 £141.1 £320.0 £214.8 £322.8 £408.5
	Tablets Inc. Into kerb sets 18" x 18" Children's headstone Children's Kerbs Cremation (strewn) Double cremations (for second cremation) Medical referee fee Environmental levy Mercury abatement Direct Cremation Foetal Urn Card foetal urn Child or Baby urns inc. wooden baby urns Plastic urns Wooden casket Adult cardboard Interment of cremated remains Postage of ashes Disinter cremated remains from the crematorium grounds Cancelation fee Usage of chapel facilities for additional half hour Usage of chapel facilities for additional half nour or part thereof without prior in Handling charge for non crematorium supplied Urns Book of remembrance 2 line entry Book of Remembrance 5 line entry Book of remembrance 8 line entry Rose standard & plaque for 5 years (100mm x 55mm) Renew rose bush and plaque for 5 years Renew rose standard and plaque for 5 years Renew bronze plaque with joint within first 10 years of lease period Bronze plaque for 25 yers. Replace bronze plaque for 25 yers. Replace	Discretionary Discretionary	per burial / cremation per burial / cremation	£155.8 £99.9 £99.9 £99.9 £967.5 £425.7 £20.0 £48.3 £395.0 £23.6 £60.1 £23.6 £23.6 £23.6 £23.6 £23.6 £23.6 £23.6 £23.6 £23.6 £23.6 £23.6 £118.2 £37.6 £120.0 £121.2 £122.0 £122.0 £123.6 £121.2 £122.2 £123.2 £123.2 £123.6 £123.6 £123.6 £123.6 £123.6 £123.6 £123.6 £123.6 £123.6 £123.6 £123.6 £123.6 £123.6 £111.2 £123.6
	Tablets Inc. Into kerb sets 18" x 18" Children's keadstone Children's kerbs Cremation (strewn) Double cremations (for second cremation) Medical referee fee Environmental levy Mercury abatement Direct Cremation Foetal Urn Card foetal urn Children's Kerbs Wooden casket Adut cardboard Interment of cremated remains Postage of ashes Disinter cremated remains from the crematorium grounds Cancelation fee Usage of chapel facilities for additional half hour Usage of chapel facilities for additional half hour Book of remembrance 2 line entry Book of remembrance 5 line entry Book of remembrance 5 line entry Book of remembrance 5 line entry Book of remembrance 6 line entry Rose bush & plaque for 5 years (100mm x 55mm) Renew rose standard & plaque for 5 years Renew rose standard and plaque for 5 years Additional/joint plaque to existing rose (100mm x 55mm) Bronze plaque for 25 years Renew rose standard and plaque for 5 years Reherw rose standard and plaque for 5 years	Discretionary Discretionary	per burial / cremation per burial / cremation	£155.8 £99.9 £99.9 £967.5 £425.7 £20.0 £23.6 £395.0 £23.6 £23.6 £23.6 £23.6 £23.6 £23.6 £23.6 £23.6 £23.6 £23.6 £23.6 £23.6 £23.6 £182.0 £182.0 £182.0 £182.0 £1220.3 £122.3 £122.0 £122.0 £122.0 £122.0 £122.0 £122.0 £123.6 £141.2 £220.3 £123.6 £141.2 £220.3 £124.8 £137.6 £241.8 £347.2 £347.2 £320.0 £240.5 £347.2 £347.2 </td
	Tablets Inc. Into kerb sets 18" x 18" Children's kerbs Cremation (strewn) Double cremations (for second cremation) Medical referee fee Environmental levy Mercury abatement Direct Cremation Foetal Urn Card foetal urn Child or Baby urns inc. wooden baby urns Plastic urns Wooden casket Adult cardboard Interment of cremated remains Postage of ashes Disinter cremented remains from the crematorium grounds Cancelation fee Usage of chapel facilities for additional half hour Usage of chapel facilities for additional half nour or part thereof without prior n Handling charge for non crematorium supplied Urns Book of remembrance 5 line entry Book of remembrance 5 line entry Book of remembrance 5 line entry Any flower - only available with 5 or 8 line Any ther memorial design - entries in book of remembrance Rose standard & plaque for 5 years Renew rose bush and plaque for 5 years <	Discretionary Discretionary	per burial / cremation per burial / cremation	£155.8 £99.9 £99.9 £99.9 £967.5 £425.7 £20.0 £48.3 £395.0 £23.6 £60.0 £23.6 £23.6 £23.6 £23.6 £23.6 £23.6 £23.6 £23.6 £23.6 £23.6 £23.6 £161.2 £26.0 £120.0 £121.2 £220.3 £123.6 £161.2 £220.3 £123.6 £161.2 £220.3 £123.6 £161.2 £123.6 £161.2 £123.6 £161.2 £123.6 £161.2 £172.0 £188.8 £106.4 £137.6 £217.0 £187.0 £217.0
	Tablets Inc. Into kerb sets 18" x 18" Children's keadstone Children's kerbs Cremation (strewn) Double cremations (for second cremation) Medical referee fee Environmental levy Mercury abatement Direct Cremation Foetal Urn Card foetal urn Children's Kerbs Wooden casket Adut cardboard Interment of cremated remains Postage of ashes Disinter cremated remains from the crematorium grounds Cancelation fee Usage of chapel facilities for additional half hour Usage of chapel facilities for additional half hour Book of remembrance 2 line entry Book of remembrance 5 line entry Book of remembrance 5 line entry Book of remembrance 5 line entry Book of remembrance 6 line entry Rose bush & plaque for 5 years (100mm x 55mm) Renew rose standard & plaque for 5 years Renew rose standard and plaque for 5 years Additional/joint plaque to existing rose (100mm x 55mm) Bronze plaque for 25 years Renew rose standard and plaque for 5 years Reherw rose standard and plaque for 5 years	Discretionary Discretionary	per burial / cremation per burial / cremation	£155.8 £99.9 £99.9 £99.9 £967.5 £425.7 £20.0 £48.3 £395.0 £23.6 £60.0 £23.6 £23.6 £23.6 £23.6 £23.6 £23.6 £23.6 £23.6 £23.6 £23.6 £23.6 £23.6 £23.6 £23.6 £112.2 £37.6 £120.0 £121.2 £122.0 £123.6 £161.2 £226.0 £123.6 £161.2 £223.6 £113.6 £123.6 £113.6 £123.6 £114.1 £123.6 £114.1 £123.6 £114.1 £112.2 £114.1 £117.6
	Tablets Inc. Into kerb sets 18" x 18" Children's headstone Children's kerbs Cremation (strewn) Double cremations (for second cremation) Medical referee fee Environmental levy Mercury abatement Direct Cremation Foetal Urn Card foetal urn Child or Baby urns inc. wooden baby urns Plastic urns Wooden casket Adult cardboard Interment of cremated remains Postage of ashes Disinter cremated remains from the crematorium grounds Cancelation fee Usage of chapel facilities for additional half hour Usage of chapel facilities for additional half nour or part thereof without prior in Handling charge for non crematorium supplied Urns Book of remembrance 2 line entry Book of Remembrance 5 line entry Book of remembrance 8 line entry Rose standard & plaque for 5 years (100mm x 55mm) Renew rose bush and plaque for 5 years Renew rose standard and plaque for 5 years Renew bronze plaque with joint within first 10 years of lease period Bronze plaque for 25 yrs. (175mm x 67mm) Renew marble plaque Replace bronze plaque for 25 yrs.	Discretionary Discretionary	per burial / cremation per burial / cremation	£155.8 £99.9 £99.9 £967.5 £425.7 £20.0 £395.0 £23.6 £23.6 £23.6 £23.6 £23.6 £23.6 £23.6 £23.6 £23.6 £23.6 £23.6 £23.6 £23.6 £182.0 £182.0 £182.0 £182.0 £120.0 £182.0 £120.3 £121.0 £122.3 £122.3 £122.3 £122.3 £122.0 £122.0 £123.6 £141.2 £220.3 £123.6 £141.2 £220.3 £123.6 £241.2 £241.2 £230.0 £230.0 £230.0 £230.0 £230.0 </td
	Tablets Inc. Into kerb sets 18" x 18" Children's headstone Children's kerbs Cremation (strewn) Double cremations (for second cremation) Medical referee fee Environmental levy Mercury abatement Direct Cremation Foetal Urn Card foetal urn Child or Baby urns inc. wooden baby urns Plastic urns Wooden casket Adult cardboard Interment of cremated remains Postage of ashes Disinter cremated remains from the crematorium grounds Cancelation fee Usage of chapel facilities for additional half hour Usage of chapel facilities for additional half nour or part thereof without prior or handling charge for non crematorium supplied Urns Book of remembrance 2 line entry Book of Remembrance 5 line entry Book of remembrance 5 line entry Rose standard and plaque for 5 years Retw rose standard and plaque for 5 years Renew rose bush and plaque for 5 years Replace bronze plaque with joint within first 10 years of lease period Bronze plaque for 25 yrs. (175mm x 67mm) Renew marble plaque Extra posy holder for marble plaque	Discretionary Discretionary	per burial / cremation per burial / cremation	£155.8 £99.9 £99.9 £99.9 £967.5 £425.7 £20.0 £23.6 £355.0 £23.6 £161.2 £120.0 £123.6 £161.2 £123.6 £161.2 £172.0 £182.8 £161.2 £172.0 £182.6 £182.7 £183.8 £106.4 £1370.0 £20.0 £21.8 £22.5 <tr< td=""></tr<>
	Tablets Inc. Into kerb sets 18" x 18" Children's kerbs Cremation (strewn) Double cremations (for second cremation) Medical referee fee Environmental levy Mercury abatement Direct Cremation Foetal Urn Card foetal urn Children's Kerbs Wooden casket Adut cardboard Interment of cremated remains Postage of ashes Disinter cremated remains from the crematorium grounds Cancelation fee Usage of chapel facilities for additional half hour Usage of chapel facilities for additional half hour Usage of chapel facilities for additional half hour or part thereof without prior n Handling Charles for no crematorium supplied Ums Book of remembrance 8 line entry Book of remembrance 5 line entry	Discretionary Discretionary	per burial / cremation per burial / cremation	£155.8 £99.9 £99.9 £967.5 £425.7 £20.0 £395.0 £23.6 £59.1 £23.6 £59.1 £23.6 £23.6 £23.6 £23.6 £23.6 £23.6 £23.6 £23.6 £23.6 £182.0 £182.0 £182.0 £182.0 £120.0 £182.0 £121.2 £122.3 £122.4 £122.2 £122.2 £122.2 £122.0 £141.2 £122.0 £141.2 £122.0 £141.2 £122.0 £141.2 £141.2 £141.2 £141.2 £141.2 £141.2 £141.2 £141.2 £141.2 </td
	Tablets Inc. Into kerb sets 18" x 18" Children's headstone Children's kerbs Cremation (strewn) Double cremations (for second cremation) Medical referee fee Environmental levy Mercury abatement Direct Cremation Foetal Urn Card foetal urn Child or Baby urns inc. wooden baby urns Plastic urns Wooden casket Adult cardboard Interment of cremated remains Postage of ashes Disinter cremated remains from the crematorium grounds Cancelation fee Usage of chapel facilities for additional half hour Usage of chapel facilities for additional half nour or part thereof without prior or handling charge for non crematorium supplied Urns Book of remembrance 2 line entry Book of Remembrance 5 line entry Book of remembrance 5 line entry Rose standard and plaque for 5 years Retw rose standard and plaque for 5 years Renew rose bush and plaque for 5 years Replace bronze plaque with joint within first 10 years of lease period Bronze plaque for 25 yrs. (175mm x 67mm) Renew marble plaque Extra posy holder for marble plaque	Discretionary Discretionary	per burial / cremation per burial / cremation	£155.8 £99.9 £99.9 £99.9 £967.5 £425.7 £20.0 £23.6 £355.0 £23.6 £161.2 £120.0 £123.6 £161.2 £123.6 £161.2 £172.0 £182.8 £161.2 £172.0 £182.6 £182.7 £183.8 £106.4 £1370.0 £20.0 £21.8 £22.5 <tr< td=""></tr<>

Penistone & Thurnscoe cemetery plaques (perpetuity 175mm x 67mm)	Discretionary	per burial / cremation	£280.00
Plaque for Garden seat (at home) Wombwell railing plaque	Discretionary Discretionary	per burial / cremation per burial / cremation	£70.00 £80.00
baby memorial plaque Thurnscoe & Wombwell	Discretionary	per burial / cremation	£60.00
Sanctum 2000 15 years Renew sanctum 2000 10 years	Discretionary Discretionary	per burial / cremation per burial / cremation	£790.13 £537.50
Hoyland New niche for 25 yrs.	Discretionary	per burial / cremation	£140.00
Hoyland Re-open niche Hoyland Memorial plaque for 25 yrs. (123mm x 73mm)	Discretionary Discretionary	per burial / cremation per burial / cremation	£105.00 £151.58
Renew Hoyland columbarium niche for 25 yrs	Discretionary	per burial / cremation	£96.75
Hoyland Renew wall plaque for 25 yrs.	Discretionary	per burial / cremation	£96.75
Memorial seat plaque for 15 yrs. (200mm x 63mm) Renew memorial seat plaque for 15 yrs.	Discretionary Discretionary	per burial / cremation per burial / cremation	£299.00 £182.75
Extra plaque for garden seat	Discretionary	per burial / cremation	£64.50
Pet Cremation Fees Small Pets	Discretionary	per cremation	£74.18
Rabbits & Cat	Discretionary	per cremation	£99.00
Small Dog Medium Sized Dog	Discretionary Discretionary	per cremation per cremation	£160.00 £182.75
Large Dog Extra Large Dog	Discretionary Discretionary	per cremation per cremation	£225.75 £322.50
Collect & Delivery	Discretionary	per cremation	£60.00
Wooden Casket Same Day Cremation additional Charge	Discretionary Discretionary	per cremation per cremation	£35.00 £50.00
PARKS SERVICES			
Fairs & Circuses	Discretionary		£240.00
	-		
Grange Lane	Discretionary		£470.00
Playground Inspections - Yearly	Discretionary	Per Inspection	£68.00
Playground Inspections - Bi Monthly	Discretionary	Per Inspection	£68.00
Football Pitch Adult	Discretionary	Per Season	£478.00
	-		
Football Pitch Junior	Discretionary	Per Season	£247.00
Football Cat A Adult	Discretionary	Per Season	£671.00
Football Cat A Junior	Discretionary	Per Season	£345.00
Football Cat B Adult	Discretionary	Per Season	£610.00
Football Cat B Junior	Discretionary	Per Season	£320.00
	-		
Football Cat C Adult	Discretionary	Per Season	£550.00
Football Cat C Junior	Discretionary	Per Season	£284.00
Mini Soccer	Discretionary	Per Season	£164.00
PLACE HEALTH & ADULT SOCIAL CARE			
Adult & Wellbeing ADULT ASSESSMENT AND CARE MANAGEMENT			
Client Care Contributions - covers charges made by service users eligib		Fees based on ability	
for social care support towards their assessed care costs (residential, nursi and community based care e.g. homecare).	ng Discretionary	to pay	Determined individually
Community based support: Shared Lives	Discretionary	Board Payment per week	£50.00
Community based support: Shared Lives	Discretionary	HB claim payment per	£58.07
Provider Services	Diccionary	week	200.01
Assisted Living Technology			
	Discretionen	Wookly oborgo	
Alarm + Intercom Alarm + Intercom + non timed telecare	Discretionary Discretionary	Weekly charge Weekly charge	£1.46 £2.07
	Discretionary Discretionary	Weekly charge Weekly charge	
Alarm + Intercom + non timed telecare Alarm + Intercom + timed telecare non timed telecare only timed telecare only	Discretionary Discretionary Discretionary Discretionary	Weekly charge Weekly charge Weekly charge Weekly charge	£2.07 £2.63 £0.62 £1.18
Alarm + Intercom + non timed telecare Alarm + Intercom + timed telecare non timed telecare only timed telecare only GSM Alarm + smoke alarm + intercom Alarm 1 service user	Discretionary Discretionary Discretionary Discretionary Discretionary Discretionary	Weekly charge Weekly charge Weekly charge Weekly charge Weekly charge Weekly charge	£2.07 £2.63 £0.62 £1.18 £3.42 £3.76
Alarm + Intercom + non timed telecare Alarm + Intercom + timed telecare non timed telecare only timed telecare only GSM Alarm + smoke alarm + intercom Alarm 1 service user Alarm 2 service users	Discretionary Discretionary Discretionary Discretionary Discretionary Discretionary Discretionary	Weekly charge	£2.07 £2.63 £0.62 £1.18 £3.42 £3.76 £5.79
Alarm + Intercom + non timed telecare Alarm + Intercom + timed telecare non timed telecare only timed telecare only GSM Alarm + smoke alarm + intercom Alarm 1 service user Alarm 2 service users Alarm 3 service users Alarm 4 service users	Discretionary Discretionary Discretionary Discretionary Discretionary Discretionary Discretionary Discretionary	Weekly charge Weekly charge Weekly charge Weekly charge Weekly charge Weekly charge Weekly charge Weekly charge Weekly charge	£2.07 £2.63 £0.62 £1.18 £3.42 £3.76 £5.79 £7.82 £9.85
Alarm + Intercom + non timed telecare Alarm + Intercom + timed telecare non timed telecare only GSM Alarm + smoke alarm + intercom Alarm 1 service user Alarm 2 service users Alarm 4 service users Alarm 4 service users Alarm 1 service users Alarm 4 service users Alarm 1 service user non timed telecare Alarm 1 service user non timed telecare	Discretionary Discretionary Discretionary Discretionary Discretionary Discretionary Discretionary Discretionary Discretionary Discretionary Discretionary	Weekly charge Weekly charge Weekly charge Weekly charge Weekly charge Weekly charge Weekly charge Weekly charge Weekly charge	22.07 £2.63 £0.62 £3.76 £5.79 £7.82 £9.85 £4.38 £4.94
Alarm + Intercom + non timed telecare Alarm + Intercom + timed telecare non timed telecare only timed telecare only GSM Alarm + smoke alarm + intercom Alarm 1 service user Alarm 3 service users Alarm 3 service users Alarm 4 service users Alarm 4 service users Alarm 1 service user not timed telecare Alarm 1 service user plus timed telecare Alarm 1 service user	Discretionary Discretionary Discretionary Discretionary Discretionary Discretionary Discretionary Discretionary Discretionary Discretionary Discretionary Discretionary	Weekly charge Weekly charge	22.07 22.63 20.62 11.18 23.76 25.79 27.82 29.85 24.38 24.34 24.34 24.94 24.94 24.94
Alarm + Intercom + non timed telecare Alarm + Intercom + timed telecare non timed telecare only timed telecare only GSM Alarm + smoke alarm + intercom Alarm 1 service user Alarm 3 service users Alarm 4 service users Alarm 4 service users Alarm 1 service users Alarm 1 service users Alarm 1 service user non timed telecare Alarm 1 service user plus timed telecare Alarm 1 service user Alarm 1 service user Alarm 2 service users Alarm 2 service users	Discretionary Discretionary Discretionary Discretionary Discretionary Discretionary Discretionary Discretionary Discretionary Discretionary Discretionary Discretionary Discretionary	Weekly charge Weekly charge	£2.07 £2.63 £0.62 £1.18 £3.42 £3.76 £7.82 £9.85 £4.38 £4.38 £4.38 £4.38 £5.79 £7.82 £9.85 £4.38 £4.941 £7.28 £9.85
Alarm + Intercom + non timed telecare Alarm + Intercom + timed telecare non timed telecare only GSM Alarm + smoke alarm + intercom Alarm 1 service user Alarm 2 service users Alarm 4 service users Alarm 4 service users Alarm 1 service users Alarm 4 service users Alarm 1 service user non timed telecare Alarm 1 service user Alarm 3 service users Alarm 4 service users Alarm 5 service users	Discretionary Discretionary Discretionary Discretionary Discretionary Discretionary Discretionary Discretionary Discretionary Discretionary Discretionary Discretionary Discretionary Discretionary Discretionary Discretionary Discretionary	Weekly charge Weekly charge	£2.07 £2.63 £1.18 £3.42 £3.76 £5.79 £7.82 £9.85 £4.38 £24.21 £7.82 £9.85 £4.38 £2.42 £5.82 £9.86 £1.24 £12.44 £15.01
Alarm + Intercom + non timed telecare Alarm + Intercom + timed telecare non timed telecare only timed telecare only GSM Alarm + smoke alarm + intercom Alarm 1 service users Alarm 3 service users Alarm 4 service users Alarm 1 service users Alarm 1 service users Alarm 1 service user Alarm 1 service user Alarm 1 service user plus timed telecare Alarm 1 service users Alarm 1 service users Alarm 3 service users Alarm 3 service users Alarm 4 service users Alarm 3 service users Alarm 4 service users Alarm 4 service users Alarm 4 service users Alarm 4 service users	Discretionary Discretionary Discretionary Discretionary Discretionary Discretionary Discretionary Discretionary Discretionary Discretionary Discretionary Discretionary Discretionary Discretionary	Weekly charge Weekly charge	£2.07 £2.63 £0.62 £1.18 £3.76 £5.79 £7.82 £9.85 £4.38 £9.86 £9.86 £12.44 £15.11
Alarm + Intercom + non timed telecare Alarm + Intercom + timed telecare non timed telecare only timed telecare only GSM Alarm + smoke alarm + intercom Alarm 1 service user Alarm 3 service users Alarm 4 service users Alarm 4 service users Alarm 1 service user non timed telecare Alarm 1 service user Alarm 1 service user Alarm 1 service user Alarm 2 service users Alarm 2 service users Alarm 4 service users Alarm 5 service users Alarm 4 service users Alarm 5 service users Alarm 4 service users Alarm 5 service users Alarm 4 non timed telecare 1 service users Alarm + non timed telecare 2 service users	Discretionary Discretionary	Weekly charge Weekly charge	$\begin{array}{c} \pm 2.07 \\ \pm 2.63 \\ \pm 0.62 \\ \pm 1.18 \\ \pm 3.76 \\ \pm 5.78 \\ \pm 2.85 \\ \pm 2.8$
Alarm + Intercom + non timed telecare Aarm + Intercom + timed telecare non timed telecare only timed telecare only GSM Alarm + smoke alarm + intercom Alarm 1 service user Alarm 2 service users Alarm 3 service users Alarm 1 service users Alarm 2 service users Alarm 3 service users Alarm 4 service users Alarm 4 service users Alarm 4 service users Alarm 4 non timed telecare 1 service users Alarm + non timed telecare 2 service users Alarm + non timed telecare 3 service users Alarm + non timed telecare 4 service users Alarm + non timed telecare 5 service users	Discretionary Discretionary	Weekly charge Weekly charge	$\begin{array}{c} \pm 2.07 \\ \pm 2.63 \\ \pm 2.07 \\ \pm 2.63 \\ \pm 2.05 \\ \pm 2.0$
Alarm + Intercom + non timed telecare Alarm + Intercom + timed telecare non timed telecare only timed telecare only GSM Alarm + smoke alarm + intercom Alarm 1 service user Alarm 3 service users Alarm 4 service user Alarm 1 service user Alarm 2 service users Alarm 1 service users Alarm 2 service users Alarm 3 service users Alarm 4 service users Alarm 5 service users Alarm 5 service users Alarm 6 service users Alarm 7 service users Alarm 7 service users Alarm 7 service users Alarm 1 service users Alarm + non timed telecare 1 service users Alarm + non timed telecare 3 service users Alarm + non timed telecare 4 service users Alarm + non timed telecare 5 service users Alarm + non timed telecare 4 service users Alarm + non timed telecare 5 service users Alarm + non timed telecare + mobile care 1 service user	Discretionary Discretionary	Weekly charge Weekly charge	£2.07 £2.63 £2.63 £0.62 £1.18 £3.42 £3.76 £5.79 £7.82 £9.85 £4.38 £9.86 £12.44 £15.01 £5.790 £10.48 £13.05 £16.63 £16.63 £16.63 £6.44
Alarm + Intercom + non timed telecare Alarm + Intercom + timed telecare non timed telecare only timed telecare only GSM Alarm + smoke alarm + intercom Alarm 1 service user Alarm 3 service users Alarm 4 service users Alarm 1 service user non timed telecare Alarm 1 service user Alarm 1 service user non timed telecare Alarm 1 service user Alarm 2 service users Alarm 2 service users Alarm 4 service users Alarm 5 service users Alarm 4 service users Alarm 5 service users Alarm 4 non timed telecare 1 service users Alarm + non timed telecare 2 service users Alarm + non timed telecare 3 service users Alarm + non timed telecare 3 service users Alarm + non timed telecare 4 service users Alarm + non timed telecare 5 service users Alarm + non timed telecare 5 service users Alarm + non timed telecare 5 service users Alarm + non timed telecare 7 service users Alarm + n	Discretionary Discretionary	Weekly charge Weekly charge	1 1
Alarm + Intercom + non timed telecare Aarm + Intercom + timed telecare non timed telecare only timed telecare only GSM Alarm + smoke alarm + intercom Alarm 1 service user Alarm 5 service users Alarm 4 service users Alarm 5 service users Alarm 1 service user Alarm 2 service users Alarm 1 service user non timed telecare Alarm 1 service users Alarm 2 service users Alarm 2 service users Alarm 4 service users Alarm 4 service users Alarm 5 service users Alarm 4 service users Alarm 5 service users Alarm 4 service users Alarm 4 service users Alarm 5 service users Alarm + non timed telecare 1 service users Alarm + non timed telecare 3 service users Alarm + non timed telecare 4 service users Alarm + non timed telecare 5 service users Alarm + timed telecare 2 service users Alarm + timed telecare 4 service users <	Discretionary Discretionary	Weekly charge Weekly charge	£2.07 £2.63 £0.62 £1.18 £3.76 £7.82 £9.85 £4.38 £9.85 £12.41 £17.82 £9.85 £4.38 £9.85 £12.41 £15.79 £12.43 £15.82 £13.81 £13.95 £15.83 £15.83 £6.44 £5.88 £11.04 £13.61
Alarm + Intercom + non timed telecare Alarm + Intercom + timed telecare non timed telecare only timed telecare only GSM Alarm + smoke alarm + intercom Alarm 1 service users Alarm 3 service users Alarm 4 service users Alarm 1 service users Alarm 2 service users Alarm 3 service users Alarm 4 service users Alarm 5 service users Alarm + non timed telecare 1 service users Alarm + non timed telecare 2 service users Alarm + non timed telecare 4 service users Alarm + non timed telecare 4 service users Alarm + non timed telecare 5 service users Alarm + timed telecare 5 service users Alarm + timed telecare 5 service users Alarm + timed telecare 6 service users Alarm + timed telecare 6 service users Alarm + t	Discretionary Discretionary	Weekly charge Weekly charge	£2.07 £2.63 £2.63 £0.62 £1.18 £3.42 £3.76 £5.79 £7.82 £9.85 £4.38 £9.86 £1.11 £7.82 £9.85 £4.38 £9.86 £1.11 £7.28 £9.86 £12.44 £15.01 £5.32 £7.90 £10.48 £10.48 £16.63 £6.44 £5.88 £8.46 £11.04 £13.61 £11.04
Alarm + Intercom + non timed telecare Alarm + Intercom + timed telecare non timed telecare only timed telecare only GSM Alarm + smoke alarm + intercom Alarm 1 service user Alarm 3 service users Alarm 4 service user Alarm 4 service user Alarm 5 service user Alarm 1 service user Alarm 1 service user Alarm 1 service user Alarm 2 service users Alarm 1 service user Alarm 2 service users Alarm 3 service users Alarm 4 service users Alarm 5 service users Alarm 5 service users Alarm 4 non timed telecare 1 service users Alarm + non timed telecare 3 service users Alarm + non timed telecare 3 service users Alarm + non timed telecare 4 service users Alarm + non timed telecare 5 service users Alarm + timed telecare 6 service users Alarm + timed telecare 6 service users Alarm + timed telecare	Discretionary Discretionary	Weekly charge Weekly charge	£2.07 £2.63 £2.63 £1.18 £3.76 £5.79 £7.82 £9.85 £4.38 £4.43 £15.79 £17.22 £9.85 £4.38 £9.86 £12.44 £15.01 £5.790 £10.48 £13.05 £13.05 £15.63 £11.04 £5.88 £11.04 £13.81 £17.31 £19.89 £17.31
Alarm + Intercom + non timed telecare Alarm + Intercom + timed telecare non timed telecare only GSM Alarm + smoke alarm + intercom Alarm 1 service user Alarm 3 service users Alarm 3 service users Alarm 4 service users Alarm 1 service user Alarm 1 service user Alarm 1 service user non timed telecare Alarm 1 service user non timed telecare Alarm 2 service users Alarm 1 service users Alarm 2 service users Alarm 4 service users Alarm 5 service users Alarm 4 service users Alarm 5 service users Alarm 4 non timed telecare 1 service users Alarm + non timed telecare 2 service users Alarm + non timed telecare 3 service users Alarm + non timed telecare 4 service users Alarm + non timed telecare 5 service users Alarm + non timed telecare 4 service users Alarm + non timed telecare 5 service users Alarm + timed telecare 4 service users Alarm + timed telecare 5 service users	Discretionary Discretionary	Weekly charge Weekly charge	£2.07 £2.63 £2.63 £1.18 £3.76 £5.79 £7.82 £9.85 £4.38 £15.79 £17.82 £9.85 £4.38 £12.44 £15.79 £12.44 £15.01 £5.88 £13.05 £13.05 £15.88 £11.04 £13.05 £14.38 £11.04 £12.44 £13.05 £10.48 £13.05 £10.41 £13.05 £11.04 £13.05 £14.63 £14.63 £14.63 £14.63 £14.63 £14.73 £15.83 £14.73 £17.90 £17.91 £19.81 £17.91 £19.81 £17.91 £19.81
Alarm + Intercom + non timed telecare Aarm + Intercom + timed telecare non timed telecare only timed telecare only GSM Alarm + smoke alarm + intercom Alarm 1 service user Alarm 1 service users Alarm 1 service users Alarm 2 service users Alarm 3 service users Alarm 1 service users Alarm 1 service users Alarm 1 service users Alarm 1 service users Alarm 2 service users Alarm 3 service users Alarm 3 service users Alarm 4 service users Alarm 5 service users Alarm 4 service users Alarm 5 service users Alarm 4 service users Alarm 5 service users Alarm 6 service users Alarm 7 non timed telecare 1 service users Alarm 8 non timed telecare 2 service users Alarm 9 non timed telecare 4 service users Alarm 9 non timed telecare 4 service users Alarm 9 non timed telecare 5 service users Alarm 9 non timed telecare 5 service users Alarm 1 timed telecare 5 service users Alarm 1 timed telecare 5 service users Alarm 1 timed telecare 5	Discretionary Discretionary	Weekly charge Weekly charge	$\begin{array}{c} \pm 2.07 \\ \pm 2.63 \\ \pm 2.6$
Alarm + Intercom + non timed telecare Alarm + Intercom + timed telecare non timed telecare only GSM Alarm + smoke alarm + intercom Alarm 1 service user Alarm 1 service users Alarm 1 service users Alarm 1 service users Alarm 1 service users Alarm 1 service user Alarm 1 service user non timed telecare Alarm 2 service users Alarm 2 service users Alarm 1 service user Alarm 2 service users Alarm 3 service users Alarm 4 service users Alarm 4 service users Alarm 5 service users Alarm 5 service users Alarm 5 non timed telecare 1 service user Alarm + non timed telecare 2 service users Alarm + non timed telecare 3 service users Alarm + non timed telecare 4 service users Alarm + non timed telecare 4 service users Alarm + timed telecare 4 service users Alarm + timed telecare 5 service users Alarm + timed telecare 6 service users Alarm + timed t	Discretionary Discretionary	Weekly charge Weekly charge	1 1
Alarm + Intercom + non timed telecare Alarm + Intercom + timed telecare non timed telecare only GSM Alarm + smoke alarm + intercom Alarm 1 service users Alarm 3 service users Alarm 4 service users Alarm 1 service user Alarm 2 service users Alarm 1 service user Alarm 1 service user Alarm 1 service user Alarm 1 service user loss for telecare Alarm 1 service users Alarm 1 service users Alarm 2 service users Alarm 3 service users Alarm 4 service users Alarm 5 service users Alarm 5 service users Alarm + non timed telecare 1 service users Alarm + non timed telecare 3 service users Alarm + non timed telecare 3 service users Alarm + non timed telecare 5 service users Alarm + non timed telecare 5 service users Alarm + timed te	Discretionary Discretionary	Weekly charge Weekly charge	12:07 12:207 12:207 12:207 12:207 11:18 12:376 15:376 15:376 15:376 15:376 15:376 15:376 15:376 15:376 15:376 15:376 15:376 15:376 15:372 15:30 15:30 15:30 15:31 15:32 11:04 11:305
Alarm + Intercom + non timed telecare Aarm + Intercom + timed telecare non timed telecare only Utimed telecare only GSM Alarm + smoke alarm + intercom Alarm 1 service user Alarm 1 service users Alarm 1 service users Alarm 2 service users Alarm 1 service users Alarm 2 service users Alarm 3 service users Alarm 4 service users Alarm 4 service users Alarm 5 service users Alarm 5 service users Alarm 6 service users Alarm 7 service users Alarm 7 non timed telecare 1 service users Alarm + non timed telecare 5 service users Alarm + timed telecare 6 service users Alarm + timed telecare 6 service users Alarm + timed telecare 6 service users Alarm	Discretionary Discretionary	Weekly charge Weekly charge	$\begin{array}{c} \pm 2.07 \\ \pm 2.07 \\ \pm 2.63 \\ \pm 2.63 \\ \pm 0.62 \\ \pm 1.18 \\ \pm 0.62 \\ \pm 0.6$
Alarm + Intercom + non timed telecare Alarm + Intercom + timed telecare non timed telecare only GSM Alarm + smoke alarm + intercom Alarm 1 service user Alarm 1 service users Alarm 2 service users Alarm 1 service user Alarm 4 service users Alarm 1 service user Alarm 1 service user Alarm 1 service user non timed telecare Alarm 1 service users Alarm 1 service users Alarm 2 service users Alarm 3 service users Alarm 4 service users Alarm 4 service users Alarm 5 service users Alarm 5 service users Alarm 4 non timed telecare 1 service users Alarm + non timed telecare 3 service users Alarm + non timed telecare 4 service users Alarm + non timed telecare 5 service users Alarm + non timed telecare 5 service users Alarm + timed t	Discretionary Discretionary	Weekly charge Weekly charge	12.07 12.267 12.63 12.63 13.62 14.18 15.76 15.77 15.76 15.79 15.72 15.73 14.38 15.79 15.79 15.79 15.79 15.79 15.79 15.79 10.48 11.04 12.53 11.04 12.53 11.04 12.53 11.04 12.53 11.04 12.53 11.04 12.53 11.04 12.53 11.04 12.53 11.04 11.04 11.04 11.04 11.04 11.04 11.04 11.04 11.04 11.04 11.04 11.04<
Alarm + Intercom + non timed telecare Aarm + Intercom + timed telecare non timed telecare only GSM Alarm + smoke alarm + intercom Alarm 1 service user Alarm 3 service users Alarm 3 service users Alarm 4 service users Alarm 1 service user Alarm 1 service user Alarm 1 service users Alarm 1 service users Alarm 1 service user non timed telecare Alarm 2 service users Alarm 2 service users Alarm 4 service users Alarm 5 service users Alarm 5 service users Alarm 4 non timed telecare 1 service users Alarm + non timed telecare 2 service users Alarm + non timed telecare 3 service users Alarm + non timed telecare 3 service users Alarm + non timed telecare 4 service users Alarm + non timed telecare 5 service users Alarm + timed telecare 5 service users </td <td>Discretionary Discretionary</td> <td>Weekly charge Weekly charge</td> <td>£2.07 £2.63 £1.18 £3.76 £5.79 £7.82 £9.85 £4.38 £1.11 £7.82 £9.85 £4.38 £4.38 £1.244 £15.01 £5.82 £9.86 £12.44 £15.01 £5.32 £7.90 £10.48 £13.05 £15.83 £14.30 £11.04 £5.83 £14.30 £17.00 £15.83 £17.82 £17.82 £17.82 £17.82 £17.82 £17.82 £17.82 £17.82 £17.82 £17.82 £17.82 £17.82 £17.82 £17.82 £17.82 £17.82 £17.83 £2.84</td>	Discretionary Discretionary	Weekly charge Weekly charge	£2.07 £2.63 £1.18 £3.76 £5.79 £7.82 £9.85 £4.38 £1.11 £7.82 £9.85 £4.38 £4.38 £1.244 £15.01 £5.82 £9.86 £12.44 £15.01 £5.32 £7.90 £10.48 £13.05 £15.83 £14.30 £11.04 £5.83 £14.30 £17.00 £15.83 £17.82 £17.82 £17.82 £17.82 £17.82 £17.82 £17.82 £17.82 £17.82 £17.82 £17.82 £17.82 £17.82 £17.82 £17.82 £17.82 £17.83 £2.84
Alarm + Intercom + non timed telecare Aarm + Intercom + timed telecare non timed telecare only Utimed telecare only GSM Alarm + smoke alarm + intercom Alarm 1 service user Alarm 1 service users Alarm 1 service users Alarm 2 service users Alarm 1 service user non timed telecare Alarm 1 service user non timed telecare Alarm 1 service user Alarm 1 service users Alarm 3 service users Alarm 4 service users Alarm 4 service users Alarm 4 service users Alarm 4 service users Alarm 5 service users Alarm 4 service users Alarm 5 service users Alarm 4 service users Alarm 5 service users Alarm 4 non timed telecare 1 service users Alarm + non timed telecare 5 service users Alarm + timed telecare 6 service use	Discretionary Discretionary	Weekly charge Weekly charge	12.07 12.267 12.63 12.63 13.62 14.18 15.76 15.77 15.76 15.79 15.72 15.73 14.38 15.79 15.79 15.79 15.79 15.79 15.79 15.79 10.48 11.04 12.53 11.04 12.53 11.04 12.53 11.04 12.53 11.04 12.53 11.04 12.53 11.04 12.53 11.04 12.53 11.04 11.04 11.04 11.04 11.04 11.04 11.04 11.04 11.04 11.04 11.04 11.04<
Alarm + Intercom + non timed telecare Aarm + Intercom + timed telecare non timed telecare only Utimed telecare only GSM Alarm + smoke alarm + intercom Alarm 1 service users Alarm 3 service users Alarm 3 service users Alarm 4 service users Alarm 1 service users Alarm 2 service users Alarm 4 service users Alarm 5 service users Alarm 4 service users Alarm 5 service users Alarm 5 service users Alarm + non timed telecare 1 service users Alarm + non timed telecare 3 service users Alarm + non timed telecare 3 service users Alarm + non timed telecare 5 service users Alarm + timed telecare 2 service users Alarm + timed telecare 2 service users Alarm + timed telecare 5 service users	Discretionary Discretionary	Weekly charge Weekly charge	12.07 12.267 12.63 12.63 13.62 14.18 15.76 15.77 15.76 15.79 15.72 15.73 14.38 15.79 15.79 15.79 15.79 15.79 15.79 15.79 10.48 11.04 12.53 11.04 12.53 11.04 12.53 11.04 12.53 11.04 12.53 11.04 12.53 11.04 12.53 11.04 12.53 11.04 11.04 11.04 11.04 11.04 11.04 11.04 11.04 11.04 11.04 11.04 11.04<
Alarm + Intercom + non timed telecare Aarm + Intercom + timed telecare non timed telecare only timed telecare only GSM Alarm + smoke alarm + intercom Alarm 1 service user Alarm 1 service users Alarm 1 service users Alarm 2 service users Alarm 1 service user non timed telecare Alarm 1 service user non timed telecare Alarm 1 service user Alarm 2 service users Alarm 3 service users Alarm 4 service users Alarm 4 service users Alarm 4 service users Alarm 5 service users Alarm 4 service users Alarm 5 service users Alarm 5 service users Alarm 6 service users Alarm 7 non timed telecare 1 service users Alarm + non timed telecare 5 service users Alarm + timed te	Discretionary Discretionary	Weekly charge Weekly charge	$\begin{array}{c} \begin{array}{c} \begin{array}{c} 22.07\\ \hline \\ \hline \\ & \\ \hline \\ \\ & \\ \hline \\ \\ & \\ \hline \\ \\ \hline \\ \\ \\ \hline \\ \hline \\ \\ \hline \\ \hline \\ \\ \hline \\ \\ \hline \\ \hline \\ \\ \hline \\ \\ \hline \\ \\ \hline \\ \hline \\ \\ \hline \\ \hline \\ \\ \hline \hline \\ \hline \\ \hline \\ \hline \\ \hline \hline \\ \hline \\ \hline \\ \hline \hline \hline \\ \hline \hline \hline \\ \hline \hline \\ \hline \hline \hline \\ \hline \hline \\ \hline \hline \hline \\ \hline \hline \hline \\ \hline \hline \hline \\ \hline \hline \hline \hline \hline \\ \hline \hline \hline \hline \hline \hline \hline \\ \hline \hline$
Alarm + Intercom + non timed telecare Aarm + Intercom + timed telecare non timed telecare only Utimed telecare only GSM Alarm + smoke alarm + intercom Alarm 1 service users Alarm 3 service users Alarm 3 service users Alarm 4 service users Alarm 1 service user on timed telecare Alarm 1 service users Alarm 2 service users Alarm 4 service users Alarm 5 service users Alarm 4 service users Alarm 5 service users Alarm + non timed telecare 1 service users Alarm + non timed telecare 3 service users Alarm + non timed telecare 3 service users Alarm + non timed telecare 5 service users Alarm + non timed telecare 5 service users Alarm + timed telecare 5 service users Alarm + timed telecare 2 service users Alarm + timed telecare 5 service users Alarm + timed	Discretionary Discretionary	Weekly charge Weekly charge Weekly charge Weekly charge Weekly charge We	£2.07 £2.63 £2.63 £2.63 £2.63 £3.76 £5.79 £7.82 £9.85 £4.38 £4.494 £4.71 £7.28 £9.86 £12.44 £15.01 £5.790 £10.48 £13.05 £10.48 £11.04 £13.05 £14.38 £6.34 £13.05 £14.48 £6.34 £13.05 £14.68 £13.61 £11.04 £13.81 £14.93 £14.93 £13.81 £17.90 £13.81 £13.81 £14.93 £13.81 £13.81 £13.83 £13.84 £13.81 £13.83 £13.84 £13.85 £13.85 <
Alarm + Intercom + non timed telecare Narm + Intercom + timed telecare non timed telecare only GSM Alarm + smoke alarm + intercom Alarm 1 service user Alarm 1 service user Alarm 1 service users Alarm 1 service users Alarm 1 service users Alarm 1 service users Alarm 1 service user Alarm 2 service users Alarm 2 service users Alarm 3 service users Alarm 4 service users Alarm 4 service users Alarm 4 service users Alarm 4 service users Alarm 5 service users Alarm 4 service users Alarm 5 service users Alarm 6 service users Alarm 7 non timed telecare 3 service users Alarm + non timed telecare 3 service users Alarm + non timed telecare 5 service users Alarm + non timed telecare 5 service users Alarm + timed telecare 5 service users Alarm + non timed telecare 5 service users Alarm + timed telecare 5 service users Alarm + non timed telecare 5 service users Alarm + timed telecare 5 service users Alarm + timed telecare 5 service users	Discretionary Discretionary	Weekly charge Weekly charge Weekly charge	£2.07 £2.63 £0.62 £1.18 £3.76 £5.79 £7.82 £9.85 £4.38 £4.38 £4.38 £4.38 £4.38 £1.11 £7.82 £9.85 £4.38 £4.38 £4.38 £1.501 £1.244 £15.01 £15.32 £7.90 £10.48 £13.05 £15.63 £10.48 £13.05 £15.63 £10.44 £5.88 £8.46 £11.04 £13.61 £13.61 £13.61 £13.61 £13.61 £14.94 £14.88 £8.85 £12.94 £16.88 £35.69 £35.69 £70.30
Alarm + Intercom + non timed telecare Alarm + Intercom + timed telecare non timed telecare only CSM Alarm + smoke alarm + intercom Alarm 1 service users Alarm 3 service users Alarm 4 service users Alarm 1 service user Alarm 1 service users Alarm 1 service user Alarm 1 service user Alarm 1 service user Alarm 1 service users Alarm 1 service users Alarm 1 service users Alarm 2 service users Alarm 4 service users Alarm 5 service users Alarm 5 service users Alarm + non timed telecare 1 service users Alarm + non timed telecare 2 service users Alarm + non timed telecare 3 service users Alarm + non timed telecare 4 service users Alarm + non timed telecare 5 service users Alarm + timed telecare 5 service users Alarm + timed telecare 4 service users Alarm + timed telecare 5 service users Alarm + timed te	Discretionary Discretionary	Weekly charge Weekly charge We	£2.07 £2.63 £1.18 £3.42 £3.76 £5.79 £7.82 £9.85 £4.38 £4.43 £4.44 £1.7.22 £9.85 £4.44 £1.18 £9.85 £4.44 £1.728 £9.85 £1.44 £1.04 £1.04 £1.04 £1.04 £1.04 £1.04 £1.04 £1.04 £1.04 £1.04 £1.04 £1.04 £1.04 £1.04 £1.05 £1.04 £1.05 £1.04 £1.05 £1.04 £1.05 £1.04 £1.05 £1.04 £1.05 £2.05 £2.05 £2.05 £2.05 £2.07 £1.16
Alarm + Intercom + non timed telecare Alarm + Intercom + timed telecare non timed telecare only GSM Alarm + smoke alarm + intercom Alarm 1 service users Alarm 1 service users Alarm 3 service users Alarm 1 service user Alarm 1 service users Alarm 1 service users Alarm 1 service user Alarm 1 service users Alarm 1 service users Alarm 1 service users Alarm 2 service users Alarm 4 service users Alarm 4 service users Alarm 5 service users Alarm 4 service users Alarm 5 service users Alarm 4 non timed telecare 1 service users Alarm + non timed telecare 3 service users Alarm + non timed telecare 3 service users Alarm + non timed telecare 5 service users Alarm + non timed telecare 5 service users Alarm + timed telecare 2 service users Alarm + timed telecare 5 service users Alarm + timed telecare 5 servic	Discretionary Discretionary	Weekly charge Weekly charge We	£2.07 £2.63 £0.62 £1.18 £3.76 £5.79 £7.82 £9.85 £4.38 £9.85 £4.38 £9.85 £1.244 £15.79 £12.44 £15.61 £5.79.0 £10.48 £13.05 £15.63 £24.38 £13.05 £10.48 £13.05 £10.48 £13.05 £10.48 £13.05 £10.48 £13.05 £11.04 £17.31 £17.82 £17.90 £17.90 £17.90 £17.91 £17.92 £17.92 £17.93 £17.94 £11.85 £12.94 £11.85 £12.94 £13.69 £17.90.30 £25.69 £270.30 £24.08
Alarm + Intercom + non timed telecare Narm + Intercom + timed telecare non timed telecare only timed telecare only GSM Alarm + smoke alarm + intercom Alarm 1 service user Alarm 3 service users Alarm 1 service user Alarm 4 service users Alarm 5 service users Alarm 4 service users Alarm 5 service users Alarm 1 service user Alarm 1 service users Alarm 1 service users Alarm 4 service users Alarm 5 service users Alarm 4 service users Alarm 5 service users Alarm 5 service users Alarm 6 service users Alarm 7 non timed telecare 1 service users Alarm + non timed telecare 5 service users Alarm + timed telecare 6 service users Alarm + timed telecare 5 service users Alarm + timed telecare 6 service users <td>Discretionary Discretionary</td> <td>Weekly charge Weekly charge Weekly charge Weekly charge Weekly charge We</td> <td>£2.07 £2.63 £1.18 £3.76 £5.79 £7.82 £9.85 £4.84 £4.94 £1.18 £2.63 £5.79 £7.82 £9.85 £4.38 £4.494 £1.72.8 £9.85 £12.44 £10.48 £10.49 £13.05 £15.01 £5.22 £7.98 £10.48 £10.48 £10.44 £13.51 £11.731 £11.64 £5.83 £6.83 £6.83 £5.83 £5.83 £5.83 £5.83 £5.83 £5.83 £5.83 £5.83 £5.83 £5.83 £5.83 £5.83 £5.83 £5.84 £11.74 £11.75 <t< td=""></t<></td>	Discretionary Discretionary	Weekly charge Weekly charge Weekly charge Weekly charge Weekly charge We	£2.07 £2.63 £1.18 £3.76 £5.79 £7.82 £9.85 £4.84 £4.94 £1.18 £2.63 £5.79 £7.82 £9.85 £4.38 £4.494 £1.72.8 £9.85 £12.44 £10.48 £10.49 £13.05 £15.01 £5.22 £7.98 £10.48 £10.48 £10.44 £13.51 £11.731 £11.64 £5.83 £6.83 £6.83 £5.83 £5.83 £5.83 £5.83 £5.83 £5.83 £5.83 £5.83 £5.83 £5.83 £5.83 £5.83 £5.83 £5.84 £11.74 £11.75 <t< td=""></t<>
Alarm + Intercom + non timed telecare Narm + Intercom + timed telecare non timed telecare only Utimed telecare only GSM Alarm + smoke alarm + intercom Alarm 1 service user Alarm 1 service users Alarm 2 service users Alarm 3 service users Alarm 4 service users Alarm 5 service users Alarm 4 service users Alarm 5 service users Alarm 5 service users Alarm 6 telecare 2 service users Alarm 7 non timed telecare 3 service users Alarm + non timed telecare 5 service users Alarm + non timed telecare 5 service users Alarm + timed telecare 5 service users Alarm + timed telecare 6 service users Alarm + timed telecare 5 service users Alarm +	Discretionary Discretionary	Weekly charge Weekly charge We	£2.07 £2.63 £2.63 £1.18 £3.42 £3.76 £5.79 £7.82 £9.85 £4.34 £4.44 £4.44 £1.18 £5.79 £7.82 £9.85 £4.44 £1.44 £1.44 £1.44 £1.44 £1.44 £1.361 £1.44 £1.361 £1.18 £1.18 £1.19 £1.98
Alarm + Intercom + non timed telecare Alarm + Intercom + timed telecare non timed telecare only CSM Alarm + smoke alarm + intercom Alarm 1 service user Alarm 1 service users Alarm 1 service users Alarm 1 service users Alarm 1 service users Alarm 1 service user Alarm 2 service users Alarm 2 service users Alarm 4 service users Alarm 5 service users Alarm 4 non timed telecare 1 service users Alarm + non timed telecare 3 service users Alarm + non timed telecare 5 service users Alarm + non timed telecare 5 service users Alarm + timed telecare 5 service users Alarm + timed telecare 2 service users Alarm + timed telecare 2 service users Alarm + timed telecare 5 service users <td>Discretionary Discretionary</td> <td>Weekly charge Weekly charge We</td> <td>£2.07 £2.63 £0.62 £1.18 £3.76 £5.79 £7.82 £9.85 £4.38 £4.38 £4.38 £4.38 £4.38 £4.38 £4.38 £4.38 £4.38 £4.38 £4.38 £1.43 £1.244 £15.01 £5.32 £7.90 £10.48 £13.05 £15.63 £10.48 £8.80 £8.44 £13.61 £11.04 £13.61 £11.731 £11.83 £8.85 £12.34 £5.03 £12.34 £13.69 £12.49 £16.83 £35.69 £17.46.37 £17.46.37 £17.46.37 £17.46.37 £17.46.37 £17.46.37 £13.40</td>	Discretionary Discretionary	Weekly charge Weekly charge We	£2.07 £2.63 £0.62 £1.18 £3.76 £5.79 £7.82 £9.85 £4.38 £4.38 £4.38 £4.38 £4.38 £4.38 £4.38 £4.38 £4.38 £4.38 £4.38 £1.43 £1.244 £15.01 £5.32 £7.90 £10.48 £13.05 £15.63 £10.48 £8.80 £8.44 £13.61 £11.04 £13.61 £11.731 £11.83 £8.85 £12.34 £5.03 £12.34 £13.69 £12.49 £16.83 £35.69 £17.46.37 £17.46.37 £17.46.37 £17.46.37 £17.46.37 £17.46.37 £13.40

titonal FGB - Secondary fidential Meetings poke Service iission services (Academy)	Discretion	D	0040.07
	Discretionary Discretionary	Per meeting Per meeting	£249.97 £209.06
lission services (Academy)	Discretionary Discretionary	Per annum	£848.76
and a second as and an event	-	Charge per pupil	tbo
eals - panel member cost	Discretionary Discretionary	Per half day Per Full day	tbo
eal hearing	Discretionary		tbo
door Education		Per Acad/VA/trust	
cational Visits & Journeys (Academies, VA and Trust Schools)	Discretionary	school: Negotiated fee around	£199.00
		Variable fee - pp on	£1.00
REN ASSESSMENT AND CARE MANAGEMENT		roll	
eguarding i-agency child protection and safeguarding training - schools &		-	
demies	Discretionary	Per person Training session per	£146.00
i-agency child protection and safeguarding training - schools & demies	Discretionary	hour	£90.00
LIC HEALTH AND COMMUNITIES			
DNMENTAL AND TRADING STANDARDS ution Control			
ironmental Searches	Discretionary	Hourly rate	Variable
c. Fees & Charges	Discretionary Statutory	Various Based on annual risk	Variable
1 permit	Statutory	Low risk Medium risk	£79.00 £158.00
	Olditationy	High risk	£237.00
R Stage 2	Statutory	Low risk Medium risk	£113.00 £226.00
		High risk Low risk	£341.00 £228.00
2 Permit	Statutory	Medium risk	£365.00
		High risk Low risk	£548.00 £771.00
B Permit	Statutory	Medium risk Hiah risk	£1161.00 £1747.00
	Stati-t	Low risk	£1343.00
Permit	Statutory	Medium risk Hiah risk	£1507.00 £2230.00
al Site Operator Contracts ding Standards	Discretionary	Tendered contract	Variable
nping Fees	Discretionary	Hourly rate	Variable
ond Hand Dealer Registration nary Authority Work	Discretionary Discretionary	Per registration Hourly rate	£20.54 Variable
d Hygiene spection Charge	Discretionary	Per inspection	£226.73
nises Endorsement (no visit required)	Discretionary	Per certificate	£156.83
Ith and Safety Piercing Registrations (eg Tattooing, Acupuncture, Ear Piercing etc)	Discretionary	Per registration	£132.16
L WELFARE	· · · ·		
Warden Fees		Per dog (plus	
Release Fee	Statutory	rechargeable vets fees)	£53.35
Release Kennelling Fee	Discretionary	Per dog (daily fee)	£15.00
Surrender Fee mal Health - Licence Fees	Discretionary	Per dog	£122.71
ne Dog Boarders	Statutory	Per licence	£298.76
orming Animals	Statutory	Per licence Per licence (plus	£197.40
gerous Wild Animals (+ vets fees)	Statutory	rechargeable vets	Variable
Day Care (Low Volume)	Statutory	fees) Per licence	£313.67
Day Care (High Volume) Breeders	Statutory Statutory	Per licence Per licence	£434.27 £400.13
Shops	Statutory	Per licence	£385.33
rding Kennels (Dogs / Cats) yhound Racing Track	Statutory Statutory	Per licence Per licence	£298.76 £173.28
ng out of Horses (+ vets fees)	Statutory	Per licence (plus rechargeable vets	£325.44
		fees)	2020.11
		Per licence (plus	
(+ vets fees)	Statutory	rechargeable vets fees)	Variable
, STRONGER & HEALTHIER COMMUNITIES		,	
er Communities	0		0000.00
ndoned vehicle icle for Sale on Highway	Statutory Statutory		£200.00 £100.00
icle Repairs on Road (Business) ach of PSPO	Statutory	+	£100.00 £100.00
ositing litter	Statutory Statutory		£100.00
trolled Waste Documents Naste Transfer Notes	Statutory Statutory		£300.00 £300.00
ffiti	Statutory		£100.00
osting / of Care	Statutory Statutory		£100.00 £250.00
ipping	Statutory		£400.00
IS	Statutory		£50.00
ES False Presentation	Statutory		£1,000.00
	Statutory Statutory		£2,000.00 £4,000.00
ES let Substandard Property under 3 months	Statutory		£100.00
ES let Substandard Property under 3 months ES let Substandard Property over 3 months ure to Comply with Community Protection Notice			£505.00
ES let Substandard Property under 3 months Es let Substandard Property over 3 months ure to Comply with Community Protection Notice D License	Statutory	1	Determined individually Determined individually
ES let Substandard Property under 3 months ES let Substandard Property over 3 months ure to Comply with Community Protection Notice D License Penalty ks in Default	Statutory Discretionary Discretionary	Charged at cost	
ES let Substandard Property under 3 months ES let Substandard Property over 3 months ure to Comply with Community Protection Notice D License Penalty ks in Default E SERVICES	Discretionary	Charged at cost	
ES let Substandard Property under 3 months ES let Substandard Property over 3 months ure to Comply with Community Protection Notice D License Penalty ks in Default	Discretionary Discretionary	Charged at cost	Commercially Sensitive
ES let Substandard Property under 3 months ES let Substandard Property over 3 months ure to Comply with Community Protection Notice D License I Penalty ks in Default E SERVICES 2E Dol Meals imons	Discretionary Discretionary Discretionary Statutory	Per Order	Commercially Sensitive
ES let Substandard Property under 3 months ES let Substandard Property over 3 months are to Comply with Community Protection Notice D License I Penalty Ks in Default E SERVICES SE SE SE Se	Discretionary Discretionary Discretionary	Per Order Per Summons Application	
ES let Substandard Property under 3 months ES let Substandard Property over 3 months are to Comply with Community Protection Notice Dicense I Penalty Ks in Default E SERVICES DE Dol Meals Imons effist/Taxation - Liability Order	Discretionary Discretionary Discretionary Statutory Statutory	Per Order Per Summons Application Year 1 Management	£28.00
ES let Substandard Property under 3 months ES let Substandard Property over 3 months ure to Comply with Community Protection Notice Dicense I Penalty Ks in Default E SERVICES E pol Meals mons efits/Taxation - Liability Order rt of Protection Fees	Discretionary Discretionary Discretionary Statutory Statutory Discretionary Discretionary	Per Order Per Summons Application Year 1 Management Fee Year 2 management	£28.00
ES let Substandard Property under 3 months SS let Substandard Property over 3 months ure to Comply with Community Protection Notice D License Penalty ts in Default ESERVICES E ol Meals mmons effts/Taxation - Liability Order rt of Protection Fees rt of Protection Fees rt of Protection Fees	Discretionary Discretionary Discretionary Statutory Discretionary Discretionary Discretionary	Per Order Per Summons Application Year 1 Management Fee Year 2 management Fee	£28.00
ES let Substandard Property under 3 months SS let Substandard Property over 3 months ure to Comply with Community Protection Notice D License I Penalty E SERVICES SE Dol Meals mmons effts/Taxation - Liability Order rt of Protection Fees rt of Protection Fees rt of Protection Fees rt of Protection Fees	Discretionary Discretionary Discretionary Statutory Statutory Discretionary Discretionary	Per Order Per Summons Application Year 1 Management Fee Year 2 management Fee Management fee (assets <£16k)	£28.00 £52.00
ES let Substandard Property under 3 months SS let Substandard Property over 3 months ure to Comply with Community Protection Notice D License Penalty ts in Default ESERVICES E ol Meals mmons effts/Taxation - Liability Order rt of Protection Fees rt of Protection Fees rt of Protection Fees	Discretionary Discretionary Discretionary Statutory Discretionary Discretionary Discretionary	Per Order Per Summons Application Year 1 Management Fee Year 2 management Fee Management fee	£28.00 £52.00
ES let Substandard Property under 3 months SS let Substandard Property over 3 months ure to Comply with Community Protection Notice D License I Penalty E SERVICES SE Dol Meals mmons effts/Taxation - Liability Order rt of Protection Fees rt of Protection Fees rt of Protection Fees rt of Protection Fees	Discretionary Discretionary Discretionary Statutory Statutory Discretionary Discretionary Discretionary	Per Order Per Summons Application Year 1 Management Fee Year 2 management Fee Management fee (assets <£16k) Annual property	£28.00 £52.00
ES let Substandard Property under 3 months ES let Substandard Property over 3 months ure to Comply with Community Protection Notice D License Penalty Ks in Default E SERVICES E Gol Meals mons effistTaxation - Liability Order rt of Protection Fees	Discretionary Discretionary Discretionary Statutory Statutory Discretionary Discretionary Discretionary Discretionary Discretionary Discretionary Discretionary	Per Order Per Summons Application Year 1 Management Fee Year 2 management Fee Management fee (assets <£16k) Annual property management fee Prep of OPG reports Per payslip	£28.00 £52.00 Set individually Commercially Sensitive
ES let Substandard Property under 3 months SS let Substandard Property over 3 months ure to Comply with Community Protection Notice D License Penalty Ks in Default E SERVICES E B B B B B B B B B B B B B B B B B B	Discretionary Discretionary Discretionary Statutory Statutory Discretionary Discretionary Discretionary Discretionary Discretionary Discretionary Discretionary	Per Order Per Summons Application Year 1 Management Fee Year 2 management Fee Management fee (assets < <u>\$</u> 16k) Annual property management fee Prep of OPG reports	E28.00 £52.00 Set individually Commercially Sensitive £600.00
ES let Substandard Property under 3 months ES let Substandard Property over 3 months ure to Comply with Community Protection Notice D License Penalty Ks in Default E SERVICES E Gol Meals mons effistTaxation - Liability Order rt of Protection Fees	Discretionary Discretionary Discretionary Statutory Statutory Discretionary Discretionary Discretionary Discretionary Discretionary Discretionary Discretionary	Per Order Per Summons Application Year 1 Management Fee Year 2 management Fee Management fee (assets <£16k) Annual property management fee Prep of OPG reports Per payslip Per DPA Per DPA Per DPA Case	£28.00 £52.00 Set individually Commercially Sensitive
ES let Substandard Property under 3 months ES let Substandard Property over 3 months			£505.00 Determined individually
ES let Substandard Property under 3 months ES let Substandard Property over 3 months are to Comply with Community Protection Notice Dicense Penalty Ks in Default E SERVICES SE	Discretionary Discretionary	Charged at cost	Commercially Same
ES let Substandard Property under 3 months ES let Substandard Property over 3 months are to Comply with Community Protection Notice D License I Penalty Ks in Default E SERVICES SE SE SE Se	Discretionary Discretionary Discretionary		
ES let Substandard Property under 3 months ES let Substandard Property over 3 months ure to Comply with Community Protection Notice D License I Penalty ks in Default E SERVICES 2E Dol Meals imons	Discretionary Discretionary Discretionary Statutory	Per Order	£28.00
ES let Substandard Property under 3 months ES let Substandard Property over 3 months are to Comply with Community Protection Notice Dicense I Penalty Ks in Default E SERVICES DE Dol Meals Imons effist/Taxation - Liability Order	Discretionary Discretionary Discretionary Statutory Statutory	Per Order Per Summons	£28.00
ES let Substandard Property under 3 months ES let Substandard Property over 3 months ure to Comply with Community Protection Notice Dicense I Penalty Ks in Default E SERVICES E pol Meals mons efits/Taxation - Liability Order rt of Protection Fees	Discretionary Discretionary Discretionary Statutory Statutory Discretionary	Per Order Per Summons Application Year 1 Management	£28.00
ES let Substandard Property under 3 months ES let Substandard Property over 3 months are to Comply with Community Protection Notice D License Penalty Is in Default E SERVICES Default E SERVICES Default To Protection Fees rt of Protection Fees	Discretionary Discretionary Discretionary Statutory Statutory Discretionary Discretionary	Per Order Per Summons Application Year 1 Management Fee Year 2 management	£28.00
ES let Substandard Property under 3 months SS let Substandard Property over 3 months ure to Comply with Community Protection Notice D License Penalty ts in Default ESERVICES E SE Dol Meals mmons effts/Taxation - Liability Order rt of Protection Fees rt of Protection Fees rt of Protection Fees	Discretionary Discretionary Discretionary Statutory Discretionary Discretionary Discretionary	Per Order Per Summons Application Year 1 Management Fee Year 2 management Fee Management fee	£28.00 £52.00
ES let Substandard Property under 3 months SS let Substandard Property over 3 months ure to Comply with Community Protection Notice D License I Penalty E SERVICES SE Dol Meals mmons effts/Taxation - Liability Order rt of Protection Fees rt of Protection Fees rt of Protection Fees rt of Protection Fees	Discretionary Discretionary Discretionary Statutory Statutory Discretionary Discretionary Discretionary	Per Order Per Summons Application Year 1 Management Fee Year 2 management Fee Management fee (assets <£16k) Annual property	£28.00 £52.00
ES let Substandard Property under 3 months SS let Substandard Property over 3 months ure to Comply with Community Protection Notice D License Penalty E SERVICES E Doil Meals Immons EntistTaxation - Liability Order It of Protection Fees It of	Discretionary Discretionary Discretionary Statutory Discretionary Discretionary Discretionary Discretionary Discretionary	Per Order Per Summons Application Year 1 Management Fee Year 2 management Fee Management fee (assets <£16k) Annual property management fee	£28.00 £52.00
ES let Substandard Property under 3 months ES let Substandard Property over 3 months ure to Comply with Community Protection Notice D License Penalty Ks in Default E SERVICES E Gol Meals mons effistTaxation - Liability Order rt of Protection Fees	Discretionary Discretionary Discretionary Statutory Statutory Discretionary Discretionary Discretionary Discretionary Discretionary Discretionary Discretionary	Per Order Per Summons Application Year 1 Management Fee Year 2 management Fee Management fee (assets <£16k) Annual property management fee Prep of OPG reports Per payslip	£28.00 £52.00 Set individually Commercially Sensitive
ES let Substandard Property under 3 months SS let Substandard Property over 3 months ure to Comply with Community Protection Notice D License Penalty Ks in Default E SERVICES E B B B B B B B B B B B B B B B B B B	Discretionary Discretionary Discretionary Statutory Statutory Discretionary Discretionary Discretionary Discretionary Discretionary Discretionary Discretionary	Per Order Per Summons Application Year 1 Management Fee Year 2 management Fee Management fee (assets < <u>£16k</u>) Annual property management fee Prep of OPG reports Per payslip Per DPA	E28.00 £52.00 Set individually Commercially Sensitive £600.00
ES let Substandard Property under 3 months ES let Substandard Property over 3 months ure to Comply with Community Protection Notice D License Penalty E SERVICES E Doil Meals mmons effits/Taxation - Liability Order tt of Protection Fees tt of	Discretionary Discretionary Discretionary Statutory Discretionary Discretionary Discretionary Discretionary Discretionary Discretionary Discretionary Discretionary Discretionary	Per Order Per Summons Application Year 1 Management Fee Vear 2 management Fee Management fee (assets < <u>\$16k</u>) Annual property management fee Prep of OPG reports Per payslip Per DPA Per DPA	E28.00 £52.00 Set individually Commercially Sensitive £600.00 £450.00

It E-tendering Contract SPG It - Support to External Bodies It - Charges to Berneslal Homes able booking fee wmendment fee ention to mary (weekdays) 28-day notice period ention to mary (Saturday) arch (Priority Service) Register Office) Ceremonies (Ceremony Suite): Thursday (am) (pm) amony 5-6 eremony Approved Premises) Thursday Cav	Discretionary Discretionary Discretionary Discretionary Discretionary Discretionary Statutory Statutory Statutory Statutory Statutory Statutory Discretionary	Set contract price Per day - minimum General Search Per certificate Marriages (Register Office) Per Ceremony	studer £20,000.0 Commercially Sensitiv Commercially Sensitiv Commercially Sensitiv £39.0 £39.0 £35.0 £55.0 £55.0 £11.0 £250.0 £242.0 £242.0 £245.0 £242.0 £240.0 £25
rt Charges to Bernesilai Homes harge to Bernesilai Homes lable booking fee wmendment fee ention to marry (weekdavs) 2 82-day notice period ention to marry (Saturday) arch (Priority Service) Register Office) Ceremonies (Ceremony Suite): Thursday (am) (am) (am) (am) (am) (am) (am) (am)	Discretionary Discretionary Discretionary Discretionary Statutory Statutory Statutory Statutory Statutory Discretionary Discreti	General Search Per certificate Marriages (Register Office) Per Ceremony Per Ceremony Per Ceremony Per Ceremony Per Ceremony Per Ceremony Per Ceremony Per Ceremony Per Ceremony Per Ceremony	Commercially Sensitiv Commercially Sensitiv £39.0 £39.0 £35.0 £60.0 £60.0 £60.0 £242.0 £242.0 £259.0 £242.0 £259.0 £250.0 £242.0 £255.0 £242.0 £255.0 £242.0 £255.0
harge to Berneslaii Homes able booking fee wmendment fee ention to marry (weekdays) 28-day notice period ention to marry (Saturday) arch (Priority Service) Register Office) Ceremonies (Ceremony Suite): Thursday (am) (pm) mony 5-6 eremony mony 5-6 eremony com visit Approved Premises) Thursday dav amony 5-6 remony religious building (registrar in attendance) remony (Naming/Renewal of vows) forday -Thursday Friday & Saturday Friday & Saturday remise so or enewal	Discretionary Discretionary Discretionary Discretionary Statutory Statutory Statutory Statutory Statutory Discretionary Discreti	Per certificate Marriages (Register Office) Per Ceremony	Commercially Sensitiv £39.0 £39.0 £35.0 £60.0 £65.0 £11.0 £46.0 £220.0 £242.0 £242.0 £242.0 £242.0 £255.0 £255.0 £130.0 £130.0 £557.0 £655.0 £655.0 £655.0 £655.0 £655.0 £655.0 £655.0 £655.0 £655.0 £655.0 £655.0 £655.0 £655.0 £655.0 £655.0 £757.0 £757.0
able booking fee Immendment fee Immendment fee Interviewekdavs) 2.8-day notice period ention to marry (weekdavs) 2.8-day notice period ention to marry (Saturday) arch (Priority Service) Register Office) Ceremonies (Ceremony Suite): Thursday (am) (pm) emony 5-6 eremony Approved Premises) Thursday dav dav dav dav Friday & Saturday Friday & Saturday Friday & Saturday Eremsiee Eremship ceremonies Town Hall Premisee Licence Es or renewal booms	Discretionary Discretionary Statutory Statutory Statutory Statutory Statutory Statutory Discretionary	Per certificate Marriages (Register Office) Per Ceremony	£39.0 £39.0 £35.0 £55.0 £15.0 £11.0 £25.0 £242.0 £220.0 £250.0 £2
Amendment fee tention to marry (weekdays) 2 82-day notice period ention to marry (Saturday) arch (Priority Service) Register Office) Ceremonies (Ceremony Suite): Thursday (am) (pm) monty 5-6 eremony oom visit Approved Premises) Thursday dav genony 5-6 eremony religious building (registrar in attendance) eremony (Naming/Renewal of vows) fonday -Thursday Friday & Saturday Premises zenship ceremonies Town Hall Premises Licence es or renewal zoms	Discretionary Statutory Statutory Statutory Statutory Statutory Discretionary	Per certificate Marriages (Register Office) Per Ceremony	E £39.0 E £35.0 E £60.0 E £50.0 E £11.0 E £35.0 E £242.0 E £27.0 E
Amendment fee tention to marry (weekdays) 2 82-day notice period ention to marry (Saturday) arch (Priority Service) Register Office) Ceremonies (Ceremony Suite): Thursday (am) (pm) monty 5-6 eremony oom visit Approved Premises) Thursday dav genony 5-6 eremony religious building (registrar in attendance) eremony (Naming/Renewal of vows) fonday -Thursday Friday & Saturday Premises zenship ceremonies Town Hall Premises Licence es or renewal zoms	Discretionary Statutory Statutory Statutory Statutory Statutory Discretionary	Per certificate Marriages (Register Office) Per Ceremony	E £39.0 E £35.0 E £60.0 E £50.0 E £11.0 E £35.0 E £242.0 E £27.0 E
2 28-day notice period ention to marry (Saturday) arch (Priority Service) Register Office) Ceremonies (Ceremony Suite): Thursday (am) (pm) emony 5-6 eremony oom visit Approved Premises) Thursday dav eremony (Naming/Renewal of vows) konday -Thursday Friday & Saturday Friday & Saturday Friday & Saturday Fremise Licence es or renewal poms	Statutory Discretionary Statutory Statutory Statutory Statutory Discretionary Discreti	Per certificate Marriages (Register Office) Per Ceremony	E60.0 E550.0 E18.0 E18.0 E18.0 E18.0 E18.0 E18.0 E18.0 E240.0 E240.0 E220.0
lention to marry (Saturday) arch (Priority Service) Register Office) Ceremonies (Ceremony Suite): Thursday (am) (pm) (am) (pm) (am) (pm) (am) (pm) (am) (pm) (am) (pm) (am) (pm) (am) (am) (pm) (am) (am) (am) (am) (am) (am) (am) (a	Discretionary Statutory Statutory Statutory Statutory Discretionary Disc	Per certificate Marriages (Register Office) Per Ceremony	E 55.0 E 18.0. E 18.0. E 14.0. E 446.0 E 220.0. E 242.0. E 255.0. E 242.0. E 255.0. E
(Priority Service) Register Office) Ceremonies (Ceremony Suite): Thursday (am) (pm) mony 5-6 eremony com visit Approved Premises) Thursday dav mony 5-6 remony religious building (registrar in attendance) eremony (Naming/Renewal of vows) friday & Saturday Friday & Saturday Friday & Saturday Friday & Saturday Friday & Saturday Friday ELicence es or renewal poms	Statutory Statutory Discretionary Discretion	Per certificate Marriages (Register Office) Per Ceremony	E11.0 E35.0 E46.0 E220.0 E220.0 E2250.0 E2550.
(Priority Service) Register Office) Ceremonies (Ceremony Suite): Thursday (am) (pm) mony 5-6 eremony com visit Approved Premises) Thursday dav emony 5-6 remony religious building (registrar in attendance) remony religious building (registrar in attendance) remony (Naming/Renewal of vows) londay -Thursday Friday & Saturday Friday & Saturday Friday & Saturday Premises Licence es or renewal poms	Statutory Discretionary Discre	Marriages (Register Office) Per Ceremony Per Ceremony Per Ceremony Per Ceremony Per Ceremony Per Ceremony Per Ceremony Per Ceremony Per Ceremony	£35.0 £46.0 £220.0 £225.0 £255.0 £255.0 £130.0 £130.0 £577.0 £605.0 £605.0 £605.0 £605.0 £605.0
Register Office) Ceremonies (Ceremony Suite): Thursday (am) (pm) emony 5-6 eremony com visit Approved Premises) Thursday dav emony 5-6 remony religious building (registrar in attendance) eremony (Naming/Renewal of vows) fonday -Thursday Friday & Saturday Friday & Saturday ermise zenship ceremonies Town Hall Premises Licence es or renewal poms	Discretionary Discretionary	Office) Per Ceremony	E220.0 E242.0 E242.0 E259.0 E259.0 E250.0 E557.0
Thursday (am) (pm) (pm) (pm) semony 5-6 eremony com visit Approved Premises) Thursday dav mony 5-6 remony religious building (registrar in attendance) eremony (Naming/Renewal of vows) fonday -Thursday Friday & Saturday Friday & Saturday Eremise es or renewal coms	Discretionary Discretionary	Per Ceremony	£242.0 £259.0 £225.0 £225.0 £130.0 £523.0 £525.0 £605.0 £605.0 £605.0 £605.0 £605.0 £605.0 £605.0 £605.0
(pm) (pm) (pm) (pm) (pm) (pm) (pm) (pm)	Discretionary Discretionary Discretionary Discretionary Discretionary Discretionary Discretionary Discretionary Discretionary Discretionary Statutory Discretionary Discretionary Discretionary Discretionary Discretionary Discretionary Discretionary Discretionary Discretionary Discretionary	Per Ceremony Per C	£259.0 £2220.0 £210.0 £250.0 £
(pm) (pm) (pm) (pm) (pm) (pm) (pm) (pm)	Discretionary Di	Per Ceremony Per Ceremony Per Ceremony Per Ceremony Per Ceremony	£292.0 £250.1 £130.0 £402.0 £523.0 £605.0 £605.0 £605.0 £605.0 £605.0 £605.0
eremony S-6 eremony oom visit Approved Premises) Thursday dav emony 5-6 eremony religious building (registrar in attendance) eremony (Naming/Renewal of vows) fonday -Thursday Friday & Saturday Friday & Saturday Premises Licence es or renewal ooms	Discretionary	Per Ceremony Per Ceremony Per Ceremony Per Ceremony Per Ceremony	6250.0 6130.0 6402.0 6523.0 6572.0 6605.0
oom visit Approved Premises) Thursday dav emony 5-6 remony religious building (registrar in attendance) eremony (Naming/Renewal of vows) fonday -Thursday Friday & Saturday Friday & Saturday Premises Licence es or renewal poms	Discretionary Discretionary Discretionary Discretionary Discretionary Discretionary Discretionary Statutory Discretionary	Per Ceremony Per Ceremony Per Ceremony Per Ceremony Per Ceremony	£25.0 £402.0 £523.0 £572.0 £605.0 £605.0 £605.0 £97.0
Approved Premises) Thursday dav emony 5-6 remony religious building (registrar in attendance) eremony (Naming/Renewal of vows) friday A Saturday Friday & Saturday eremise zenship ceremonies Town Hall Premises Licence es or renewal poms	Discretionary Discretionary Discretionary Discretionary Discretionary Discretionary Statutory Discretionary Discretionary Discretionary Discretionary Discretionary	Per Ceremony Per Ceremony Per Ceremony Per Ceremony Per Ceremony	£402.0 £523.0 £572.0 £605.0 £605.0 £605.0 £97.0
dav mony 5-6 remony religious building (registrar in attendance) remony (Naming/Renewal of vows) tonday -Thursday Friday & Saturday remise zenship ceremonies Town Hall Premises Licence es or renewal poms	Discretionary Discretionary Discretionary Discretionary Statutory Discretionary Discretionary Discretionary Discretionary Discretionary Discretionary	Per Ceremony Per Ceremony Per Ceremony Per Ceremony Per Ceremony	£523.0 £572.0 £605.0 £605.0 £605.0 £97.0
emony 5-6 remony religious building (registrar in attendance) remony (Kaming/Renewal of vows) Ionday - Thursday Friday & Saturday remise zenship ceremonies Town Hall Premises Licence es or renewal ooms	Discretionary Discretionary Discretionary Statutory Discretionary Discretionary Discretionary Discretionary Discretionary	Per Ceremony Per Ceremony Per Ceremony	£572.0 £605.0 £605.0 £605.0 £97.0
emony 5-6 remony religious building (registrar in attendance) remony (Kaming/Renewal of vows) Ionday - Thursday Friday & Saturday remise zenship ceremonies Town Hall Premises Licence es or renewal ooms	Discretionary Discretionary Discretionary Discretionary Discretionary Discretionary Discretionary Discretionary	Per Ceremony Per Ceremony	£605.0 £605.0 £605.0 £97.0
emony 5-6 remony religious building (registrar in attendance) remony (Kaming/Renewal of vows) Ionday - Thursday Friday & Saturday remise zenship ceremonies Town Hall Premises Licence es or renewal ooms	Discretionary Statutory Discretionary Discretionary Discretionary Discretionary Discretionary		£605.0 £97.0
remony religious building (registrar in attendance) eremony (Naming/Renewal of vows) fonday -Thursday Friday & Saturday ermise zenship ceremonies Town Hall Premises Licence es or renewal zoms	Statutory Discretionary Discretionary Discretionary Discretionary Discretionary	Per Ceremony	£97.0
Ionday - Thursday Friday & Saturday remise zenship ceremonies Town Hall Premises Licence es or renewal zoms	Discretionary Discretionary Discretionary Discretionary Discretionary	Per Ceremony	
Friday & Saturday remise zenship ceremonies Town Hall Premises Licence es or renewal pooms	Discretionary Discretionary Discretionary Discretionary Discretionary	Per Ceremony	0407.0
remise zenship ceremonies Town Hall Premises Licence es or renewal ooms	Discretionary Discretionary Discretionary	Per Ceremony	£187.0 £220.0
Premises Licence es or renewal booms	Discretionary		£275.0
es or renewal poms		Per day - maximum	£15
boms			£1,815.0
-vhenence	Discretionary	Per day - maximum	£61.0
S		Per Badge	£10.0
			2.10.0
/ HUMAN RESOURCES / PERFORMANCE SERVICE	S		
t - DBS checks for Schools	Discretionary	Per check	£52.7
t - DBS checks Taxi Drivers	Discretionary	Per check	£58.0
			£46.6 *£38 + Admin Fe
t - DBS checks for civil enforcement	Discretionary	Per check	£36 + Aufilit Pe
	Discretionary	Per check	£19.7
			£40.6 Various rate
	Discretionary	Per Check	£42.4
	Discretionary	Per Check	£21.2
			£7.2
		fee arrangement Per hour - consultancy	£156.5 £93.5
Services - Provision of Pix Services	Discretionary	arrangement	193.3
Safety - Provision of health and safety services	Discretionary	Per hour. Fixed fee	£93.5
Safety - Training Courses	Discretionary		£100.00 to £438.0
	Discretionary	Per SLA	Determined individual
ssment Centre Qualification Fees	Discretionary	based on total cost of qualification	Determined individual
force Development - Training Fees	Discretionary	Per qualification: based on total cost of	Determined individual
ing & property numbering charges		dualification	
ty addresses on existing street	Distribution	4	0000
	Discretionary Discretionary	2 to 5 properties	£69.3 £112.0
	Discretionary	6 to 10 properties	£133.3
			£202.7 £277.4
new development after notification	Discretionary		
	Discretionary	1 property 2 to 5 properties	£69.3 £112.0
	Discretionary	6 to 10 properties	£112.0 £133.3
	Discretionary	11 to 50 properties	£202.7
ng of properties on existing street	Discretionary		£277.4 £170.7
	Discretionary		
	Discretionary	1 property 2 to 5 properties	£101.3
	Discretionary	6 to 10 properties	£133.3 £192.0
	Discretionary	11 to 50 properties	£277.4
	Discretionary	51+ properties	£368.1
TIONS & GOVERNANCE			
	Statutory	Dependant on type of Search	Determined individual
e Searches - Various Types ENT LICENCES		Per establishment	Variable. Dependent c
	Statutory	r er establisiffient	rateable value o
ENT LICENCES	Statutory		premise
ENT LICENCES	Statutory	Per establishment	£234.0
ENT LICENCES is - Premises, Alcohol & Gambling es - Premises, sex establishments	Statutory Statutory	Per establishment Per establishment	£234.0 £112.0
ENT LICENCES as - Premises, Alcohol & Gambling es - Premises, sex establishments tion	Statutory	Per establishment	£234.0 £112.0 £234.0
ENT LICENCES is - Premises, Alcohol & Gambling es - Premises, sex establishments	Statutory Statutory Statutory	Per establishment Per establishment Per establishment Per establishment Per licence	<u>£234.0</u> £112.0 £234.0 £234.0
ENT LICENCES as - Premises, Alcohol & Gambling es - Premises, sex establishments tition RRIAGE LICENCES vehicle	Statutory Statutory Statutory Statutory Statutory Statutory	Per establishment Per establishment Per establishment Per establishment	Dremise £234.0 £112.0 £234.0 £34.0 £164.0
ENT LICENCES as - Premises, Alcohol & Gambling es - Premises, sex establishments tion RRIAGE LICENCES	Statutory Statutory Statutory Statutory Statutory	Per establishment Per establishment Per establishment Per establishment Per licence application Per licence application	Dremise £234.0 £112.0 £234.0 £34.0 £164.0
ENT LICENCES as - Premises, Alcohol & Gambling es - Premises, sex establishments tition RRIAGE LICENCES vehicle	Statutory Statutory Statutory Statutory Statutory Statutory	Per establishment Per establishment Per establishment Per establishment Per licence application Per licence application Per licence application Per licence	premise £234.0 £112.0 £234.0 £234.0 £234.0 £164.0 £164.0
ENT LICENCES as - Premises, Alcohol & Gambling es - Premises, sex establishments titon RRIAGE LICENCES vehicle Carriage vehicle driver licence	Statutory Statutory Statutory Statutory Statutory Statutory Statutory Statutory	Per establishment Per establishment Per establishment Per establishment Per licence application Per licence application Per licence application Per licence application Per licence	£234.0
ENT LICENCES as - Premises, Alcohol & Gambling es - Premises, sex establishments tion RRIAGE LICENCES vehicle Carriage vehicle	Statutory Statutory Statutory Statutory Statutory Statutory Statutory	Per establishment Per establishment Per establishment Per establishment Per licence application Per licence application Per licence application	Dremise £234.0 £112.0 £134.0 £34.0 £164.0 £164.0 £137.0
	DBS checks for BMBC Internal (cost centre) DBS checks for EMBC Internal (cost centre) DBS checks for civil enforcement al Health - Pre-Employment Checks: Engage al Health - Pre-Employment Checks: Nurse follow-up t - online advertising (external) t - NS1 Form check Services - Provision of HR Services Services - Provision of HR Services Safety - Provision of HR Services Safety - Provision of HR Services Safety - Provision of health and safety services Safety - Training Courses ormation Management Service sement Centre Qualification Fees ing & property numbering charges ty addresses on existing street a new development after notification	1- DBS checks for BMBC Internal (cost centre) 1- DBS checks for External Customers (Umbrellas) 1- DBS checks for civil enforcement Services - Provision of HR Services Discretionary R Services - Provision of HR Services Discretionary Safety - Provision of HR Services Discretionary Safety - Provision of health and safety services Discretionary Discretionary Safety - Training Courses Discretionary Safety - Training Courses Discretionary drore Qualification Fees Discretionary drore envision street Discretionary	1 - DBS checks for SMBC Internal (cost centre) Per check 1 - DBS checks for civil enforcement Discretionary Per check al Health - Pre-Employment Checks: Engage Discretionary Per check al Health - Pre-Employment Checks: Singage Discretionary Per check 1 - online advertising (external) Discretionary Per check 1 - online advertising (external) Discretionary Per check 1 - NS1 Form check Discretionary Per check 1 - NS1 Form check Discretionary Per check 2 - Services - Provision of HR Services Discretionary Per mployee - fixed fee arrangement R Services - Provision of HR Services Discretionary Per hour. Fixed fee terms available. Safety - Provision of health and safety services Discretionary Per qualification: Safety - Training Courses Discretionary Per qualification: sament Centre Qualification Fees Discretionary Per qualification: based on total cost of outalification Discretionary Der qualification: based on total cost of outalification Discretionary 1 property ing & property numbering charges Discretionary 1 property

This page is intentionally left blank

Fees and charges policy

This policy explains how fees and charges are created and maintained across the council



10.

811 000

Page 89

1.0 Purpose

The council has reshaped and transformed itself into an effective, efficient, high performing and sustainable council. This has provided the foundations to ensure we are able to achieve our agreed priorities and outcomes as we continue our journey to 2030 and beyond.

The current council structure means that delivery of our key services is based on a Business Unit model supported by a strong and lean core. The financial outlook for the Future Council framework has been developed around a reducing resource envelope. By using its powers to charge for goods and services the council can generate additional income to support investment in services and/or reduce the overall level of expenditure to be met by local taxpayers.

Whilst being an important element of the overall financing of the council's services and activities, fees and charges can also have an important role in other areas such as:

- Demonstrating the value of a service
- Discouraging abuse of a service
- Strengthening service and corporate objectives
- Promoting and encouraging access to services

2.0 Scope

The overriding aim of this Fees and Charges Policy is to ensure that the council makes use of all the powers available to it to recover the full cost of providing services to enhance the social and economic wellbeing of the communities the council serves. In using these powers, the council must ensure that the consequences of charging on individuals and the wider aims of the council itself (and/or other organisations) do not adversely impact on those who are vulnerable or in difficulties.

Therefore, as well as ensuring that fees and charges are in line with council objectives, it is also good practice to ensure that the impact of any change on service users is appropriately evidenced. The objectives of any charging policy should also be clearly communicated to the public who should have the opportunity to hold the council to account.

Maximisation of income, following a decision to charge, is also dependent on a charge being raised and that amount being collected in a timely way.

The Policy applies to all existing fees and charges as well as any new fee or charge which the council is eligible to levy, excluding:

- Council Tax & NNDR
- Housing rents and service charges
- Fees and charges fixed by statute

Managers must consider the application of this policy when:

- Setting fees and charges (excluding rates); and
- Reviewing fees and charges

3.0 Legal Position

The majority of the council's statutory services (Building Control being a key exception) are funded directly from the council's main sources of revenue, i.e., government grants and local taxation.

Income received by the council from fees and charges is generated by statutory and discretionary services and advertising and sponsorship opportunities. Where fees and charges apply to statutory services, these are often set nationally, for example, some planning and licensing fees.

Discretionary services are those that an authority has the power to provide but is not obliged to do so. They include services provided directly to the public in general, such as leisure services, as well as charges for the costs incurred by the council (such as legal costs) when entering into planning or highways agreements with specific persons.

Advertising and sponsorship provide an opportunity for organisations to publicise information likely to be of interest to residents through various council communication channels. All advertising and sponsorship must comply with the council's advertising and sponsorship policy which is located at https://www.barnsley.gov.uk/media/23557/advertising-and-sponsorship-policy.pdf

The legal powers that the council possesses to raise fees and charges are enshrined in specific provisions contained in both the Local Government Act 2003 and the Localism Act 2011.

Under the Localism Act 2011, there is a general power of competence which explicitly gives councils the power to do anything that an individual can do which is not prohibited by other legislation. This activity can include charging (e.g., to recover the costs of providing a discretionary service which the person has agreed to) or trading (e.g., to generate efficiencies, surpluses, and profits) through a special purpose trading company.

These powers are in addition to similar powers set out in the Local Government Act 2003. The 2003 Act empowers councils to charge for any discretionary services on a cost recovery basis. For example, the council could decide to provide a new discretionary service, that is an addition to or an enhancement of a statutory service, and then charge for it.

Statutory guidance published in 2003 outlines how costs and charges should be established, and that guidance remains in force (see: '*General Power for Best Value Authorities to Charge for Discretionary Services*', ODPM, 2003).

The guidance explains that for each discretionary service for which a charge is made, councils need to ensure that, taking one year with another, the income from charges for that service does not exceed the costs of provision. The requirement establishes the idea of balancing the books over a period of time (not less than 1 year and no more than 3 years). Any over or under recovery that results in a surplus or deficit of income in relation to costs in one period should be addressed when setting charges for future periods so that over time income equates to costs.

The 2003 Act also enables councils to trade in activities related to their functions on a commercial basis with a view to profit through a company.

4.0 Council Policy

The council's Fees and Charges Policy provides a corporate framework within which all decisions on implementation and / or changes to the levels of fees and charges are considered and approved. This is supported by detailed schedules of fees and charges which are maintained by each service, and which must be reviewed on a quarterly basis in line with the council's quarterly forecasts and annual budget setting. The objective of this process is to provide flexibility to introduce new charges and/or amend existing ones within an agreed governance structure but at various times in the year and not just at budget setting.

To avoid changes impacting on the budget and MTFS, any in-year changes should be restricted to increases in rates. Any downward changes in prices will need the service to identify mitigations to bridge any income gap resulting from the change.

Clearly, future decisions on whether to charge and at what level to charge need to be considered within a framework that is used throughout the council to ensure clarity and consistency in the approach to decision making. All services must therefore comply with this Policy.

The key features to consider include:

- Fees and charges will be structured to support the council's Corporate Plan and encourage public engagement in policy development.
- The income generated from fees and charges will be used to support the work of the council.
- Fees and charges will normally be calculated on a full cost recovery basis, depending on the state of the market and any other relevant factors. Any fees and charges agreed to generate income greater than full costs should be clearly articulated as part of the decision. For example, at present, we generate a net revenue surplus on cremation charges. A justification for making this surplus may be that:
 - There are significant capital costs which are not included; revenue surpluses are required to contribute to capital costs.
 - We run the crematorium and burial services as a consolidated service. When considered together, a breakeven position is achieved.

- We are setting rates at market rates to generate reserves for the future and/or to support other associated services.
- Where appropriate, fees and charges should be reviewed every quarter in line with the quarterly forecast and annual budget processes.
- All concessions will be specified.
- Benchmarking and horizon scanning through aarket research, comparative data, management knowledge and any other relevant channels will be used where appropriate to ensure that charges are competitive, proportionate and do not adversely affect the take up of services.
- Fees and charges will not be used in such a way that would restrict access to information or services;
- The impact on income from fees and charges will be taken into consideration when a decision is taken to change any services provided by the council.
- The cost of collection will be considered to ensure that fees and charges are economical to collect; and
- The income generated from fees and charges will be monitored monthly as part of the council's budget monitoring process.

Through consideration of these factors and assessment of their relative importance for individual services, it is envisaged that the overall principal will be achieved.

5.0 Guidance on setting fees and charges

The overall principle aim of the policy is to ensure that the council's fees and charges are set within a framework of Value for Money, whereby financial performance, access, and equality are considered fully and appropriately, and decisions taken represent a transparent and balanced approach. To aid delivery of this, the Council has in place:

- A Commercial Strategy which can be accessed through the Commercial Toolkit: https://barnsleycouncil.sharepoint.com/sites/toolkit/SitePages/Commer ciality.aspx
- 2. An Income Strategy Barnsley Income Generation Strategy
- 3. Guidance for Managers set out in Appendix A of this policy.

The Commercial Strategy focuses on five key themes: -

- Developing a commercial culture
- Ensuring that we demonstrate Value for Money across all activities

- Developing the commercial lifecycle through effective, commissioning, procurement, and contract management.
- Identifying and developing innovative ways to maximising income generation
- Effective commercial governance arrangements

The Commercial Strategy is a key document to support the council in an everchanging environment and sets out a framework for helping it to seek out the new opportunities on offer. We will seek to achieve this by:

- Identifying and implementing opportunities for cross selling our services and providing our customers with the ability to buy a package of products;
- Working collaboratively with other local authorities and partners where significant commercial opportunities exist;
- Horizon scanning the marketplace to seek out and secure new commercial opportunities;
- The ability to set discretionary fees and charges in markets where flexibility is required.

The Guidance for Managers, which is attached at Appendix A, sets out information for applying the fees and charges. The aim is to encourage a consistent and cost-effective approach to the setting of charges for services provided by:

- a. Specifying the process and frequency for reviewing existing charges for all areas of the council's work for which charges could in principle be set;
- b. Providing guidance on the factors that need to be taken into consideration when charges are being reviewed;
- c. Requiring more active use of market intelligence when setting charges;
- d. Establishing parameters for calculating different levels of charges;
- e. Recommending the criteria for applying concessions or discounted charges consistently across the council; and,
- f. Ensuring Finance is consulted at an early stage to provide support and ensure compliance with Financial Regulations.

6.0 Payment Methods

The council provides a range of cost effective 24/7 payment options with a choice of frequencies. Not all payment methods will be available to all customers and there is a requirement for customers to use the most cost efficient and effective payment method for their circumstances. Payment by direct debit is the council's preferred/default payment option.

Payment for services, where possible, will be in advance or at the point of service delivery. To manage collection costs, a minimum level will be set below which a debt will not be raised and payment in advance will be required. These levels are outlined in the council's debt process appendices and more information can be found in the Corporate Debt Policy which is located at https://https//htt

7.0 Equality Impact Assessments

Under Section 149 of the Equality Act 2010, the council has a duty when exercising its functions to have 'due regard' to the need to eliminate discrimination and other conduct prohibited under the Act, promote equality of opportunity, and foster good relations between those who share a "protected characteristic" and those who do not. This is the public sector equality duty.

The protected characteristics are age, disability, gender reassignment, pregnancy and maternity, race, religion or belief, sex, and sexual orientation. The purpose of the duty is to enquire into whether a proposed decision disproportionately affects people with a protected characteristic. In other words, the indirect discriminatory effects of a proposed decision.

Before the council exercises its fees and charging powers, the impact on individuals or groups of individuals who share a protected characteristic must be carefully considered and properly factored into the decision-making process using the council's EA screening template.

8.0 Review of Policy

This Policy is to be reviewed every year to ensure consistency with wider council and departmental objectives and priorities, as well as national policy changes and initiatives.

Appendix A

Fees and Charges Policy - Guidance for Managers

1. Frequency for reviewing charges

The setting of appropriate fees and charges should be an integral part of service planning and improvement and therefore they should be reviewed on an ongoing basis and at least quarterly as part of the quarterly forecast exercise and the annual Service and Financial Planning process. This approach provides the flexibility to amend and vary the fees and charges at several times during the year to ensure that they remain consistent with the council's priorities, are fully recovering all costs and take account of service aims, market sensitivity and customer preferences.

To avoid changes impacting on the budget and MTFS, any in-year changes should be restricted to increases in rates. Any downward changes in prices will need the service to identify mitigations to bridge any income gap resulting from the change.

It is recognised that there may be services where it is appropriate to undertake annual reviews and implement within different timescales (e.g., education related services and packages will be based around the academic year).

This will allow the detailed schedule of fees and charges to be agreed and published each year following the setting of the overall budget but provide flexibility for these to be amended and updated proactively to reflect decisions made outside the annual budget setting cycle.

To assist this process, it will be important for services to challenge areas where charges could be made but are currently not to ensure that existing charges are set at the right price.

2. Factors to consider when reviewing and setting new fees and charges

Charge Related	External Factors	Internal factors
Is the service applying the council's definition of full cost recovery?	Any special statutory requirements that need to be complied with e.g., requirement to consult or publish a notice in a local newspaper and social media.	Method and cost of income collection. Please refer to the council's Income and Debt collection policy for charges and minimum billing values.
Charges should be increased in line with inflation unless there is a good reason not to do so.	Trends in user demand and the forecast effect of price changes	Time factors where advance bookings have been taken, notifications to customers of any change to fees must be timely and in

Reviews of charges will need to consider the following factors:

		advance.
A consistent measure of inflation across services where possible. Services should use the Consumer Price Index (CPI) in the current year and compare to the previous year to derive the percentage change to apply.	Customer survey results.	Council-wide and service budget targets.
If fees are amended regularly during the year, consideration needs to be given to amending internal systems, particularly for prepayment customers.	Competitor charges and market conditions.	Proposals for targeted promotions during the year, and evaluation of any that took place in the previous year.
Whether it is being subsidised, and to what extent. Cross subsidisation is illegal. Alternative delivery models that could be more effective e.g., set up a Trading Company. The creation of BPL to manage and run the council's leisure facilities is a good example where this approach has worked very well.	The public sector equality duty (i.e., section 149 of the Equality Act 2010).	Cost structure implications arising from developments such as investments made in the service.

A list of questions to assist service managers to review fees and charges is provided at **Appendix B**.

4. The use of market intelligence

Services with existing charges or where new charges are being introduced (particularly for services that have previously been provided for free) should consult with the market and users of the service on the range, quality and cost of the services. Where cost effective to do so, and we can identify willing parties, benchmarking should be carried out to compare the council's charges with others and to provide justification of any subsidy given by the council. This is necessary to understand the needs, behaviour and expectations of the market and its users, and their ability to pay.

Managers should take steps to identify competitors offering similar or related services, and make use of comprehensive and dynamic market intelligence in evaluating comparability especially with regards to:

- the charging policy
- the range of services provided
- the quality of services provided

• their cost structure

Benchmarking should be undertaken regularly with other councils in the local area, service providers and with relevant national groupings of authorities, to ensure that charges are at comparable levels and that significant differences are understood and justified. For support and guidance in this area, refer to the Benchmarking Toolkit which can be accessed through the Commercial Toolkit:

https://barnsleycouncil.sharepoint.com/sites/toolkit/SitePages/Commerciality.a spx

4. Calculation of Fees and Charges

As noted earlier in sections 2 and 3, fees and charges must be set on a full cost recovery basis. Charges cannot be set at a level to recover more than cost if that is all the council has the legal power to do. The definition of cost includes:

a.	Direct costs of service provision*	
b.	Indirect costs; * and	Need to include fixed and variable costs in
C.	Overheads and Central Service Charges (CSCs) which need to include financing and premises costs.	each area.

*see Appendix C for more information on each of these.

The cost recovery limit applies to the overwhelming majority of services which the council can set a charge for. If, however, the Council has the legal power to do so, careful consideration should be given to charging more than the full cost of the service. For example, charging could be used as a tool to manage excess demand e.g., demand for Tee times at the golf course on weekends. In overview, there are three ways in which fees and charges may be set:

- a. Fees and charges prescribed by legislation, usually in a regulatory context, and varied from time to time which the person liable has an obligation to pay;
- b. Fees and charges reviewed and set by members (e.g., Cabinet or Full Council) from time to time (usually annually); and
- c. Fees and charges reviewed and set by officers from time to time acting under delegated powers.

As part of the annual budget cycle each service will carry out a recalculation of existing fees and charges together with opportunities to raise additional income from new areas of charging, and present proposals for revised charges.

Guidance on calculating full costs is set out in **Appendix C**.

5. VAT

It is important that the correct treatment of VAT is applied to fees and charges. VAT is a very complex area, and it is recommended that managers discuss the VAT treatment with Financial Services.

6. Fines/Penalties

There may be circumstances where income generation is not the only key driver for the way in which charges are set, for example, where the council wishes to manage demand, or deter or incentivise certain behaviours such as encouraging re-cycling, discouraging trade use of civic amenity waste sites etc. In this context, however, the general principles of charging should apply and any charged activities, enforcement etc. must at least recover cost of providing the activity.

7. Concessions

The purpose of offering concessions must be to support council priorities. It is important to note that concessions are not always appropriate or legal, for instance, if used to undercut competitors. For this reason, and to assess the impact on the overall income position, managers should consult with Financial Services prior to implementing concessions.

Generally, the reasons for operating concessionary charges will fall into one of two categories:

- to influence the level of demand for a service; or
- to reflect the circumstances of service users.

Concessions must also be reviewed at least on an annual basis, to confirm both the level of subsidy and their ongoing relevance.

Each service will maintain a list of concessions in operation and keep under review requests for concessions to be offered.

Some examples of concessions include, staff parking permits, parking season tickets, golf club weekday, weekend and twilight rates, golf discounts for societies etc., and a £5 staff discount for MOTs at Smithies.

Concessionary charges should not normally apply at times or in situations which would result in the loss of income from customers paying the full charge. Within the overall aim of minimising any social or economic barriers to the take-up of services, managers should at all times consider ways in which a proportion of income generated from charges could be used in the interests of social inclusion. The types of mechanisms that might be made available to encourage take-up of council services by disadvantaged groups might include transport to facilities, provision of childcare, additional promotional discounts to encourage use, or development activity to raise levels of aspiration. Accurate user statistics should be maintained to ensure that a subsidy being provided on social inclusion grounds is effective.

8. Unrestricted Statutory Fees and Charges

The pure maximisation of revenue is not a bona fide consideration for imposing or increasing fees and charges. The key driver must be to manage demand or recover costs. In these instances, the council will have discretion as to whether to apply charges and the level of these charges. The council is also able to use any surpluses resulting from these charges across a wider range of services. One example of these is on-street car parking.

There are no legal limits on the amount that a local authority may charge for on-street parking but there are limits on the level of penalty charges that may be imposed. However, the level of on-street parking charges must be set for traffic management reasons, such as to ration available space and ensure that there is a rapid turnover of parking spaces and not to maximise revenue.

Whilst it is reasonable for a council to take due regard of estimated costs and income arising from the management of parking, it is not lawful for a local authority to use the Road Traffic Regulation Act 1984 to justify imposing charges to raise revenue. This is because section 122 of the Road Traffic Regulation Act 1984 does not include the maximisation of revenue from parking charges as one of the relevant considerations in securing the safe, expeditious and convenient movement of traffic.

If the amount raised exceeds the cost of administration of the current or previous year, the local authority may either roll the surplus forward to cover the costs of future parking controls or it may use the surplus for approved purposes, which are, in summary:

- Contributing to the cost of off-street parking.
- Where it appears to the local authority that there is sufficient off-street parking, contributing to the public passenger transport services, road improvements, environmental improvements and for some local authorities, any other lawful activity.

Therefore, local authorities are empowered not only to designate and control parking spaces in their area, but to keep the charges recovered. Surpluses may be carried forward until they are applied to projects that fall within the specific statutory purposes. These purposes are wide-ranging and, although in general they relate to transport services or to road improvements, are not limited to parking facilities or even vehicular transport.

9. Process for Reviewing and Setting New Charges

In broad terms, setting fees for regulatory services (e.g., licensing, planning, etc.) are non-executive functions. These therefore need to be submitted to Full Council for approval annually. This can be done as part of the budget setting and approval process. Full Council can, however, delegate this function to a committee, officer etc.

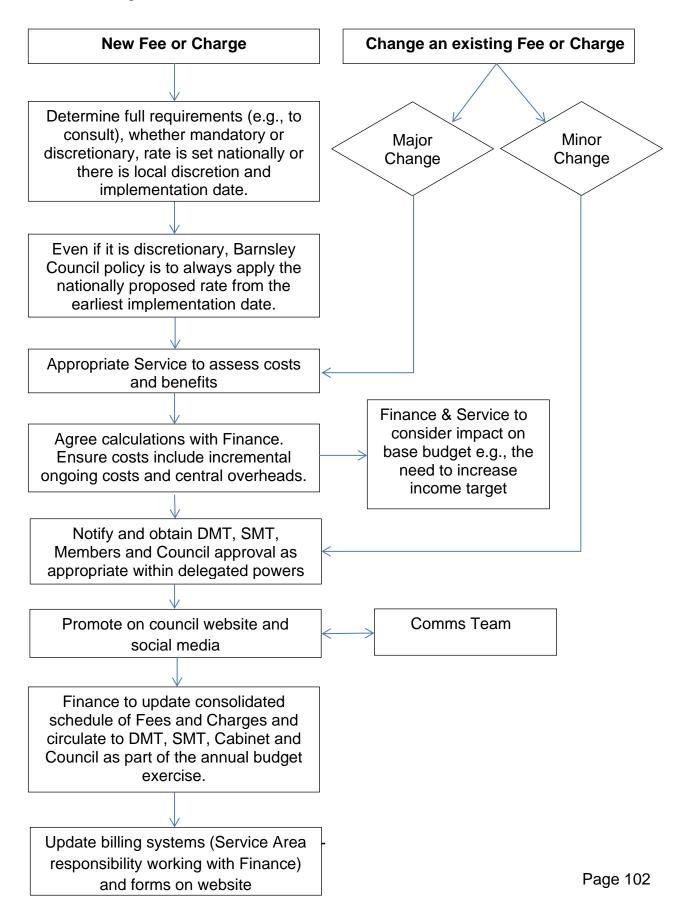
Fees and charges for discretionary services are usually executive functions and therefore need to be approved by Cabinet. Cabinet can, however, delegate this function.

As indicated previously, the process provides flexibility to amend or create new charges at almost any time throughout the year. Depending on the size and political sensitivity of these, the changes will need to be approved via the existing DMT/SMT/Cabinet reporting governance process in line with delegated powers.

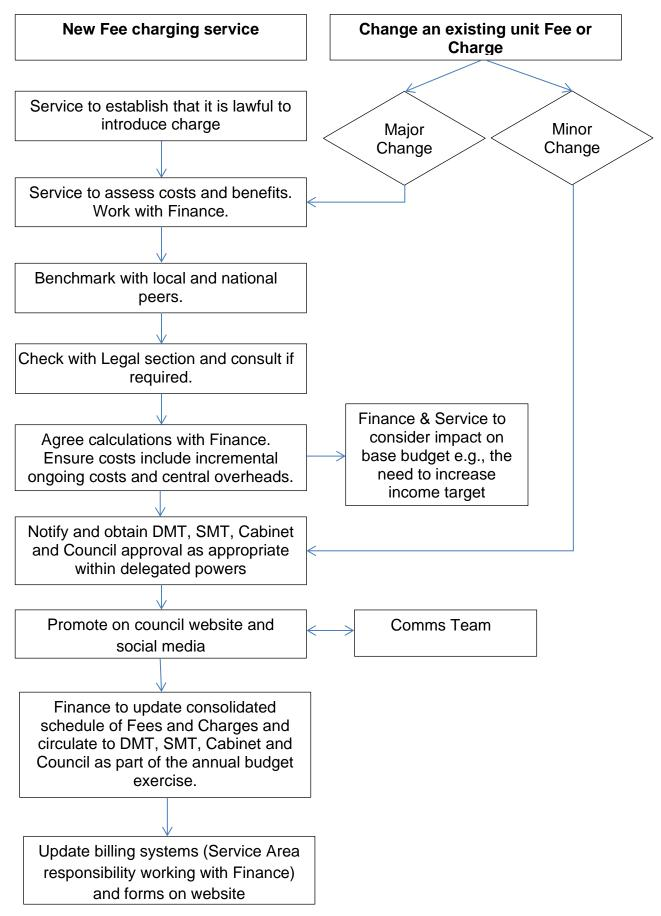
The processes in the charts below should be followed for reviewing and setting new fees and charges.

Process for reviewing and setting fees and charges for regulatory services

On a regular basis, annually as a minimum and well in advance of budget setting (as there may be need to consult), scan government notifications for service area and identify new fees and charges and/or changes to existing fees and charges.



Process for reviewing and setting fees and charges for discretionary services



Appendix B: Questions to be considered when setting charges

The Head of Service is responsible for the target setting and performance management of income generation for their service area.

Charging Review – Questions to be considered

The following questions, based on the Audit Commission's 2008 document *"Positively Charged"*, are provided to assist service managers to undertake a review of their charges. These questions should be considered in conjunction with the council's Commercial Strategy which can be accessed through the Commercial Toolkit:

https://barnsleycouncil.sharepoint.com/sites/toolkit/SitePages/Commerciality.a spx

1. What do we want to achieve including:

- What objectives are we supporting with charges?
- How much income are we trying to generate and why?
- Whose use of services does the council wish to subsidise and by how much?
- Whose behaviour does the council wish to influence and in what ways?
- How will charges help improve value for money, equity and access to services?
- What principles should underpin our approach to charging?

2. What's the current picture?

- What is the current charge and what assumptions is this based on?
- How do charges compare to similar councils and other service providers?
- How are charges structured and why?
- Are cost effective mechanisms available for paying and collecting charges?
- Are the charging objectives being met?
- Are income targets being achieved?
- What is the impact, intended or unintended, of charges on local people?
- Which people are using services, and which aren't?
- Which users are paying for services, and which aren't?
- Are concessions being taken up by the people at whom they are targeted?
- Is the take-up of related benefits in this area being maximised?

3. What do local people think of our charges?

- Have service users and the public been consulted about the current and proposed charges plus their views on value for money of the service?
- Do service users and taxpayers understand our objectives and how the structure of our charges contributes to achieving them?

4. What are the next steps?

- What changes, if any, should be made to the level and structure of charges?
- How will the impact of charges be evaluated?
- What data will be required?
- Can the data be collected cost effectively?
- When will approach be reviewed?

Appendix C

Calculation of Overheads Costs in Fees

1.0 Calculating the total cost of delivery

Calculating the costs of a service is a complex process that overlays direct costs, service overheads and corporate overheads to produce a total service unit cost.

1.1 Direct service costs

Direct service costs are those costs which are directly attributable to providing the service that is being charged for and include items such as pay, national insurance and pension plus any associated costs such as travel, materials, printing, stationery – any costs that the service manager has within their budgetary control. The unit of cost would be based upon the service being offered – per instance, per hour, per session and would include all the direct service costs for providing that unit of service. Units may be combined if appropriate such as visits per week to calculate the cost of a visit.

1.2 In-direct service costs

These are costs which often need apportioning across different activities in the service area or directorate and so service managers must seek Finance support to derive these costs. This will include items such as, training, fleet costs, service management and service administration and support.

1.3 Central Service Charges

Central Services Charges ("CSCs") include all central support services and overheads. It will include the Core and Corporate Services directorates and Financing and Investment costs and all other income and expenditure. It will also need to include property and associated asset management costs.

It's difficult to calculate the corporate overheads in a complex organisation such as a council due to the range of services offered and how some of these are funded. However, this does need to be done to generate an indication of the true cost of operating the service for recharging purposes and to demonstrate that we are not making a profit.

For the reasons given above, and as calculating corporate overheads requires financial information from across the council, the calculation will be the responsibility of Financial Services who will provide the information in an easy to apply format in line with the budget setting timetable each financial year.

Incorporating the overheads into the cost of an activity provides the indicative full costs to the council of these services. Any cost generated in this way is for indicative purposes only and should not be treated as the cost that must be recovered through charging. The fees and charges applied will depend on political, economic and market factors and could range from nil to full cost recovery.

2.0 Alternatives for consideration

The limiting factor in charging for goods and services provided is that in most cases it is limited to cost recovery only.

In comparison, trading for services allows for fees and charges to be regulated by the market. The limiting factor for trading is the market price for the service and the sustainability of any company set up specifically to trade for that service.

Ultimately, the maximum price for a service is set by the market. The decision as to whether to charge or to trade in the service is determined by the cost base for delivery of the service. If the market price is significantly higher than current charges and benchmarked charges, then serious consideration should be given to setting up a trading company for that service.



Commercial Strategy 2021 – 2024

We will adopt a more commercial approach to doing business, generating income and leveraging our assets and resources, making sure we are lean and efficient, embedding a culture of commercialism in everything we do.



Why do we need a commercial strategy?



We launched our Commercial Strategy in 2017 against a backdrop of austerity, which has seen Government funding cuts equating to 58 per cent of the Council's budget since 2010. In response to this, the Council has achieved £120M in efficiency savings over the last decade.

The Government has set out a clear statement of intent that local authorities should ultimately become self-financing using local income streams such as council tax, business rates and other income.

Our Commercial Strategy enables us to respond positively to these challenges, building on our strengths, assets and capabilities, making sure that we adopt a more commercial, outward-facing approach to doing business, generating income and leveraging our resources and assets.

As detailed in our Corporate Plan 2021-2024, **'Barnsley - the place of possibilities'** is our vision, supported by five externally facing priorities. The Council Plan sets out our commitment to organisational improvement via our **'Be Even Better Barnsley Strategy'**, which contributes to our **Enabling** corporate priority aimed at being a modern, inclusive, efficient, productive and high-performing council.

Our **Be Even Better Strategy** is underpinned by a set of organisational design principles, one of which is to 'seek income opportunities that leverage the council's assets and resources and consider commercial opportunities' in line with our **Commercial Strategy**. This strategy is therefore key in delivering our 'Be Even Better programme'.

Our **Commercial Strategy** is one of seven key enabling strategies that will support the delivery of our ambitions and is closely aligned to our **Medium-Term Financial Strategy (MTFS)**, which provides the basis for our **Be Even Better Strategy**. Our MTFS is a key tool in understanding our financial position and in formulating our ongoing financial plans. To ensure success, we need to make sure that our staff are aware of the need to think commercially when designing and delivering services, and our **Commercial Strategy** will support us to do that.

We cannot ignore the impact that COVID-19 has had on our communities, businesses, our partners and our own organisation. Our recovery can be defined as the process of rebuilding, restoring, rehabilitating and moving on to the 'new normal. It is also an opportunity to realign our values and build back better, work towards our Barnsley 2030 ambitions and Corporate Plan 2021-2024 priorities. Our **Commercial Strategy** and new **Organisational Design Principles** will be fundamental to supporting that.

Council Plan 2021-2024

Barnsley – the place of possibilities		
Healthy Barnsley	Learning Barnsley	Growing Barnsley
<mark>Sustainable</mark> Barnsley	<mark>Enabling</mark> Barnsley	Barnsley 20 30

Our Values



Our Design Principles

Active and connected communities Customer focused New delivery models

Our Key Enabling Strategies

People strategy Commercial Strategy Digital Barnsley Medium term financial strategy Response, recovery and renewal Comminications and marketing strategy Customer Experience Digital Data and intelligence Smart working Workforce planning

2. Embedding our commercial approach

We recognise that adopting a commercial approach is not just about generating income; it is much more than that. Our strategy focuses on the key themes we feel are important to support us on our journey to operate as a more commercially focused organisation.

"

We will adopt a more commercial, outward-facing approach to doing business, generating income and leveraging our resources and assets, making sure we are lean and efficient, and that value of money is at the heart of our core business. We will embed a culture of commercialism right across our organisation to support the delivery of our strategic ambitions, improvements and efficiencies.

Our commercial strategy sets out how we will make this happen across five key themes:

- 1. Developing a Commercial Culture
- 2. Ensuring that we demonstrate Value for Money across all activities
- 3. Developing the commercial lifecycle through effective commissioning, procurement and contract management
- 4. Identifying and developing innovative ways to Maximise Income Generation
- 5. Effective Commercial Governance arrangements

The table on the next page sets out some of the key challenges that we face over the next three years and beyond and examples of how our Commercial Strategy can help overcome these across each of the five key themes. Our strategy is also supported by a detailed action plan that sets out our priorities for the next three years.

Challenges	How our Commercial Strategy can help	Lead theme
Commercial Governance	Adopting a best practice approach, equipping officers and Members with the tools and skills required to ensure effective commercial governance to strengthen existing and new arrangements, e.g. commercial training for Members and Officers.	Governance
Climate Emergency	Identify ways to support the climate emergency and the SEAP Action plan, e.g. incorporating environmental factors into commissioning and procurement processes.	Cross-cutting
Inclusive Economy / COVID Recovery	Building the Barnsley economy and recovery from COVID-19, e.g. making sure this is a key consideration when sourcing goods and services and supporting the local supply chain.	Procurement
Uncertain Government Funding Landscape	Increase the proportion of commercial income that contributes to our core budget, enabling us to become more self-sufficient Council/less reliant on Government funding, e.g. optimising funding opportunities by embedding our external funding strategy and income policy.	Income
Highly indebted Council	Develop business cases that demonstrate a clear return on investment/debt repayment period, e.g. Implement a standardised approach to whole life costing and business case development.	VfM
Increasing demand on services	Utilising any surpluses from income generated as well as pursuing opportunities to generate efficiencies and financial savings in service delivery {VFM} to support statutory services, e.g. develop an overarching position of all commercial activity to support and embed best practices more broadly and identify new opportunities for growth and efficiencies.	Income
Risk/ Uncertainty economic landscape	Adopting a risk-aware approach, seeking to balance opportunities and risk, whilst making sure commercially informed decisions are made, accepting that not all initiatives will be viable or successful, e.g. embedding a robust finance and commercial governance framework.	Governance
Increased market competition	Know the marketplace in which each service operates and act competitively, ensuring service offers are current, relevant and informed by detailed market analysis and customer feedback, e.g. implementing better planning, increased market engagement and supplier interaction.	Procurement

3. Commercial culture



We are committed to continuous development and embedding a modern, more businesslike commercial approach to doing business, generating income and leveraging resources and assets. Our **People Strategy** will support us to develop an engaged, skilled and innovative workforce to support the delivery of our strategic ambitions.

We will embed our new organisation design principles and design enablers, encouraging an environment where innovation and efficiency is welcomed, empowering staff to be innovative through our **Commercial** Investment Fund.

We will continue to communicate and embed our vision, values and behaviours in everything we do, as part of our branding and key messages, by:

- Being open to change and willing to work in different ways
- Using resources wisely, not wastefully
- Working with colleagues, partners, customers and the wider community
- Continually assessing our successes and failures and identify ways to improve and learn
- Making sure our partners understand our commitment to focussing on outcomes and making every penny count, removing bureaucracy and running our organisation well for our customers and residents

We will continue to develop commercial skills across the workforce, driving better behaviours, more informed decision making relative to risk and uncertainty and improved commercial results through the implementation of a commercial toolkit and commercial training package.

Enabling Barnsley

We are a modern, inclusive, efficent, productive and high-performing council

Barnsley Council is a high-performing council with clear and

tangible ambitions for its residents, communities and stakeholders. **77**



How will we measure success?

We believe that by achieving the outcomes of the other four key themes, we will have created a culture of commercialism across the organisation, supported with commercial tools and training to equipped Members and Officers with the right skills and behaviours.

4. Demonstrating value for money (Vfm)

We will explain the principles of how the organisation's VfM arrangements are measured and how these can be applied to individual services:

- Providing guidance and advice around the practicalities, benefits and limitations of benchmarking
- Providing a suite of techniques and analysis tools to assist with the comparison with similar services in other organisations
- Embed a VfM framework to assess how well VfM is achieved across our services
- Identify and recommend areas for consideration and improvement
- Provide guidance around effective procurement and commissioning of supplies and services



We will make sure that our Members and Officers understand the concept of VfM, their responsibilities in securing it and what it means for their services. To embed this, we will provide:

- Training sessions designed to ensure the whole organisation understands the concept of VfM and how it should be applied
- Provide challenge and scrutiny of business proposals from independent, experienced finance professionals
- Embed the Council's Financial Competency Framework
- Develop a framework to hold managers accountable for their fiscal responsibilities
- Strengthen and embed VfM into our Governance arrangements to support the recommendations of the Redmond Review
- Adopt the principles of the CIPFA Financial Management Code

We will make sure there is a detailed understanding of service unit costs, cost drivers and quality, linking each of these to the performance of our services. We will provide:

- Financial analysis tools to identify how costs and performance change over time
- Detailed analytical and contextual analysis of variances
- Challenge and scrutiny from
 independent, experienced finance
 professionals
- Support and guidance to develop and understand service specific unit costs, cost drivers and performance measures to understand and appreciate VfM
- Assistance with performance benchmarking across relevant market sectors

Working with partners & other third parties Informed

decision

making

Value for money

arrangements

criteria

Sustainable resource deployment



How will we measure success?

- External Audit annual VfM Report
- CIPFA Financial Management Code compliance
- VFM Assurance Framework
 Outcomes
- CIPFA Financial Resilience
 Framework
- Benchmarking ourselves against best practice CIPFA statistics
- Measuring added value either through getting more for less or the same
- Achievement of efficiency targets

Procurement and contract management

We will implement best practice and continuous improvement.

- Review internal policy, process and documentation
- Consider central Government's National Procurement Policy Statement
- Consider central Government's Public Procurement Transformation rules reform
- Continue to work collaboratively with other local authorities on both a regional and national basis

We will maximise social value and sustainability opportunities

- Continue to develop the social value and sustainability toolkit
- Continue to link in with local authority national and regional social value taskforces
- Support the Inclusive Economy strategy
- Support the zero 40/45 targets and action plans

We will ensure effective planning and decision making.

- Create a better link with strategic commissioning and ensure early engagement
- Ensure only appropriate approvals are in place
- Ensure commercial input into business cases and cabinet reports
- Implementation of Category Strategy Plans.

We will implement effective contract and supplier management.

- Introduce a contract management methodology and framework
- Provide contract management support to services
- Implement segmentation to ensure the appropriate level of management per contract
- Review central Government contract management best practice and training
- Lead regional local authority Contract Management collaboration.

How will we measure success?

- Increased procurement innovation, learning and compliance
- Better strategic planning with early commercial input and approval
- More social value being generated via contracts and commercial relationships
- Structured and consistent council-wide contract management in place.



6. Maximising income generation



We will review our commercial activities seeking to reduce cost and maximise income. To do this, we will:


- Share knowledge of best practice and experience across all our commercial activities internally and externally with our partners
- Provide clear and focused action plans for all activities reviewed, adopting a consistent approach to how we operate commercially
- Monitor and report reduction in costs and additional income secured

We will provide our services with the tools that will enable them to maximise their income:

- Embed a framework for identifying and pursuing income generation opportunities
- Ensure smooth and efficient processes to support commercial activity
- Provide effective marketing and communication frameworks
- Flexibility and guidance to set discretionary fees and charges through a new Income Generation policy
- Optimise all external funding opportunities and strengthen our skills to support successful funding bids and attract inward investment;
- Implementing one point of contact through our Commercial Portal enhancing the customer experience and ability to secure income growth

We will seek out, assess and take forward new commercial opportunities by:

- Identifying and implementing opportunities for cross-selling our services providing our customers with the ability to buy a package of products
- Helping to shape the commercial services agenda at a regional level
- Working collaboratively with other local authorities and partners where significant commercial opportunities exist
- Horizon scanning the marketplace to seek out and secure new commercial opportunities
- Exploiting our legal powers in setting discretionary charges
- Becoming a centre for commercial excellence to support income-generating activities
- Stimulate innovation through our Commercial Investment Fund to support new opportunities



We will understand our customers and build our offer around their needs by:

- Ensuring that our commercial strategy is fully aligned with and supports the Customer Experience and Digital Strategies
- Seeking to understand our customers' buying habits, wants and needs
- Adopting a culture of seeking customer feedback to assist with performance management and help shape new service offers
- Involving customers in the design of new services to ensure that they are successful
- Providing our customers with online, automated services, offering 24/7 contact, with the ability to speak to service experts where required

How will we measure success?

- Achievement of Council income targets
- Achievement and measure of efficiencies
- Measuring levels of new income generation
- Achieving a balanced Council budget
- Customer satisfaction and feedback

7. Governance

We will make sure our governance arrangements are robust and agile to support our

commercial activities. We will balance protecting public money against the need to take more managed risks to improve service delivery, achieve cost efficiencies and generate income. We will reflect on best practice and failures elsewhere to improve our financial and commercial governance arrangements, continually striving for excellence in all of our commercial activities and interests.

We will instil good commercial governance across all commercial activities through:

- Ensuring Members and Officers have the appropriate commercial skills to deliver best commercial practice
- Support everyone to understand their respective roles in good commercial governance (e.g. board representation, avoiding conflicts of interest, etc.)
- Ensure that governance arrangements provide enough flexibility to support commercial activity but fundamentally keep us safe, well-governed and prevent failure.
- Ensure robust arrangements to support decision making through business cases, whole life costing, monitoring and reporting
- Adopt a culture of continually reviewing the effectiveness of commercial relationships and partnerships and learning from best practice and failures both internally and throughout the sector



How will we measure success?

- Reduction in the number of reported governance recommendations in IA reports
- Positive governance arrangements / no key governance recommendations in the External Audit VfM report
- Compliance with CIPFA's Financial Management Code [good governance elements].
- More informed decision making

Some of our commercial relationships



This page is intentionally left blank

BARNSLEY METROPOLITAN BOROUGH COUNCIL

2024/25 BUDGET RECOMMENDATIONS

1. <u>2024/25 Revenue Budget, Capital Programme and Council Tax</u>

1.1 Further to previous reports submitted by the Director of Finance (S151 Officer).

RECOMMENDED:

- 1.2 That Council are recommended:
 - a) that the report of the Director of Finance (S151 Officer), under Section 25 of the Local Government Act 2003 at **Section 1** be noted, that the 2024/25 budget proposals be agreed and that the Chief Executive and Senior Management Team (SMT), in consultation with Cabinet Spokespersons, submit, for early consideration, detailed plans that ensure the Council's ongoing financial sustainability in 24/25 and beyond.
 - b) that the revised Medium Term Financial Strategy (MTFS) and Budget Forecast for 24/25 to 26/27 contained at Section 2 (supported by the suite of background papers in Sections 2a 2d) be noted and that these are monitored as part of the arrangements for the delivery of the MTFS.
 - c) that provision be made of **£34.6M** to cover anticipated demographic and other cost pressures in 24/25:
 - Pay (£8.9M),
 - Children's Social Care (Children in Care / Practice Improvement) (£14.9M),
 - Adult Social Care (Provider Fees / Practice Improvement) (£6.6M),
 - Home to School Transport (£1.4M),
 - Waste Services (£0.6M),
 - Inflation on major contracts e.g. PFI (£1.4M),
 - Funding borrowing costs (£0.6M),
 - Investment in legal services (£1.0M),
 - Commercial income budget re-alignment (£0.8M),
 - Other minor investment £0.7M,
 - Savings on Capital Financing / Investment Income (-£2.3M)

be approved for inclusion in the budget as identified at **Section 2**.

- d) that the increase in the specific Adult Social Care Market Sustainability grant of **£2.5M** received in the 2023 Local Government Finance Settlement (£5.4M in total) be used to contribute to the funding of inflationary pressures in the care sector.
- e) that the increase in the Better Care Fund of **£3.9M** received in the 2023 Local Government Finance Settlement be used to fund inflationary and hospital discharge costs within Adults Social Care.
- f) that the increase in the general social care funding received over the last two years including the Council's share of the additional £1.2bn funding announced in the 2023 final Local Government Finance Settlement be baselined to fund the significant

financial pressures relating to Children and Adults Social Care (circ. £30M of General Social Grant now baselined) .

- g) note that other core funding has increased by inflation, in line with previous assumptions.
- h) that the proposed Phase 1 service review savings of £8.4M in 24/25 highlighted in Section 2 and detailed at Section 4a – 4e be approved for implementation and that Members also note the further development of the transformation programe to help deliver balanced budget positions over the medium term (25/26 – 26/27).
- that the one-off General Services Grant / New Homes Bonus received as part of the 2023 Local Government Settlement be used to temporarily address the 24/25 budget shortfall pending the submission of further budget savings.
- that the Chief Executive, in conjunction with the Director of Finance and the Senior Management Team be tasked with formulating alternate savings plans (over and above the current transformation programme) based on various planning scenarios for Member consideration during 24/25.
- k) that the Council's Reserves Strategy and updated reserves position at Section 2b be approved including the setting aside of £23M for additional one-off support to the budget over the planning period (over and above the retention of the £20M Minimum Working Balance.
- I) that the proposed changes to the 24/25 fees and charges policy and accompanying schedule of charges set out at **Section 2d** be approved.
- m) submit to Council for approval the cash limited budgets for each Service with overall net expenditure for 24/25 of **£256.6M** as highlighted in **Section 5a**.
- n) to consider the budgets for all services and approve, for submission into Council, the 24/25 25/26 budget proposals presented at Sections 5a 5c, subject to Cabinet receiving detailed implementation reports where appropriate.
- to consider and approve the changes to the schools funding formula including the transfer of funding from the schools' block to the high needs block and approve the proposed 24/25 schools block budget as set out at Section 5d.
- p) that the capital investment schemes totalling £45.6M in 24/25 (£20.9M in Housing, £10.4M in Roads, £6.7M Asset Replacement and £7.6M Schools), be included within the capital programme and released subject to receiving further detailed business cases where appropriate Section 6 Appendix 1.
- q) note that the above includes £2M provisionally set aside for additional investment in repairing the Borough's highways (principal roads / side streets) and that this will be released subject to receiving a further detailed report on plans for its use.
- r) that the Chief Executive and SMT, in consultation with Cabinet Spokespersons, be required to submit reports into Cabinet, as a matter of urgency, in relation to the detailed General Fund Revenue Budget for 24/25 on any further action required to achieve an appropriately balanced budget in addition to those proposals set out above.

- s) that the Chief Executive and SMT be responsible for managing their respective budgets including ensuring the implementation of all approved saving proposals.
- t) that the Authority's SMT be charged with ensuring that the budget remains in balance and report regularly into Cabinet on budget / savings monitoring including any action required.
- u) that Cabinet and the Director of Finance (Section 151 Officer) be authorised to make any necessary technical adjustments to form the 24/25 budget.
- v) that appropriate consultation on the budget proposals takes place with the Trade Unions and representatives of Non-Domestic Ratepayers and that the views of consultees be considered by Cabinet and the Council.
- w) that the budget papers be submitted for the consideration of the full Council.

2. Council Tax 2024/25

RECOMMENDED:

- 2.1 that Cabinet note the contents of Section 2a (24/25 Council Tax options) and that:
- a) the Council Tax Collection Fund net surplus as at 31st March 2023 relating to BMBC of £3.6M be used to reduce the 24/25 Council Tax requirement, in line with statute.
- b) the 24/25 Band D Council Tax increase for Barnsley MBC services be set at 4.99% (2.99% for Core Council Services and an additional 2.0% for the Adult Social Care precept).
- c) the Band D Council Tax for Barnsley MBC's areas be determined following confirmation of the South Yorkshire Police and Crime Commissioner and South Yorkshire Fire Authority precepts for 24/25.
- d) the Band D Council Tax for areas of the Borough with Parish / Town Councils be determined following confirmation of individual parish precepts for 24/25.
- e) 12 months' notice be given to apply an additional 100% council tax premium (200% in council tax charge) to all properties that are substantially furnished but not some one's no one's sole or main residence (e.g. "second homes") after one year, with this premium becoming effective on 1st April 2025 onwards.
- f) that the local council tax support scheme reverts back to the scheme approved in 22/23 as highlighted in Section 2a, effectively reducing the maximum discount for the lowest income households from 100% to 92.8% off the relevant bill.
- (g) that a full review of the current scheme be undertaken during 24/25 including the necessary consultations for any proposed changes with an update being provided to Members later in 2024.

3. Treasury Management Strategy & Policy Statement 2024/25

RECOMMENDED:

- 3.1 that Cabinet approve the 24/25 Treasury Management Strategy and Policy Statement (included in the main papers at **Section 2c)** and specifically:
- a) approve the 24/25 Treasury Management Policy Statement (Section 2c Appendix A).
- b) approve the 24/25 Minimum Revenue Provision (MRP) Statement (Section 2c Appendix B).
- c) approve the 24/25 Borrowing Strategy at **Section 2c** including the full suite of Prudential and Treasury Indicators (**Section 2c Appendix C)**.
- d) approve the 24/25 Annual Investment Strategy at Section 2c.

BARNSLEY METROPOLITAN BOROUGH COUNCIL

SUMMARY EFFICIENCY PROPOSALS 2024-2026

Directorate	2024/25	2025/26	TOTAL
CHILDRENS SERVICES			
Education, Early Start and Prevention	-	976,000	976,000
Children's Social Care and Safeguarding	2,650,000	4,398,000	7,048,000
Total Children's	2,650,000	5,374,000	8,024,000
GROWTH & SUSTAINABILITY			
Regeneration & Culture	780,000	150,000	930,000
Highways & Engineering		1,430,000	1,430,000
Asset Management	1,220,000	2,680,000	3,900,000
Total Growth & Sustainability	2,000,000	4,260,000	6,260,000
)r		
PLACE HEALTH & ADULTS			
Adult Social Care	1,261,000	200,000	1,461,000
Total Place Health & Adults	1,261,000	200,000	1,461,000
PUBLIC HEALTH & COMMUNITIES			
Public Health	-	-	
Communities	169,000	643,000	812,000
Public Health & Communities	169,000	643,000	812,000
CORE			
Finance	222,000	290,000	512,000
Business Improvement, HR & Comms	-	350,000	350,000
Customer Information & Digital Services	498,000	720,000	1,218,000
Legal & Governance	384,000	45,000	429,000
Total Core	1,104,000	1,405,000	2,509,000
TOTAL	7,184,000	11,882,000	19,066,000

Equality Impact assessements

Under Section 149 of the Equality Act 2010, the Council has a duty when exercising its functions to have 'due regard' to the need to eliminate discrimination and other conduct prohibited under the Act, and promote equality of opportunity and foster good relations between those who share a 'protected characteristic' and those who do not. This is the public sector equality duty.

The protected characteristics are: age, disability, gender reassignment, pregnancy and maternity, race, religion or belief, sex, sexual orientation, and, marriage and civil partnership.

The purpose of the duty is to assess whether a proposed decision disproportionately affects people with a protected characteristic. In other words, the indirect discriminatory effects of a proposed decision. Before the Council exercises its fees and charging powers, the impact on individuals or groups of individuals who share a protected characteristic must be carefully considered and properly factored into the decision making process using the Council's Equality Impact Assessment process.

We have assessed the proposed efficiency savings for 2024/25 to ensure that none of the protected characteristic groups have the potential to be disproportionately adversely affected.

All areas undertaking efficiency savings will separately also undertake an Equality Impact Assessment to ensure due regard is paid to our legal obligations. Mitigations will be considered if there is potential to disproportionately adversely affect a protected characteristic group.

This page is intentionally left blank

Section 4a

2024/25 PHASE 1 TRANSFORMATION CHILDREN'S DIRECTORATE

SERVICE AREA	PROPOSAL	EFFICIENCY SAVING £M
Looked After Children	 LAC Sufficiency Plan actions: Reduction in LAC numbers through planning for permanency initiative and exiting from care More stabilised services Children's development plan Increase in the number of in-house foster carers Reduce placements with expensive external foster agencies Development of new children's home in borough Utilise full capacity of Spring Lane children's home – 3 bed unit Reduce residential care placements through reviews, step downs, etc Maximising health funding for high-cost placements 	1,580,000
	 Improved commissioning / contract management / procurement to secure better value for money (relating to high-cost placements) 	
	Fall-out of non-recurrent funding:	
Children services - Development plan	•Cease use of over-establishment agency staff (£1.000M)	1,070,000
	•Development Board / project support costs (£0.070M)	
TOTAL		2,650,000

2025/26 PHASE 2 TRANSFORMATION CHILDRENS SERVICES DIRECTORATE

SERVICE AREA	EFFICIENCY SAVING £M
Early Start and Family Centres	308,000
Inclusion Services	295,000
Education & Partnerships	123,000
Targeted Youth Support	250,000
Assessment & Care Management	609,000
Children Disability & Short Breaks	124,000
Children in Care & Leaving Care	2,305,000
Childrens Development Plan	1,360,000
TOTAL	5,374,000

2025/26 PHASE 1 TRANSFORMATION

GROWTH & SUSTAINABILITY DIRECTORATE

SERVICE AREA	PROPOSAL	EFFICIENCY SAVING £
Property Services	•Modernisation of service delivery model with a streamlined property structure / externalisation of property valuations to provide more internal focus on delivering the asset management strategy (£0.085M)	175,000
	•Microsoft digital transformation of facilities management back-office processes (£0.090M)	
Economic Development	 Fundamental review of Enterprising Barnsley and Regeneration project delivery models (£0.100M) Maximisation of income sources through capitalisation of staffing resources working on specific projects (£0.065M) 	165,000
Culture & Visitor Economy	 Review of cultural sites opening hours (e.g., closure during quiet times) (£0.100M) Review of supporting operating structures and deletion of vacant positions (£0.055M) Review of cultural fees and charges (£0.045M) 	200,000
Employment & Skills	•A new streamlined operating model that focuses on place and people who are economically inactive and socially excluded from the labour market rather than aspects of young people and adults needing employability support whilst maximising UK Shared Prosperity Fund. (£0.240M)	240,000
Waste, Recycling and Neighbourhoods	 Waste round re-balancing to increase productivity & support demographic changes (£0.095M) Digitisation of back-office processes via Microsoft (£0.120M) Maximisation of income opportunities(e.g. grounds maintenance) (£0.195M) Minor restructure & deletion of vacant posts enabled through digitisation of processes (£0.090M) 	500,000
Commercial & Operational	 Review of operating models & digitisation of processes (£0.085M) Maximisation of commercial opportunities – Waste & Pest control (£0.040M) Introduction of an internal driver training programme to reduce fuel, vehicle damage & costly repairs (£0.030M) Increase / review fees & charges in line with inflation / reflecting changes in cost bases / market (e.g. Commercial & Bulky Waste charges) (£0.065M) Future opportunities around car parking and fleet to be developed for 2025/26 	220,000
Bereavement and Sport	 Expansion & growth of commercial business – pet crem & stone masons (£0.020M) Increase / review fees & charges (e.g., burial & cremation fees) by 7.5% to bring in line with benchmarked rates (£0.150M) 	170,000 Page 129

2025/26 PHASE 1 TRANSFORMATION

GROWTH & SUSTAINABILITY DIRECTORATE

SERVICE AREA	PROPOSAL	EFFICIENCY SAVING £
	(Note an additional £0.100M for 2025/26 and £0.025 for 2026/27)	
Highways & Strategic Transport	 Improved long term planning to deliver work inhouse, maximising the use of the City Region Strategic Transport & SYMCA Grants and other strategic transport funding opportunities (to be reviewed annually) (£0.100M) Review of operating models & digitisation of back-office processes (£0.155M) Maximisation of other income opportunities – fees & charges / capex (£0.075M) 	330,000
TOTAL		2,000,000

2025/26 PHASE 2 TRANSFORMATION GROWTH & SUSTAINABILITY DIRECTORATE

SERVICE AREA	EFFICIENCY SAVING £
Housing & Energy	50,000
Planning & Building Control	100,000
Bereavement, Sport & Transport (Transport)	430,000
Waste, Recycling & Neighbourhoods	1,000,000
TOTAL	1,580,000

This page is intentionally left blank

2024/25 PHASE 1 TRANSFORMATION PLACE HEALTH and ADULTS DIRECTORATE

SERVICE AREA	Proposal	EFFICIENCY SAVING £M
The £1.3m service review savings for 24/25 will be delivered via the ongoing programme of works within the Better Lives programme through managing demand into ASC and access to statutory care / support :		
Reablement Service	•Expand the <u>community pathway service</u> – to provide short term / intensive support to people with declining health, reducing the need for costly residential care placements	825,000
Reablement Service	•People (at first point of contact) can access Reablement to help them regain their independence and stay in their home longer / return home from hospital	823,000
A&C – Front Door	•Creation of a Front Door team (across all locality teams) / single point of contact, created via re-design of existing service;	
	•Maximise use of universal services, partner / voluntary organisations and access to minor equipment / tech	236,000
	•People receive the right support at the right time	
	•Reduction in statutory assessments / referrals and those requiring long term care / support	
A&C – Reviewing team	 Continued review of high-cost care packages 	
	•Extend review to cover 6-week hospital discharge packages	200,000
TOTAL		1,261,000

SERVICE AREA	EFFICIENCY SAVING £M
Day Services	200,000
TOTAL	200,000

2024/25 PHASE 1 TRANSFORMATION PUBLIC HEALTH and COMMUNITIES DIRECTORATE

SERVICE AREA	PROPOSAL	EFFICIENC Y SAVING £M
	Maximisation of income opportunities via stricter application of rules around littering and dog fouling	10,000
Safer Barnsley	Provision of in-house temporary accommodation (homeless) via Berneslai Homes, reducing reliance on costly external provision (£221K deliverable over 3 years)	74,000
Stronger Communities	Reduction in project officer support, enabled through streamlined and improved processes & procedures	85,000
TOTAL		169,000

2025/26 PHASE 2 TRANSFORMATION PUBLIC HEALTH and COMMUNITIES DIRECTORATE

	EFFICIENCY SAVING £M
Safer Barnsley	74,000
Stronger Communities	264,000
Healthier Commissioning	85,000
Library Services	220,000
TOTAL	643,000

Item 5d

2024/25 PHASE 1 TRANSFORMATION CORE DIRECTORATE

SERVICE AREA	PROPOSAL	EFFICIENCY SAVING £M
Strategic Procurement & Contract Management	 Fundamental review of delivery model / restructure to strengthen commercial culture, leadership and skills across the council through the adoption of a business partnering approach to enhance the role of & impact of procurement. (£0.060M) Production of a Procurement Strategy linked to MTFS. Streamlined and more efficient procurement processes. Capitalisation of procurement costs (£0.080M) Maximisation of commercial income e.g., procurement advice 	165,000
Internal Audit	 (£0.025M) Fundamental review of operating model to maximise effectiveness of organisational approach to assurance. More corporate assurance focus and move away from traditional roles of internal audit Ceasing provision of services to outside bodies e.g SY Police 	57,000
Service Design & Compliance	 Consolidate functions across Customer, Information and Digital Services (£0.035M) Review IT contracts across the Authority and improve contract management. (£0.392M) Streamlined processes removing waste. (£0.071M) 	498,000
Council Governance	 Fundamental review of organisational approach to Council Governance Review of commercially traded services – JAGU and School Appeals 	54,000
Business Support	 Business Support Service transferred to Customer, Information & Digital Radical redesign of Business Support Service, with a revised vision. Collaborative redesign of services to reduce waste Enhanced use of technology and automation. (£653K deliverable over 2 years) 	215,000
Legal Services	 Extensive review of operating model to ensure fit for purpose and sustainable to support organisational needs including: Increased operational management capacity to support compliance & client relationships via the introduction of a Practice & Legal Services Manager More sustainable financial & workforce resilience through enhanced career progression opportunities, utilising Paralegals & Legal Executives, reducing need for more costly solicitors. Better utilisation of technology & automation to drive efficient 	115,000
TOTAL	working practices & processes	1,104,000

2025/26 PHASE 2 TRANSFORMATION CORE DIRECTORATE

SERVICE AREA	TARGET EFFICIENCY SAVING £M		
Operational Finance & Schools Catering	140,000		
Corporate Finance & Business Partnering	150,000		
Human Resources	180,000		
Communications & Marketing	50,000		
Business Improvement & Intelligence	120,000		
Continual Service Improvement	100,000		
Service Operations	190,000		
Business Support	430,000		
Elections	45,000		
TOTAL	1,405,000		

DIRECTORATE SUMMARY SPENDING PLANS 2024/25

2 RES	PENING 024/25 SOURCE VELOPE <u>EM</u> 12.633 37.505 50.138 18.882 40.539 59.421	Pay* EM 1.049 0.831 1.880 1.065	Demography & Demand £M - 9.510 9.510	Investment - 5.400 5.400	SUB -TOTAL PRE EFFICIENCIES 13.682 53.246	Efficiencies £M -2.650	REVISED 2024/25 RESOURCE ENVELOPE 13.682
CHILDRENS DIRECTORATE Education and Early Start Prevention Children Assessment and Care Management TOTAL CHILDRENS GROWTH & SUSTAINABILITY Regeneration and Culture Environment and Transport TOTAL GROWTH & SUSTAINABILITY PLACE HEALTH & ADULTS Adults Assessment and Care Management TOTAL PLACE HEALTH & ADULTS PUBLIC HEALTH & COMMUNITIES Public Health Safer, Stronger & Healthier Communities	12.633 37.505 50.138 18.882 40.539	1.049 0.831 1.880	- 9.510		53.246		
Education and Early Start Prevention Education and Early Start Prevention Children Assessment and Care Management Image: Comparison of Comparison	37.505 50.138 18.882 40.539	0.831 1.880			53.246	-2.650	
Children Assessment and Care Management Image: Comparison of Care Management TOTAL CHILDRENS Image: Comparison of Care Management GROWTH & SUSTAINABILITY Image: Comparison of Care Management TOTAL GROWTH & SUSTAINABILITY Image: Comparison of Care Management TOTAL PLACE HEALTH & ADULTS Image: Comparison of Care Management TOTAL PLACE HEALTH & ADULTS Image: Comparison of Care Management TOTAL PLACE HEALTH & COMMUNITIES Image: Comparison of Care Management Safer, Stronger & Healthier Communities Image: Comparison of Care Management	37.505 50.138 18.882 40.539	0.831 1.880			53.246	-2.650	
TOTAL CHILDRENS GROWTH & SUSTAINABILITY Regeneration and Culture Environment and Transport TOTAL GROWTH & SUSTAINABILITY PLACE HEALTH & ADULTS Adults Assessment and Care Management TOTAL PLACE HEALTH & ADULTS PUBLIC HEALTH & COMMUNITIES Public Health Safer, Stronger & Healthier Communities	50.138 18.882 40.539	1.880				-2.650	
GROWTH & SUSTAINABILITY Regeneration and Culture Environment and Transport TOTAL GROWTH & SUSTAINABILITY PLACE HEALTH & ADULTS Adults Assessment and Care Management TOTAL PLACE HEALTH & ADULTS PUBLIC HEALTH & COMMUNITIES Public Health Safer, Stronger & Healthier Communities	18.882 40.539		9.510	5.400			50.596
Regeneration and Culture Environment and Transport TOTAL GROWTH & SUSTAINABILITY PLACE HEALTH & ADULTS Adults Assessment and Care Management TOTAL PLACE HEALTH & ADULTS PUBLIC HEALTH & COMMUNITIES Public Health Safer, Stronger & Healthier Communities	40.539	1.065			66.928	-2.650	64.278
Environment and Transport TOTAL GROWTH & SUSTAINABILITY PLACE HEALTH & ADULTS Adults Assessment and Care Management TOTAL PLACE HEALTH & ADULTS PUBLIC HEALTH & COMMUNITIES Public Health Safer, Stronger & Healthier Communities	40.539	1.065					
TOTAL GROWTH & SUSTAINABILITY PLACE HEALTH & ADULTS Adults Assessment and Care Management TOTAL PLACE HEALTH & ADULTS PUBLIC HEALTH & COMMUNITIES Public Health Safer, Stronger & Healthier Communities			-	0.900	20.847	-2.000	18.847
PLACE HEALTH & ADULTS Adults Assessment and Care Management TOTAL PLACE HEALTH & ADULTS PUBLIC HEALTH & COMMUNITIES Public Health Safer, Stronger & Healthier Communities	59 421	1.273	1.950	0.150	43.912	-1.220	42.692
Adults Assessment and Care Management TOTAL PLACE HEALTH & ADULTS PUBLIC HEALTH & COMMUNITIES Public Health Safer, Stronger & Healthier Communities	33.421	2.338	1.950	1.050	64.759	-3.220	61.539
TOTAL PLACE HEALTH & ADULTS PUBLIC HEALTH & COMMUNITIES Public Health Safer, Stronger & Healthier Communities							
PUBLIC HEALTH & COMMUNITIES Public Health Safer, Stronger & Healthier Communities	55.906	1.086	6.635	-	63.627	-1.261	62.366
Public Health Safer, Stronger & Healthier Communities	55.906	1.086	6.635	0.000	63.627	-1.261	62.366
Safer, Stronger & Healthier Communities							
	3.369	-	-	-	3.369	-	3.369
TOTAL PUBLIC HEALTH & COMMUNITIES	7.049	0.526	-	-	7.575	-0.169	7.406
	10.418	0.526	-	-	10.944	-0.169	10.775
CORE DIRECTORATE							
Finance	5.600	0.638		0.250	6.488	-0.222	6.266
п	10.888	0.504	-	-	11.392	-0.498	10.894
HR, Performance & Communications	5.449	0.398		0.230	6.077	-0.384	5.693
Legal & Governance	4.778	0.393	0.600	-	5.771		5.771
TOTAL CORE	26.715	1.933	0.600	0.480	29.728	-1.104	28.624
CORPORATE BUDGETS							
Levies	0.947	-		-	0.947		0.947
Corporate & Democratic Core	0.465			-	0.465		0.465
Capital Financing	19.842			-1.730	18.112		18.112
Corporate Budgets & Provisions	6.570	1.148		1.815	9.533		9.533
TOTAL CORPORATE	27.824	1.148	0.000	0.085	29.057	0.000	29.057
TOTAL NET BUDGET	230,422	8.911	18.695	7.015	265.043	-8.404	256,639

*pay budgets to be finalised following agreement of 2024 pay offer

This page is intentionally left blank

DIRECTORATE SUMMARY SPENDING PLANS 2025/26

OPER 2022 RESDO ENVEL CHILDRENS DIRECTORATE EI Education and Early Start Prevention EI Children Assessment and Care Management EI TOTAL CHILDRENS GROWTH & SUSTAINABILITY Regeneration and Culture Environment and Transport TOTAL GROWTH & SUSTAINABILITY PLACE HEALTH & ADULTS PLACE HEALTH & ADULTS PUBLIC HEALTH & COMMUNITIES Public Health Safer, Stronger & Healthier Communities TOTAL PUBLIC HEALTH & COMMUNITIES CORE DIRECTORATE Finance IT HR, Performance & Communications Legal & Governance TOTAL CORE EI	5/26 URCE LOPE	Pay EM 0.335 0.299 0.634 0.467 0.462 0.929 0.331 0.331 0.222 0.218 0.440	Demography & Demand	Investment	SUB -TOTAL PRE EFFICIENCIES 14.017 51.495 65.512 19.314 44.004 63.318 67.014 67.014 3.591	Efficiencies (Provisional)* EM TBC TBC 0.000 TBC TBC TBC TBC TBC	REVISED 2025/26 RESOURCE ENVELOPE 14.017 51.495 65.512 19.314 44.004 63.318 67.014 67.014 3.591
CHILDRENS DIRECTORATE Education and Early Start Prevention Children Assessment and Care Management TOTAL CHILDRENS GROWTH & SUSTAINABILITY Regeneration and Culture Environment and Transport TOTAL GROWTH & SUSTAINABILITY PLACE HEALTH & ADULTS Adults Assessment and Care Management TOTAL PLACE HEALTH & ADULTS PUBLIC HEALTH & COMMUNITIES Public Health Safer, Stronger & Healthier Communities TOTAL PUBLIC HEALTH & COMMUNITIES Finance IT HR, Performance & Communications Legal & Governance	13.682 50.596 64.278 18.847 42.692 61.539 62.366 62.366 3.369 7.406	0.335 0.299 0.634 0.467 0.462 0.929 0.331 0.331 0.222 0.218	- 0.600 0.600 - 0.700 0.700 4.317	0.150 0.150	51.495 65.512 19.314 44.004 63.318 67.014 67.014	твс твс 0.000 твс твс 0.000 твс твс	51.495 65.512 19.314 44.004 63.318 67.014 67.014
Education and Early Start Prevention Children Assessment and Care Management TOTAL CHILDRENS <i>GROWTH & SUSTAINABILITY</i> Regeneration and Culture Environment and Transport TOTAL GROWTH & SUSTAINABILITY <i>PLACE HEALTH & ADULTS</i> Adults Assessment and Care Management TOTAL PLACE HEALTH & ADULTS PUBLIC HEALTH & COMMUNITIES Public Health Safer, Stronger & Healthier Communities TOTAL PUBLIC HEALTH & COMMUNITIES Finance IT HR, Performance & Communications Legal & Governance TOTAL CORE	50.596 64.278 18.847 42.692 61.539 62.366 62.366 3.369 7.406	0.299 0.634 0.467 0.462 0.929 0.331 0.331 0.222 0.218	0.600 - 0.700 0.700 4.317	0.150 0.150	51.495 65.512 19.314 44.004 63.318 67.014 67.014	твс 0.000 твс 0.000 твс твс твс	51.495 65.512 19.314 44.004 63.318 67.014 67.014
Children Assessment and Care Management TOTAL CHILDRENS GROWTH & SUSTAINABILITY Regeneration and Culture Environment and Transport TOTAL GROWTH & SUSTAINABILITY PLACE HEALTH & ADULTS Adults Assessment and Care Management TOTAL PLACE HEALTH & ADULTS PUBLIC HEALTH & COMMUNITIES Public Health Safer, Stronger & Healthier Communities TOTAL PUBLIC HEALTH & COMMUNITIES CORE DIRECTORATE Finance IT HR, Performance & Communications Legal & Governance TOTAL CORE	50.596 64.278 18.847 42.692 61.539 62.366 62.366 3.369 7.406	0.299 0.634 0.467 0.462 0.929 0.331 0.331 0.222 0.218	0.600 - 0.700 0.700 4.317	0.150 0.150	51.495 65.512 19.314 44.004 63.318 67.014 67.014	твс 0.000 твс 0.000 твс твс твс	51.495 65.512 19.314 44.004 63.318 67.014 67.014
TOTAL CHILDRENS GROWTH & SUSTAINABILITY Regeneration and Culture Environment and Transport TOTAL GROWTH & SUSTAINABILITY PLACE HEALTH & ADULTS Adults Assessment and Care Management TOTAL PLACE HEALTH & ADULTS PUBLIC HEALTH & COMMUNITIES Public Health Safer, Stronger & Healthier Communities TOTAL PUBLIC HEALTH & COMMUNITIES Public Health Safer, Stronger & Healthier Communities TOTAL PUBLIC HEALTH & COMMUNITIES Public Health Safer, Stronger & Healthier Communities TOTAL PUBLIC HEALTH & COMMUNITIES Legal & Governance TOTAL CORE	64.278 18.847 42.692 61.539 62.366 62.366 3.369 7.406	0.634 0.467 0.462 0.929 0.331 0.331 0.222 0.218	0.600 - 0.700 0.700 4.317	0.150 0.150	65.512 19.314 44.004 63.318 67.014 67.014	0.000 TBC 0.000 TBC TBC	65.512 19.314 44.004 63.318 67.014 67.014
GROWTH & SUSTAINABILITY Regeneration and Culture Environment and Transport TOTAL GROWTH & SUSTAINABILITY PLACE HEALTH & ADULTS Adults Assessment and Care Management TOTAL PLACE HEALTH & ADULTS PUBLIC HEALTH & COMMUNITIES Public Health Safer, Stronger & Healthier Communities TOTAL PUBLIC HEALTH & COMMUNITIES Finance IT HR, Performance & Communications Legal & Governance TOTAL CORE	18.847 42.692 61.539 62.366 62.366 3.369 7.406	0.467 0.462 0.331 0.331 0.222 0.218	0.700 0.700 4.317	0.150 0.150	19.314 44.004 63.318 67.014 67.014	твс твс 0.000 твс ТВС	19.314 44.004 63.318 67.014 67.014
Regeneration and Culture Environment and Transport TOTAL GROWTH & SUSTAINABILITY PLACE HEALTH & ADULTS Adults Assessment and Care Management TOTAL PLACE HEALTH & ADULTS PUBLIC HEALTH & COMMUNITIES Public Health Safer, Stronger & Healthier Communities TOTAL PUBLIC HEALTH & COMMUNITIES Public Health Safer, Stronger & Healthier Communities TOTAL PUBLIC HEALTH & COMMUNITIES Potential Core DiffectorAte Finance IT HR, Performance & Communications Legal & Governance TOTAL CORE	42.692 61.539 62.366 62.366 3.369 7.406	0.462 0.929 0.331 0.331 0.222 0.218	0.700 4.317	0.150	44.004 63.318 67.014 67.014	твс 0.000 твс ТВС	44.004 63.318 67.014 67.014
Environment and Transport TOTAL GROWTH & SUSTAINABILITY PLACE HEALTH & ADULTS Adults Assessment and Care Management TOTAL PLACE HEALTH & ADULTS PUBLIC HEALTH & COMMUNITIES Public Health Safer, Stronger & Healthier Communities TOTAL PUBLIC HEALTH & COMMUNITIES CORE DIRECTORATE Finance IT HR, Performance & Communications Legal & Governance TOTAL CORE	42.692 61.539 62.366 62.366 3.369 7.406	0.462 0.929 0.331 0.331 0.222 0.218	0.700 4.317	0.150	44.004 63.318 67.014 67.014	твс 0.000 твс ТВС	44.004 63.318 67.014 67.014
TOTAL GROWTH & SUSTAINABILITY PLACE HEALTH & ADULTS Adults Assessment and Care Management TOTAL PLACE HEALTH & ADULTS PUBLIC HEALTH & COMMUNITIES Public Health Safer, Stronger & Healthier Communities TOTAL PUBLIC HEALTH & COMMUNITIES CORE DIRECTORATE Finance IT HR, Performance & Communications Legal & Governance TOTAL CORE	61.539 62.366 62.366 3.369 7.406	0.929 0.331 0.331 0.222 0.218	0.700 4.317	0.150	63.318 67.014 67.014	0.000 твс ТВС	63.318 67.014 67.014
PLACE HEALTH & ADULTS Adults Assessment and Care Management TOTAL PLACE HEALTH & ADULTS PUBLIC HEALTH & COMMUNITIES Public Health Safer, Stronger & Healthier Communities TOTAL PUBLIC HEALTH & COMMUNITIES CORE DIRECTORATE Finance IT HR, Performance & Communications Legal & Governance TOTAL CORE	62.366 62.366 3.369 7.406	0.331 0.331 0.222 0.218	4.317	-	67.014 67.014	TBC TBC	67.014 67.014
Adults Assessment and Care Management TOTAL PLACE HEALTH & ADULTS PUBLIC HEALTH & COMMUNITIES Public Health Safer, Stronger & Healthier Communities TOTAL PUBLIC HEALTH & COMMUNITIES CORE DIRECTORATE Finance IT HR, Performance & Communications Legal & Governance TOTAL CORE	62.366 3.369 7.406	0.331 0.222 0.218		0.000	67.014	ТВС	67.014
TOTAL PLACE HEALTH & ADULTS PUBLIC HEALTH & COMMUNITIES Public Health Safer, Stronger & Healthier Communities TOTAL PUBLIC HEALTH & COMMUNITIES CORE DIRECTORATE Finance IT HR, Performance & Communications Legal & Governance TOTAL CORE	62.366 3.369 7.406	0.331 0.222 0.218		0.000	67.014	ТВС	67.014
PUBLIC HEALTH & COMMUNITIES Public Health Safer, Stronger & Healthier Communities TOTAL PUBLIC HEALTH & COMMUNITIES CORE DIRECTORATE Finance IT HR, Performance & Communications Legal & Governance TOTAL CORE	3.369 7.406	0.222 0.218	4.317	0.000			
Public Health Safer, Stronger & Healthier Communities TOTAL PUBLIC HEALTH & COMMUNITIES CORE DIRECTORATE Finance IT HR, Performance & Communications Legal & Governance TOTAL CORE	7.406	0.218	-	-	3.591	твс	3.591
Safer, Stronger & Healthier Communities TOTAL PUBLIC HEALTH & COMMUNITIES CORE DIRECTORATE Finance IT HR, Performance & Communications Legal & Governance TOTAL CORE	7.406	0.218	-	-	3.591	твс	3.591
TOTAL PUBLIC HEALTH & COMMUNITIES CORE DIRECTORATE Finance IT HR, Performance & Communications Legal & Governance TOTAL CORE			-				
CORE DIRECTORATE Finance IT HR, Performance & Communications Legal & Governance TOTAL CORE	10.775	0 440		-	7.624	твс	7.624
Finance IT HR, Performance & Communications Legal & Governance TOTAL CORE		0.770	0.000	-	11.215	0.000	11.215
IT HR, Performance & Communications Legal & Governance TOTAL CORE							
HR, Performance & Communications Legal & Governance TOTAL CORE	6.266	0.243	0.000	0.250	6.759	твс	6.759
Legal & Governance TOTAL CORE	10.894	0.147	-	-	11.041	твс	11.041
TOTAL CORE	5.693	0.234	-		5.927	твс	5.927
	5.771	0.098	-	-	5.869	твс	5.869
	28.624	0.722	0.000	0.250	29.596	0.000	29.596
CORPORATE BUDGETS							
Levies	0.947	0.000	-	-	0.947	твс	0.947
Corporate & Democratic Core	0.465	0.002	-	-	0.467	твс	0.467
Capital Financing	18.112	0.000		0.570	18.682	твс	18.682
Corporate Budgets & Provisions	9.533	0.353	1.000	4.015	14.901	твс	14.901
TOTAL CORPORATE							
TOTAL NET BUDGET	29.057	0.355	1.000	4.585	34.997	0.000	34.997

*Current gap of £12.4M to be addressed in 25/26 via Phase 2 Transformation Programe

This page is intentionally left blank

DIRECTORATE SUMMARY SPENDING PLANS 2026/27

		A	NDD		LESS	
DIRECTORATE	OPENING 2026/27 RESOURCE ENVELOPE	Pay	Demography & Demand	SUB -TOTAL PRE EFFICIENCIES	Efficiencies	REVISED 2026/27 RESOURCE ENVELOPE
	£M	£M	£M		£M	
CHILDRENS DIRECTORATE						
Education and Early Start Prevention	14.017	0.335		14.352	TBD	14.352
Children Assessment and Care Management	51.495	0.299	0.600	52.394	TBD	52.394
TOTAL CHILDRENS	65.512	0.634	0.600	66.746	TBD	66.746
GROWTH & SUSTAINABILITY						
Regeneration and Culture	19.314	0.467		19.781	TBD	19.781
Environment and Transport	44.004	0.462	0.700	45.166	TBD	45.166
TOTAL GROWTH & SUSTAINABILITY	63.318	0.929	0.700	64.947	TBD	64.947
PLACE HEALTH & ADULTS						
Adults Assessment and Care Management	67.014	0.331	2.000	69.345	TBD	69.345
TOTAL PLACE HEALTH & ADULTS	67.014	0.331	2.000	69.345	TBD	69.345
PUBLIC HEALTH & COMMUNITIES						
Public Health	3.591	0.222		3.813	TBD	3.813
Safer, Stronger & Healthier Communities	7.624	0.218		7.842	TBD	7.842
TOTAL PUBLIC HEALTH & COMMUNITIES	11.215	0.440	0.000	11.655	TBD	11.655
CORE DIRECTORATE						
Finance	6.759	0.243		7.002	TBD	7.002
π	11.041	0.147		11.188	TBD	11.188
HR, Performance & Communications	5.927	0.234		6.161	TBD	6.161
Legal & Governance	5.869	0.098		5.967	TBD	5.967
TOTAL CORE	29.596	0.722	0.000	30.318	TBD	30.318
CORPORATE BUDGETS						
Levies	0.947	0.000		0.947	TBD	0.947
Corporate & Democratic Core	0.467	0.002		0.469	TBD	0.469
Capital Financing	18.682	0.000	0.570	19.252	TBD	19.252
Corporate Budgets & Provisions	14.901	0.353	1.000	16.254	TBD	16.254
TOTAL CORPORATE	34.997	0.355	1.570	36.922	TBD	36.922
TOTAL NET BUDGET	271.652	3.411	4.870	279.933	TBD	279.933

*Current gap of £15.5M to be addressed in 25/26 - 26/27 via Phase 2 Transformation Programe/other efficiencies

This page is intentionally left blank

BARNSLEY METROPOLITAN BOROUGH COUNCIL

2024/25 SCHOOLS DELEGATED BUDGETS

1. <u>Purpose of the Report</u>

1.1 To seek approval for the proposed 2024-25 schools' budget and for the transfer of schools' funding to the high needs budget, following consultation with schools and the Barnsley's Schools Forum.

2. <u>Recommendations</u>

- 2.1 That Cabinet approves the local schools funding formula and the proposed schools' budget as outlined in this report subject to the outcome of the submitted Disapplication Request to DfE (see para 2.2).
- 2.2 That Cabinet approves the transfer of funding (1%) from the schools' block (£1.9M) to the high needs block (subject to DfE's approval).

3. <u>Schools Funding Settlement 2024/25</u>

3.1 Details of the 2024/25 funding settlement for schools was announced on 19 December 2023. The total schools funding for Barnsley for 2024-25 is £272.5M. This equates to a £16.7M increase in funding compared to 2023-24. The table below compares Barnsley's DSG allocation for 2024/25 to the current year on an equivalent basis.

	2023-24 £M	2023-24 £M	Change £M
Schools Block*	197.269	202.747	5.477
High Needs Block	40.384	42.154	1.769
Early Years Block	16.538	25.991	9.453
Central Schools Services	1.602	1.575	-0.027
	255.793	272.467	16.672

* Schools block allocation for 23/24 has been adjusted to include £6.316m mainstream schools additional grant (to make it comparable to 24/25)

- 3.2 The following summarises the main funding changes in 2023-24:
 - Schools Block the increase in funding of £5.5M is attributed to increase in pupil numbers (£1.5M) as per the October 2023 schools census and increased funding (as announced by the Govt in the 2022 Autumn Statement) allocated through the National Funding Formula (£4.0M).
 - **High Needs Block** the £1.8M funding increase is due to increased funding through the high needs National Funding Formula (£1.6M); and the increase

in pupils in special schools (£0.2M). The increased high needs funding reflects the additional £440M investment by the Govt to support SEND pupils and address increasing pressures in the high needs budget.

- Early years Block the significant increase in funding mainly relates to the following:
 - a 6% increase in the 3 & 4 year old early years funding rate
 - extension of the 2 year old early years childcare entitlement to working parents from April 2024; and
 - the introduction of early years childcare funding entitlement for working parents with children aged 9 months and above from September 2024.

4. Barnsley's Schools Funding formula (2024/25)

- 4.1 A consultation exercise was undertaken in November 2023, which sought views on changes to Barnsley's schools' funding formula. The aim was to deliver on the Government's requirement for further alignment of the local school's formulae to the national formula. The outcome of the consultation was reported to the Schools Forum on 12 December 2023.
- 4.2 The following, reflects the main implemented changes to Barnsley's local funding formula for 2023-24:
 - Increase in the basic entitlement unit funding for primary and secondary in line with the 2024-25 national formula values.
 - Increase in the unit funding rates in the Barnsley's formula to the national formula level for the following funding factors: Deprivation; Low Prior Attainment; Mobility, sparsity and English as an Additional Language (EAL).
 - A formulaic approach to allocating split sites funding has been introduced to ensure that funding for schools which operate across more than one site will be provided on a consistent basis. Only two schools are impacted by the inclusion of this funding factor.
 - Increase in the Lump Sum factor to £134,000 per school to match the NFF amount.
 - Continue to protect schools from adverse formula changes by setting the Minimum Funding Guarantee (MFG) at 0.5% (in line with the national formula).
 - Growth funding will be managed outside the funding formula based on the Council's Pupil Growth criteria. The amount to be top sliced from the schools' block for 2024-25 is £600k (based on an assessment of existing commitments and planned growth).

5. Funding transfer to high needs

- 5.1 Barnsley continues to face increased cost pressures in the high needs block, with a deficit budget currently projected for 2024-25 (as per the DSG management plan). There is local flexibility for the transfer of funding from the schools to high needs block in 2024-25, subject to Schools Forum approval (NB DfE approval required for transfers above 0.5%).
- 5.2 The Council has consulted with schools and the Schools' Forum on the proposal to transfer 1% of the schools' funding to the high needs block. The transferred funding (£2.0M) will be used to fund the commissioning of new SEND places in local Barnsley schools to stem the placements in costly independent settings.
- 5.3 The 1% funding transfer proposal was approved by the Schools' Forum on 12 December 2023. DfE approval of the proposal would not be confirmed till the end of January 2023. However, the attached school budget proposal put forward for assumes the 1% funding transfer.

6. Proposed 2024/25 Schools Delegated Budget

6.1 Submission of Barnsley's schools funding formula and confirmation of political ratification of the schools' budget is required by DfE. The table below outlines the proposed schools' budget for 2024/25 and reflect the changes to Barnsley's local schools' formula as detailed in paragraph 4.2 and the 1% funding transfer as outlined in paragraph 5.3 (subject to DfE decision).

	2023/24 Budget	2024/25 Budget	Variance
	<u>£'000</u>	<u>£'000</u>	<u>£'000</u>
Schools block funding*	190,953	202,747	11,795
Growth fund	-474	-600	-126
Funding transfer to high needs block**	-1,877	-2,010	-133
	188,602	200,137	11,536

* The mainstream schools additional grant of £6.317m was excluded from 23/24 block funding (as it was allocated as a separate grant funding to schools), however it has been rolled into 2024/25 DSG budget allocation by DfE

**2024/25 funding transfer subject to DfE approval

1) Age Weighted Pupil Unit (AWPU)	132,695	139,827	7,132
2) Deprivation	20,141	23,262	3,121
3) English as an Additional Language	689	873	184
4) Mobility	80	104	24
5) Prior Attainment	11,633	11,918	285
6) Lump sum	11,264	11,792	528
7) Sparsity	29	46	16
8) Split Site(NEW)	26	121	95
9) Minimum pupil funding	528	367	-161
10) Minimum Funding Guarantee	194	52	-142
11) Rates	1,626	1,753	127
12) PFI funding	9,696	10,024	327
	188,602	200,137	11,536

2024/25 - 2027/28 CAPITAL INVESTMENT PROGRAMME

1. <u>Purpose of Report</u>

1.1 To agree the 24/25 capital investment programme and future year emerging priorities.

2. <u>Recommendations</u>

It is recommended that:

- 2.1 Members note the Council's plan for identifying and prioritising capital investment needs;
- 2.2 Members note the Council's current approved capital investment programme totalling £259.0M [General Fund £216.3M and Housing £42.7M];
- 2.3 Members note the Council's overall highways and transport capital funding totalling £85.9M over the 5-year period to 27/28, and approve the £10.4M for immediate consideration as part of the 24/25 highways maintenance programme;
- 2.4 Members approve the Council's operational asset replacement programme allocations totalling £7.6M for immediate consideration, as set out at paragraph 5.10;
- 2.5 Members approve the Council's schools and disabled facilities grant allocations (£7.6M) for immediate consideration, as set out in paragraphs 5.12 5.18 and detailed in Appendix 2;
- 2.6 Members note the Council's Housing Investment Programme for 2024/25-2027/28 totalling £38.4M, described in paragraphs 5.19 5.21, already approved by Council on 24th January 2024 (Cab. 24.01.2024/ refers);
- 2.7 Members note and agree 'in principle' the external funding opportunities available as outlined in section 6. Additional reports are to be submitted for Members' consideration as funding is confirmed;
- 2.9 Members note the Council's approach to maintaining a live pipeline of capital investment proposals including health and safety / regulatory / business critical priorities, as outlined at paragraph 7.5 but that these proposals will only be brought forward should additional funding become available.

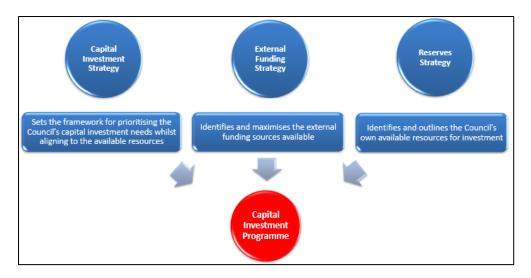
3. Background and Context

- 3.1 The proposed 24/25 Capital Investment Programme is largely derived via detailed consideration of the following three key strategies':
 - The Capital Investment Strategy 2024/25 this strategy sets out the overall framework for identifying and prioritising the Council's capital investment priorities and seeks to align those priorities against all available resources.

Members are asked to note that included within, and integral to this, is the Council's Place Based Investment Plan (PBIP).

The PBIP, which was approved by Cabinet in 2022, seeks to deliver the infrastructure and assets necessary to support the delivery of the Barnsley 2030 vision and wider South Yorkshire Renewal Fund Programme – which is reflected in the scheme proposals contained in this report.

- The External Funding Strategy this strategy provides a framework that supports the Council in identifying and then optimising external funding opportunities in support of the Council's strategic objectives; and
- The Reserves Strategy 2024/25 this strategy aims to maximise, and efficiently allocate, all available internal balances (e.g. year-end underspends) and "one off" resources (e.g. capital receipts) to support investment proposals that achieve the Council's strategic objectives.
- 3.2 All three strategies work together to identify priorities and all available resource options (whether they be internal, external or combined) to progress our 'pipeline' of investment proposals that meet the Council's priorities. The strategies also work to identify where any funding gaps or barriers, such as funding eligibility, exist.
- 3.3 The diagram below describes the interaction between these strategies when considering investment proposals.



3.4 This report introduces the totality of investment proposals being considered as part of the 2024/25 to 2027/28 Capital Investment Programme and provides a more detailed overview of those resources currently available to support these proposals, along with identifying future funding gaps and opportunities.

4. <u>The Prioritisation Approach</u>

- 4.1 The Capital Investment and External Funding strategies set out the principles and processes which govern the prioritisation of the Capital Investment Programme and it is within this context that all new investment proposals have been considered.
- 4.2 Members should note that no new investment proposals have been considered, outside of any external funding allocations (Section 5 details) and external funding opportunities (Section 6 details).
- 4.3 As a result, there is no new internal funding identified towards future capital schemes at this time. This falls in line with the wider council message to reduce non-essential spend during the current economic climate.

5. Capital Programme and 24/25 Proposals

Current Capital Programme

- 5.1 The Council's current capital programme totals £259.0M, split between general fund investments of £216.3M and housing investments of £42.7M. These investments all relate to previous decisions taken by the Council and are fully funded. A breakdown of the major schemes in progress are shown within Appendix 3.
- 5.2 After consideration of the 2024/25 investment proposals, the specific programmes will be added to the Capital Programme. This consolidated position is reflected in the Council's 24/25 Capital Investment Strategy.

Future Funding Identified

- 5.3 The Council has also identified a further £67.8M of funding which has been provisionally set aside for future capital schemes. This is made up entirely of external funding opportunities detailed in Section 6.
- 5.4 Any amounts will be released into the programme only if formal approval is reached for use against a specific project.

2024/25 Investment Proposals

Highways Capital Investment

- 5.5 The Council has allocated resources across the 5-year period 23/24 through 27/28, (£80.5M) as part of the City Region Sustainable Transport Settlement (CRSTS). This funding is split into two allocations:
 - £27.3M being of 5 years' funding for the Council's highway maintenance programme equating to c.£5.1M per annum through to 25/26 and c.£6.0M per annum from 26/27; and
 - £53.3M in respect of one-off strategic highways infrastructure projects.

- 5.6 The allocation for 24/25 totals £5.1M and comprises the Local and Neighbourhood Transport Programme (£1.1M) and a Transport Network Asset Maintenance Programme (£4.0M); both of which are available to invest in the Borough's highways maintenance needs. In addition, a further £3.3M of the council's own resource is considered annually towards the highways maintenance budget.
- 5.7 Furthermore, it is recommended that a further £2M be provisionally set aside to repair and improve the Borough's classified roads. These resources will be released pending approval of future detailed reports.
- 5.8 It should be noted that the Council has also developed a number of strategic infrastructure projects totalling £53.3M, including active travel hubs and routes, quality bus corridors and improvements to key roundabouts. These have been approved previously, with members asked to note the re-profiled amounts split between the individual projects as stated in Appendix 1. These amounts will then be drawn down and released into the programme via the full approval process.

	2023/24 £M	2024/25 £M	2025/26 £M	2026/27 £M	2027/28 £M	TOTAL £M
Specific Funding to be Approved						
Highways Maintenance						
Local Highways Maintenance Programme	5.100	5.100*	5.100	6.000	6.000	27.300
BMBC Highways Maintenance	-	3.300*	-	-	-	3.300
BMBC Classified Roads Investment Programme	-	2.000	-	-	-	2.000
Total for Approval	5.100	10.400	5.100	6.000	6.000	32.600

Table 1 – Highways & Transport Capital Investment

Funding Allocations to be Re-Profiled						
Strategic Infrastructure Various Infrastructure Projects (Appendix 1)	1.640	11.727	19.550	20.366	-	53.283
Total Highways Investment	6.740	22.127	24.650	26.366	6.000	85.883

* This report is seeking approval in principle of the £5.1M Local Highways Maintenance Programme for 24/25 monies, and £3.3M Highways Maintenance monies, which are considered on an annual basis

5.9 It is recommended that the proposals that relate to specific annual government allocations are progressed immediately, in line with the Council's existing governance arrangements. **Recommendation 2.3 refers.**

Council Replacement Programmes

- 5.10 The Council has two rolling programmes whereby certain assets are replaced when required to ensure services can be delivered effectively. The two priorities requiring approval as part of this report are:
 - **Bin Replacement Programme**: A three year rolling programme where bins are replaced across the borough.
 - Vehicle Replacement Programme: Dealing with replacing specialist council vehicles at the end of their useful life.
- 5.11 These costs have already been set aside within current budgets, and as such no new funding is required to be identified as part of this approval.

	2024/25	2025/26	2026/27	Total
	£M	£M	£M	£M
Specific Funding to be Approved				
Bin Replacement Programme	0.394	0.433	0.477	1.304
Vehicle Replacement Programme	6.345	-	-	6.345
Total	6.739	0.433	0.477	7.649

Table 2 – Replacement Programme Funding

Schools / Disabled Facilities Capital Investment

5.12 The Council also receives annual allocations to invest in its schools infrastructure and in disabled facilities in private properties

School Maintenance Programme

5.13 Anticipated resources in 24/25 (£0.678M) relate to investment and maintenance in the schools' stock, early years settings and children's centres (maintenance allowance).

School Admission / Basic Need Programme

5.14 In February 2021, the government announced they would be determining Basic Needs allocations based on the Department for Education's annual Schools Capacity (SCAP) survey. This assesses the number of places available in individual areas, overlayed by the ONS birth data to identify where shortfalls potentially exist in 4/5 years' time. This formula expects no shortfall of places in Barnsley and therefore no funding is anticipated for 24/25 or 25/26, however due to a recent change in the survey funding is expected to be available from 26/27.

School High Needs Provision (SEND)

- 5.15 This grant (estimated at £3.278M for 24/25) is provided to support the Council with the delivery of new and improved provision for children with special educational needs and disabilities within the Borough.
- 5.16 Members should note that as part of the safety valve programme and the Council's deficit reduction plan, the Council has submitted a joint bid with Sheffield City Council to develop a 200-place free special school near the border of both authorities. This school is to be funded directly by the Department for Education under the free school programme and is due to be completed by 2026/27.

Disabled Facilities Programme (DFG)

5.17 The Council is expected to receive an estimated grant allocation totalling £3.672M for 24/25 relating to the DFG element of the Better Care Fund.

	2024/25 £M
Specific Funding to be Approved	
School Maintenance Programme (indicative) * School Admissions Programme High Needs Provision (SEND) * Disabled Facilities Programme (indicative) *	0.678 - 3.278 3.672
Total	7.628

Table 3: Specific Funding - Schools / Disabled Facilities Capital Investment

* Figures based on 2023/24 allocation as no indicative figures released by Central Government at the time of writing this report.

5.18 It is recommended that the proposals that relate to specific annual government allocations are progressed immediately, in line with the Council's existing governance arrangements. **Recommendation 2.5 refers.**

Housing Capital Investment

- 5.19 The Council's housing capital investment is considered as follows:
 - Core Programme including the annual Decency programme that maintains key components [kitchens, bathrooms, windows, doors, heating systems, roofs etc.] of c.1,200 house, and the supplementary programme that provides for structural works, disabled adaptations and major void works to the housing stock;
 - Housing Growth / Added Value Investments targeted investment based on the Council's strategic housing priorities.

5.20 These schemes, already approved by Council for period 2024-28, are shown in the table below.

Table 4: Housing Capital Investments

Programme	Investment Proposal	TOTAL £M	
Core	HRA BHS Programme	8.636	
Core	HRA Supplementary Works	9.303	
Sub Total – Core Programme			
Housing Growth	Housing Growth New Build Programme		
Sub Total - Housing Growth / Added Value			
2024 - 2028 Capital Investments			

5.21 It should be noted that the council's five-year programme only covers the period to 2027/28 whereas the full HRA report is to 2028/29. A further £22.3M is requesting approval in this additional year, taking the full HRA approval to £60.8M. This additional amount will therefore see formal inclusion in the 25/26 capital budget papers.

Revised Total Capital Investment Programme

5.22 On the basis that the above investment proposals are approved alongside the housing investment of £38.4M (already approved by Members on 1st Feb 24), the total revised approved capital programme will be **£323.0M**, aligned to the Council's Corporate Priorities.

	2023/24 £M	2024/25 £M	2025/26 £M	2026/27 £M	2027/28 £M	Total £M
Current Capital Investment Programme	139.9	77.0	21.4	20.7	-	259.0
New Approvals						
Highways & Transport Investment	-	10.4	-	-	-	10.4
(Table 1)						
Replacement Programme (Table 2)	-	6.7	0.4	0.5	-	7.6
Schools & Disabled Facilities Investment (Table 3)	-	7.6	-	-	-	7.6
Housing Investment (Table 4) *	-	20.9	3.0	7.2	7.3	38.4
Total New Approvals	-	45.6	3.4	7.7	7.3	64.0
Revised Current Capital Investment Programme	139.9	122.6	24.8	28.4	7.3	323.0

* Already approved as part of 24/25 HRA Budget process

6. External Funding Bids / Opportunities

6.1 This section provides an overview of the main externally provided sources of capital funding that are considered likely to impact on Council's capital programme from 2024/25 onwards.

Funding Bids Notionally Agreed - Pending Formal Approval

Long Term Gainshare (LTGS)

6.2 Significant LTGS Gainshare allocations have been made to the four South Yorkshire Authorities as part of government's devolution deal with SYMCA. Allocations by authority are shown in the table below:

Business Stock Allocation Adjusted		26 Years Capital	Revenue	Annual Capital	Revenue	
	%	%		£m	£m	£m
МСА		20.00%	£94	£62	£3.60	£2.40
вмвс	16.11%	12.89%	£60	£40	£2.32	£1.55
DMBC	23.42%	18.74%	£88	£58	£3.37	£2.25
RMBC	19.02%	15.22%	£71	£47	£2.74	£1.83
SCC	41.45%	33.16%	£155	£103	£5.97	£3.98
	100.00%	100.00%	£468	£312	£18.00	£12.00

- 6.3 LTGS will be made available from 2024 and will be released over a 26-year period. For Barnsley this equates to a combined allocation of over £100m comprising; £60.32m in capital allocations; and £40.3m in revenue funding.
- 6.4 In order to deliver our Place Based Investment Plan (PBIP) at scale and pace a financial mechanism for the rapid utilisation of Gainshare funds has been agreed.
- 6.5 This mechanism will entail the Council 'forward funding' projects and then using annual Gainshare allocations to cover off the associated financing ('principal' and 'interest') costs.

• Town Centre Improvements – requiring £36.1m Gainshare

It is proposed that long term gainshare will fund further improvements within the town centre, specifically the costs of providing health and wellbeing facilities within the Alhambra centre to the benefit of all residents across the borough. The outline business case was approved in principle by SYMCA in October 23. Work has now commenced on the full business case which will be submitted for approval to SYMCA in March 2024. It is anticipated that the scheme will be implemented in two distinct phases:

- **Phase 1**: Supporting leasehold acquisition and initial capital works; and
- **Phase 2:** Funding additional capital works and commercial strategy to facilitate retail consolidation and creation of NHS health and wellbeing hub.

• Principal Towns & Local Centres Programme – requiring £20M Gainshare

The current programme includes proposals for new centres that will bring enterprise and business support to the high street, new commercial property, and placemaking programmes to bring buildings and spaces back into productive economic and social uses.

The council will seek to use £20m in Gainshare to complete the funding package required to support Phase 3.

6.6 Remaining LTGS will be released subject to further reports into cabinet. The release of funding is incumbent on Full Business Case (FBC) approval by SYMCA. BMBC Officers are currently working to develop the requisite business cases to secure the release of funding.

Long Term Plan for Towns (LTPT)

- 6.7 Announced on 1 October 2023, Barnsley will be one of 55 towns across the UK to receive £20m over a ten-year period via the LTPT initiative. £2m per annum will be awarded and this will be split down as follows; £1.5m in capital and £0.5m in revenue.
- 6.8 The aim of the funding is to address socio-economic opportunities and challenges in built-up areas of between 20,000 and 100,000 in population. The funding to be used to support the following themes:
 - Safety and security: addressing crime and antisocial behaviour; increasing footfall and activity.
 - High streets, heritage and regeneration: addressing oversupply of retail property; increasing attractiveness and accessibility; supporting business.
 - Transport and connectivity: highways infrastructure; increasing active travel.

Brownfield Funding Bid

6.9 The South Yorkshire Mayoral Combined Authority (SYMCA) has been allocated £53.3M from Government to support the development of housing schemes on brownfield land (at least 3,300 new homes by the end of March 2025).

UK Shared Prosperity Fund

- 6.10 The final (and largest) tranche of capital funding provided via the Shared Prosperity Funding is expected to support the delivery of a range of schemes in 2024/25 (circa £0.816m).
- 6.11 The delivery plan for year three is currently in the process of being finalised and will be submitted to Cabinet for approval shortly.

Funding Bids Recently Confirmed – Projects Underway

Levelling Up Round 2

6.12 In 2023 LUF2 funding to the value of £10.243M was awarded to support the Barnsley Futures programme. The programme comprises the following three distinct elements:

- > Youth Place & Space Upgrade the Youth Hub at the YMCA
- > **The Civic** Restoration and development of The Civic
- The NAVE (Northern Academy of Vocal Excellence) Purpose built centre for use by Barnsley Voice Choir

Arts Council – Cannon Hall Museum & Estates Development Fund (MEND)

6.13 £0.900M in MEND funding was awarded to the Council in 2023 by Arts Council England from the Museum Estate Development Fund (MEND) to support extensive roof repairs / replacement at Cannon Hall.

Cultural Development Fund

6.14 The total value of the capital element of the award is £3.230m and this is accompanied by a £0.700m revenue allocation to support project management and the delivery of a range of cultural activities in cultural hubs across Principal Towns.

Source		Funding Confirmed £M	Notionally Agreed £M	Total £M			
External Funding Bids:							
SYMCA	Long Term Gainshare	-	60.320	60.320			
SYMCA	Long Term Plan for Towns (LTPT)	-	15.000	15.000			
SYMCA	Brownfield Funding	-	0.260	0.260			
DLUHC	Levelling Up Fund Round 2	10.243	-	10.243			
Arts Council	MEND – Cannon Hall Roof	0.900	-	0.900			
Arts Council	Cultural Development Fund	3.230	-	3.230			
SYMCA	Shared Prosperity Fund	-	1.280	1.280			
Sub Total – E	External Funding Bids	14.373	76.860	91.233			

Table 5: External Funding Opportunities

6.15 Of the above amounts, £14.4M relates to funding already confirmed and released into the programme. A further £76.8M has been notionally agreed and will be drawn down as and when business cases are formally approved. It is expected this will be released into the programme as per the below table, with £67.8M relating to this reporting period to 2027/28.

2024/25	2025/26	2026/27	2027/28	In Period	Future Years	Total
£M	£M	£M	£M	£M	£M	£M
23.040	21.820	21.500	1.500	67.860	9.000	76.860

7. <u>Conclusion and Next Steps</u>

- 7.1 This report is seeking the formal approval of the highways & transport, replacement programme and schools / disabled facilities investments for 24/25 27/28 which totals £75.1M.
- 7.2 On the basis that the above are approved by Members, the revised approved programme will sit at £323.0M, with the total indicative capital programme over the period estimated at £390.8M. This includes any funding which has been identified for use on future schemes pending formal approval. Section 6 details these amounts.

	2023/24 £M	2024/25 £M	2025/26 £M	2026/27 £M	2027/28 £M	Total £M
Revised Current Capital Investment Programme	139.9	122.6	24.8	28.4	7.3	323.0
Funding Identified for Future Use Pending Further Approval	-	23.0	21.8	21.5	1.5	67.8
Revised Total Indicative Capital Investment Programme	139.9	145.6	46.6	49.9	8.8	390.8

- 7.3 The Council has also set aside a small contingency pot to be used against capital projects should any urgent works need undertaking. Any use of this will be communicated through necessary approval channels and/or future quarterly capital monitoring reports.
- 7.4 Progress against external funding bids will be reported as circumstances dictate.

Health & Safety / Regulatory / Business Critical Proposals

7.5 Any proposals regarding the above are ordinarily regulatory or statutory in nature, but also includes proposals that keep the Council safe and maintain / protect service delivery. Any such proposals will be considered on an <u>exceptions basis</u> as they emerge and if agreed as a priority will be funded from the capital contingency reserve.

APPENDIX 1 – HIGHWAYS INVESTMENT FOR APPROVAL

Proposal Name	Brief Description	2023/24 £M	2024/25 £M	2025/26 £M	2026/27 £M	2027/28 £M	TOTAL £M
ADDITIONAL HIGHWAYS IN	VESTMENT 23/24						
Council's Own Resources	An annual highways maintenance allocation set aside to repair the Borough's highways (principal roads / side streets).	-	3.300	-	-	-	3.300
Classified Roads Investment Programme	A further £2M has been provisionally set aside to repair and improve the Borough's classified roads	-	2.000	-	-	-	2.000
	- HIGHWAYS INVESTMENT 23/24	-	5.300	-	-	-	5.300
Local Transport Programme	Monies for maintenance of the Borough highways infrastructure including the Local and Neighbourhood Transport Complementary Programme (ITB) and the Transport Network Asset Maintenance (HMB)	-	5.100	-	-	-	5.100
SUB TOTAL – LOCAL TRA	NSPORT PROGRAMME	-	5.100	-	-	-	5.100
TOTAL HIGHWAYS INVEST	IMENTS TO BE APPROVED	-	10.400	-	-	-	10.400
A635 Quality Bus Corridor - BRT	A bus priority scheme; also improves capacity on the overall network. Includes new bus lanes, bus shelters, active travel routes and improved links to the Trans-Pennine Trail	0.668	3.500	12.000	9.000	-	25.168
Royston Active Travel and Bus Priority Measure infrastructure scheme	 Provision of infrastructure mitigation required to deliver 2 major Mixed Use (employment / residential) sites allocated in the Local Plan. MU3 and MU5 – which have been approved in the Royston Masterplan. The scheme will provide mitigation at several local junctions; provide active travel routes and an alternative bus priority route into the town centre. The full requested CRSTS request is for £14.2m, the scheme has been reprofiled to defer £12.2m into the next settlement period (2027 onwards) 	-	0.400	0.800	0.800	-	2.000
A628 Bus and Active Travel priority corridor - Shafton to Barnsley Town Centre - Phase 1	Bus / AT priority scheme; also mitigation for Local Plan developments. Will also include Active Travel routes to tie into existing routes delivered through TCF / AT funding	-	0.960	1.976	5.000	-	7.936
River Dearne Long Route	The proposed 'River Dearne Long Route' scheme consists of a package of measures which seeks to improve walking and cycling connectivity between A61 Gyratory at Old Mill Lane and A633 Grange Lane via A628 Pontefract	0.056	0.418	-	-	-	0.474

SECTION 6

Proposal Name	Brief Description	2023/24 £M	2024/25 £M	2025/26 £M	2026/27 £M	2027/28 £M	TOTAL £M
	Road. The list of interventions includes infrastructure improvements to						
	2.45km of off-road active travel route and improving widths to achieve LTN						
	1/20 and the higher MCA standards, Provision of Toucans crossing at Grange						
	Lane and Pontefract Road, improvements to public realm, improvements to						
	lighting, incorporation of a dish channel to the existing steps within the park						
	to allow easy access for cyclists.						
	The 'M1 J38 Darton Active Travel Link' is a package of measures which seeks						
	to promote walking and cycling connectivity between 'The Yorkshire Sculpture						
	Park' located at J38 M1 and the proposed A61 Active Travel Link via Darton						
Darton Active Travel Route	Rail Station. By linking to the proposed A61 Active Travel Link an	0.138	1.200	0.589	-	-	1.927
	uninterrupted walking and cycling route will be established connecting J38						
	with Barnsley Town Centre. The proposal will also complement the						
	establishment of an Active Travel Hub at the Church Street car park (subject						
	to a separate OBC / funding bid).						
Wombwell to	Active Trevel Devite class the TDT	0 4 4 4	4 0 4 0				4 4 0 0
Worsborough Trans Penine	Active Travel Route along the TPT	0.141	1.048	-	-	-	1.189
Trail	Active Travel hub at the interchange in Barnsley. The new Hub will be located						
	close to the transport interchange on a site identified for low carbon town						
Bikeworks Active Travel	centre residential development and new green public realm and will provide	0.467	0.371				0.838
Hub	more safe / secure cycle storage than at present and have the capacity for	0.407	0.571	-	-	-	0.030
	more e-bike / bike loan						
Elsecar Active Travel Hub	Active Travel hub at Elsecar Heritage Centre	0.050	0.440	-	-	-	0.490
	The scheme will improve accessibility to the proposed Park and Ride scheme						
	at the Penistone station. The creation of a Park and Ride site at Penistone						
	station is a priority of South Yorkshire Passenger Transport Executive (SYPTE),						
Penistone Station	and follows other similar rail based park and ride facilities which have been						
Accessibility Improvements	built in recent years at Wombwell and Elsecar and which have proved very	-	0.990	2.895	2.115	-	6.000
- Phase 1	popular with commuters. This Park and Ride site will also complement the bid						
	Kirklees Council have recently submitted to increase the number of trains on						
-	the Penistone Line, which connects Huddersfield with Sheffield via Barnsley.						
J 	Services at Penistone are currently restricted to 2 trains per hour. In addition						

SECTION 6

Proposal Name	Brief Description	2023/24 £M	2024/25 £M	2025/26 £M	2026/27 £M	2027/28 £M	TOTAL £M
	the proposed scheme will also mitigate congestion from major housing						
Town End Roundabout - Phase 1 (development)	 allocations which are coming forward in Penistone. The proposed scheme will see the development of a "Dutch style" roundabout at the existing Town End roundabout within Barnsley town centre on the A628. The existing roundabout will be replaced and existing priority for motorists will be removed and replaced with pedestrian and cyclist priority at crossing points. 	-	0.420	1.290	1.290	-	3.000
A61 Active Travel - Barnsley – Royston via Smithies - Phase 1	An active travel scheme, already in the TCF programme which provides 7.5km of new on and off-road cycle routes. Includes new pedestrian / cycle crossings at key junctions. Also ties into the A61 Royston Bus Priority measures scheme being delivered by the SYPTE This element is to deck an existing disused rail bridge to provide better connectivity	0.110	1.890	-	-	-	2.000
Restoring Your Railway: North Barnsley to Wakefield via Royston (1)	The restoration proposal for the North Midland Line is to run passenger services from Barnsley to Wakefield Kirkgate via the semi-operational freight route from Wakefield to Lundwood. This could form the first phase of a more fundamental reinstatement between Lundwood and Barnsley and / or Lundwood and Swinton on disused tracks. Currently, the route is a single track, infrequently used freight line, which runs parallel to parts of the National Cycle Network. Restoring the railway on this route would include potentially double-tracking the freight route, ensuring it all adheres to modern passenger rail safety standards. The restoration of this route would create a new, connection between North Barnsley and Wakefield, potentially offering connections to Leeds and Huddersfield beyond. This reduced allocation would specifically be for the feasibility on the freight line.	0.010	0.090	-	-	-	0.100
Remaining Funding	Remaining funding available for Active Travel Schemes which is yet to be determined how it will be used specifically.	-	-	-	2.161	-	2.161
SUB TOTAL – SYMCA SUS	TAINABLE TRANSPORT SETTLEMENT (CRSTS) – RE-PROFILING	1.640	11.727	19.550	20.366	-	53.283
GRAND TOTAL – HIGHWA	YS CAPITAL INVESTMENT	1.640	20.127	19.550	20.366	-	61.683

APPENDIX 2 – SCHOOLS & DISABLED FACILITIES INVESTMENT FOR APPROVAL

Proposal Name	Brief Description	2024/25 £M
		-
School Maintenance	Monies ringfenced for maintenance the Council's schools' stock	0.678
High Needs Provision (SEN)	Monies ringfenced for providing additional school places	3.278
Disabled Facilities Grant	Monies earmarked for provision of disabled facilities grant to allow residents to adapt their own homes	3.672
GRAND TOTAL -	•	7.628

APPENDIX 3 – CURRENTLY APPROVED MAJOR CAPITAL PROJECTS

Project	Description	Approved Budget Remaining £M
Barnsley Homes Standard Schemes	Works undertaken to upkeep the council house stock	29.437
Goldthorpe Town Fund	Development of the Goldthorpe area	18.674
Schools Capital Schemes	All capital spend in relation to developing and upkeep of schools	7.893
Disabled Facilities Grant	Installation of disabled facilities in applicable housing, utilising national grant funding available	7.253
Transforming Cities Fund	Development of hubs around the borough, focusing on active travel and travel infrastructure	5.971
LUF – Youth Place & Space	Upgrade of the youth hub located at the YMCA	5.834
Glassworks Development Phase 2	Development works within Barnsley town centre	5.820
Sustainable Warmth	Investment to upgrade energy efficiency in homes across the borough	5.362
Youth Zone	Development of the Barnsley Youth Zone close to the town centre	4.243
LUF – NAVE	Purpose built centre for use by Barnsley Voice Choir	4.032

2024/25 SERVICE AND FINANCIAL PLANNING REDUNDANCY COMPENSATION AND PROCEDURES

1. <u>Purpose of Report</u>

- 1.1 To consider the maximum amount of compensation to be paid under the Discretionary Compensation Regulations 2006.
- 1.2 To consider the period of notice to be afforded to employees declared compulsorily redundant.

2. <u>Recommendations</u>

- 2.1 That for the purpose of the 2024/2025 budgetary procedures, payments in accordance with the Discretionary Compensation Regulations 2006 be up to a maximum of 30 weeks' actual pay based on the Statutory Redundancy Scheme.
- 2.2 That any employee (excluding Teachers) declared redundant be afforded the maximum of 12 weeks' notice of termination of employment.

3. Introduction/Background

- 3.1 The above regulations provide Local Authorities with the power to make discretionary one-off lump sum payments (enhanced redundancy payments) to employees who are made redundant.
- 3.2 With effect from 1 April 2007, the Council introduced a revised scheme of compensation using the Statutory Redundancy Scheme, but based on actual pay.

4. <u>Current Position</u>

- 4.1 Employees are entitled by their contract of employment to receive a period of notice if their employment is to be terminated by reason of redundancy.
- 4.2 This period of notice is the greater of either that specified within their contract of employment or that specified by statute.
- 4.3 In previous years, the Council has agreed the maximum of 12 weeks' notice, irrespective of an employee's length of service, would be served on any employee declared compulsorily redundant. In addition to this, redeployment opportunities will be available for affected employees during the statutory consultation and notice period.
- 4.4 The advantages of affording 12 weeks' notice to all employees are:
- (i) The maximum time will be available to pursue and achieve redeployment opportunities.

- (ii) Successful redeployment will negate the need to make a redundancy payment (maximum up to 30 weeks' actual pay).
- 4.5 The disadvantage is if no redeployment opportunities exist, then there is a cost over and above what the contractual/statutory notice entitlement would have provided for employees with less than 12 years' service.
- 4.6 We commenced our initial service transformation reviews with only four compulsory redundancies in 2023/24. For the 2024/25 financial year, there are currently no confirmed compulsory redundancies.

5. <u>Options</u>

- 5.1 To accept the report recommending payment up to a maximum of 30 weeks' actual pay to all employees who are redundant, and any employee declared compulsorily redundant to be offered the maximum of 12 weeks' notice of termination.
- 5.2 Not accept the report.

6. <u>Local Area Implications</u>

6.1 There are no direct Local Area implications.

7. Compatibility with European Convention on Human Rights

7.1 There are no implications.

8. <u>Ensuring Social Inclusion</u>

8.1 There are no implications.

9. <u>Reduction of Crime and Disorder</u>

9.1 There are no implications.

10. <u>Risk Assessment</u>

10.1 There are no implications.

11. Consultations

11.1 Service Director (Finance) and the Trade Unions have been consulted.

12. <u>Proposal</u>

- 12.1 It is recommended that Cabinet approve the recommendations of this report.
- 13. Glossary

13.1 None

14. List of Appendices

14.1 None

15. <u>Background Papers</u>

15.1 Discretionary Compensation Regulations 2006 – available for inspection from Human Resources.

Officer Contact: Michael Potter, Service Director Business Improvement, HR and Communications

Date: 19 December 2023

This page is intentionally left blank

Telling our story of investment, regeneration and funding

Our guiding principles

- Clear and open
- Key messages
- The how and why?
- Benefit to people and to Barnsley

Our focus is on

- Showing our journey and motivation
- A clear Barnsley position
- Celebrating excellence
- Managing expectations
- Engaging with employees in Enabling Barnsley, showing progress and achievements
- Support available for residents and employees
- Partnership working
- Reputation management
- No Place for Hate

Our culture Enabling Barnsley

Be bold, be innovative, be brave



Enabling Barnsley

This page is intentionally left blank